

2016-2017

SAN ANTONIO SAN ANTONIO

PRESEASON GUIDE

SPURS SPORTS





2016-17 SPURS PRESEASON GUIDE TABLE OF CONTENTS

MEDIA INFORMATION	2
SPURS TRAINING CAMP ROSTER	3
PLAYER BIOS	5
SPURS STAFF BIOS	29
2015-16 TEAM STATS	34
SPURS PRESEASON HISTORY	43



PRESEASON MEDIA INFORMATION

WELCOME: On behalf of the entire Spurs organization, we would like to thank you for your coverage of the 2016-17 San Antonio Spurs season. We look forward to working with you once again this year. If you should require any additional information or have any other needs please do not hesitate to contact any member of the Spurs media relations department.

PRACTICES: All team practices are closed to the media with the exception of the last 15 minutes which will be open to the media. Players and staff will be available during this timeframe. Please contact a member of the Spurs basketball communications department to confirm start of practice times and the site of practice. If you are calling after normal business hours, Tom James will leave practice times on his voicemail. You can also check the the Spurs PR Twitter account for updated practice times at @SpursPR.

MEDIA ENTRANCE, WILL CALL & PARKING: The media entrance is located in the Northwest corner (rear) of the AT&T Center. From the media parking lot proceed to the right towards the rear of the building and the entrance will be on your left. All approved credentials can be picked up at the media entrance beginning three hours prior to game time. There is a limited number of media parking spaces provided to the media on a first come, first serve basis. The media parking lot is located off of AT&T Center Parkway (Gate D Entrance). If you need to request parking please make arrangements with Jordan Howenstine by email via jhowenstine@attcenter.com.

MEDIA AVAILABILITY: All interview requests should be directed to Tom James. In accordance with NBA policy, both Spurs and visiting locker rooms will be open to members of the media for a 30-minute period prior to game time and 15 minutes following a conclusion of the game. Players and coaches are available for interviews at this time. Only working members of the media with valid credentials will be allowed into the locker rooms.

MEDIA WORKROOM: The media workroom is located on the event level in the Southeast corner of the AT&T Center, and is accessible only with a valid credential. The room opens three hours prior to game time. The media workroom is equipped with free wireless internet. Game notes, media guides, running sheets and other relevant information will be available in the media workroom prior to the game. In addition, play-by-play sheets, halftime and final box scores and postgame quotes will be placed in the media workroom following the game.

MEDIA DINING ROOM: Next door to the media workroom is the Spurs media dining room where dinner is provided prior to the game at no cost to working media. Meal service begins three hours prior to the scheduled start time of the game. Snacks will be available during halftime. A Spurs media credential or NBA season pass is needed to gain access to the media dining room.

AT&T CENTER MEDIA SEATING: The AT&T Center is set up to accommodate media members with seating in Sections 107, 110 and 125. Additional media seating is located along on the plaza level in Sections 101-103 and 126-128. Please check the seating charts located in the media workroom and in the media dining room in order to find your seat. If your name is not on the seating chart, you are welcome to watch the game on the televisions located in the media workroom.

BASKETBALL COMMUNICATIONS STAFF

TOM JAMES

Director of Basketball Comm. (210) 444-5730 – Office (210) 823-8921 – Cell tjames@attcenter.com

KYLE ZAWIEJA

Basketball Comm. Asst. (210) 444-5732 – Office (979) 324-5628 – Cell kzawieja@attcenter.com

KRIS DAVIS

Basketball Comm. Manager (210) 444-5731 – Office (210) 849-7069 – Cell kdavis@attcenter.com

JORDAN HOWENSTINE

Basketball Comm. Coordinator (210) 444-5733 – Office (517) 648-7752 – Cell jhowenstine@attcenter.com



SAN ANTONIO TRAINING CAMP ROSTER

SPURS ALPHABETICAL TRAINING CAMP ROSTER

NO	PLAYER	POS.	HT.	WT.	DOB	FROM Y	EARS
12	LaMarcus Aldridge	F	6-11	260	7/19/85	Texas/USA	10
1	Kyle Anderson	G/F	6-9	230	9/20/93	UCLA/USA	2
30	Joel Anthony	C	6-9	245	08/09/82	UNLV/Canada	9
7	Ryan Arcidiacono	G	6-3	188	03/26/94	Villanova/USA	R
42	Davis Bertans	F	6-10	210	11/12/92	Laboral Kutxa/Latvia	R
3	Dewayne Dedmon	С	7-0	245	08/12/89	USC/USA	3
11	Bryn Forbes	G	6-3	190	07/23/93	Michigan State/USA	R
29	Patricio Garino	G	6-6	210	05/17/93	George Washington/Argent	ina R
16	Pau Gasol	F/C	7-0	250	07/06/80	FC Barcelona/Spain	15
20	Manu Ginobili	G	6-6	205	7/28/77	Kinder Bologna/Argentin	a 14
14	Danny Green	G/F	6-6	215	6/22/87	North Carolina/USA	7
28	Livio Jean-Charles	F	6-9	230	11/08/93	ASVEL Basket/French Gui	ana R
27	Nicolas Laprovittola	G	6-4	180	01/31/90	Estudiantes/Argentina	R
10	David Lee	F/C	6-9	245	04/29/83	Florida/USA	11
2	Kawhi Leonard	F	6-7	230	6/29/91	San Diego State/USA	5
8	Patty Mills	G	6-0	185	8/11/88	St. Mary's (CA)/Australia	6
5	Dejounte Murray	G	6-5	170	09/19/96	Washington/USA	R
9	Tony Parker	G	6-2	185	5/17/82	Paris Racing/France	15
25	Ryan Richards	F/C	6-11	265	4/21/91	Shahrdary Gorgan/United Kingo	dom R
17	Jonathon Simmons	F	6-6	195	9/14/89	Houston/USA	1

SPURS COACHING STAFF

Head Coach: Gregg Popovich (Air Force Academy)

Assistant Coaches: Ettore Messina (Italy)

Ime Udoka (Portland State)

James Borrego (University of San Diego)

Chip Engelland (Duke)

Becky Hammon (Colorado State)

Will Hardy (Williams College)

Director of Medical Services: Phil Coles (University of Sydney) **Head Athletic Trainer:** Will Sevening (Wisconsin-La Crosse)

Assistant Trainer: Paul West (Linfield College)

Athletic Performance Coor.: Anthony Falsone (Stephen F. Austin)



HOW THE SPURS ROSTER WAS BUILT

THE NBA DRAFT

Manu Ginobili	Second round pick in 1999 NBA Draft, 57th overall selection
Tony Parker	First round pick in 2001 NBA Draft, 28th overall selection
Ryan Richards	Second round pick in 2010 NBA Draft, 49th overall selection
Livio Jean-Charles	First round pick in 2013 NBA Draft, 28th overall selection
Kyle Anderson	First round pick in 2014 NBA Draft, 30th overall selection
Dejounte Murray	First round pick in 2016 NBA Draft, 29th overall selection

FREE AGENTS

Danny Green	Signed on 3/6/11	Bryn Forbes	Signed on 7/14/16
Patty Mills	Signed on 3/27/12	Ryan Arcidiacono	Signed on 7/14/16
LaMarcus Aldridge	Signed on 7/9/15	Patricio Garino	Signed on 7/29/16
Jonathon Simmons	Signed on 7/22/15	David Lee	Signed on 8/2/16
Pau Gasol	Signed on 7/14/16	Nicolas Laprovittola	Signed on 9/26/16
Dewayne Dedmon	Signed on 7/14/16	Joel Anthony	Signed on 9/26/16

TRADES


Kawhi Leonard	Obtained draft rights to Kawhi Leonard, Davis Bertans and Erazem Lorbek
	from the Indiana Pacers for George Hill (6/23/12)
Davis Bertans	Obtained draft rights to Kawhi Leonard, Davis Bertans and Erazem Lorbek
	from the Indiana Pacers for George Hill (6/23/12)









THE SILVER AND BLACK



































LaMARCUS ALDRIDGE

Forward | 6-11 | 240 | 11th Season | Texas | 7/19/85

REGULAR SEASON HIGHS

 MINUTES
 54, vs. LA Clippers, 12/12/08

 POINTS
 44, vs. Denver, 1/23/14

 REBOUNDS
 25, vs. Houston, 12/12/13

 ASSISTS
 8, vs. Atlanta, 11/12/12

 STEALS
 5, at San Antonio, 12/19/14

 BLOCKS
 7, at Denver, 12/28/10

PLAYOFF HIGHS

47, vs. Dallas, 4/23/11 46, at Houston, 4/20/14 18, at Houston, 4/20/14 5, vs. Memphis, 4/25/15 4, vs. Dallas, 4/23/11 5 (2), vs. Phoenix, 4/29/10

2015-16: Started all 74 games he appeared in, averaging 18.0 points, a team-high 8.5 rebounds, 1.5 assists and 1.09 blocks in 30.6 minutes ... shot .513 (536-1,045) from the field and a career-best .858 (259-302) from the foul line ... ranked 17th in the NBA in field goal percentage ... scoring averaged increased each month of the season from 15.9 ppg in November to 22.6 ppg in March ... scored in double figures 64 times, including 31 games with 20-or-more and four games with at least 30 points ... posted a team-best 26 double-doubles ... led the team in rebounding 35 times, in scoring on 24 occasions and blocks 25 times ... named to his fifth straight All-Star Game, one of just eight active players to have been selected to five straight All-Star Games and one of five to have played in the past five All-Star games (2012-16) ... named the NBA's Western Conference Player of the Week for games played Feb. 1-7 ... grabbed the 6,000th rebound of his career vs. Memphis on 3/25 ... one of just three players (LeBron James, Dwyane Wade) to score 1,000 points or more in each of the last nine seasons ... posted a season-high 36 points (12-20 FG, 12-12 FT) to go along with 6 rebounds and a team-high 3 blocks in 34 minutes vs. New Orleans on 2/3 ... his 36 points were the most by a Spurs player since Tony Parker posted 37 points vs. Oklahoma City on 1/22/14 ... posted 32 points (12-16 FG, 8-9 FT), 12 rebounds and 3 blocks in 33 minutes vs. Memphis on 3/25 ... followed that up with a game-high 31 points (11-16 FG, 9-11 FT) and 13 rebounds with 3 assists and 2 blocks in 31 minutes at Memphis on 3/28 ... netted 31 points (12-18 FG, 7-7 FT) and a game-high 15 rebounds in 38 minutes vs. Toronto on 4/2 ... totalled a game-high 29 points (11-13 FG, 7-8 FT) to go along with 7 rebounds, 4 assists and 4 blocks in 29 minutes at Minnesota on 3/8 ... produced 26 points and a game-high 16 rebounds in 33 minutes at Houston on 2/27 ... netted a team-high 17 points and season-high 19 rebounds with 2 assists in 34 minutes vs. Philadelphia on 11/14 ... totalled a double-double with a team-high 26 points (11-18 FG) and 13 rebounds in 32 minutes vs. Los Angeles Clippers on 12/18 ... contributed a game-high 25 points (9-13 FG, 7-7 FT) to go along with 10 rebounds and a season-high tying 5 assists in 30 minutes vs. Houston on 1/27 ... totalled a game-high 26 points (11-25 FG, 4-4 FT) to go along with 13 rebounds in 37 minutes vs. Golden State on 3/19 ... registered 28 points (9-13 FG, 10-12 FT) and a season-high tying 5 blocks in 32 minutes vs. Orlando on 2/1 ... missed two games with a mild sprain-left ankle (11/21-23) ... missed one game with back spasms (1/22) ... missed one game with a migraine headache (3/5) ... sat out four games due to rest (1/6, 3/26, 4/8, 4/13).

Started all 10 playoff games, averaging 21.9 points, 8.3 rebounds, 1.40 blocks and 1.0 assists in 33.7 minutes ... shot .521 (88-169) from the field and .891 (41-46) from the foul line ... posted three double-doubles ... became the first Spurs player to score 20-or-more points in the first five games of a playoff series (WC Semifinals vs. OKC) since Tim Duncan scored 20-plus in all six games of the 2007 WC Semifinals vs. Phoenix ... scored 79 points through the opening two games, which ranks as the second most points in Games 1 & 2 of a playoff series in Spurs history behind only George Gervin who had 81 points in two opening games vs. Washington in the 1978 NBA Eastern Conference Semifinals ... shot .750 (33-44) from the floor, a perfect 2-of-2 from beyond the arc and 11-of-11 from the foul line in the first two games vs. Oklahoma City ... produced the most points by a Spurs player in a playoff game since Tony Parker (43 in the Western Conference First Round against Dallas on 4/25/09) when he scored a game-high 41 points (15-21 FG, 1-1 3FG, 10-10 FT) to go along with 8 rebounds, 3 assists and 2 blocks in 43 minutes vs. Oklahoma City in Game 2 on 5/2 ... recorded 38 points (18-23 FG, 1-1 3FG, 1-1 FT) in 29:32 vs. Oklahoma City in Game 1 on 4/30, which ranks as the most points in 30-or-fewer minutes played in a playoff game in the shot-clock era.

CAREER NOTES: Is in his 11th NBA season, his second with the Spurs ... spent his first nine seasons with the Portland Trail Blazers ... a four-time All-NBA performer, named to the Second Team in 2015 and the Third Team in 2011, 2014 and 2016 ... one of only four players in the league to be named to the All-NBA Team in each of the last three seasons, along with LeBron James, Stephen Curry and Chris Paul ... selected an NBA All-Star in each of the last five seasons ... named to the NBA All-Rookie First Team in 2007 ... one of just three players (LeBron James, Dwyane Wade) to score 1,000 points or more in each of the last nine seasons ... has been named Western Conference Player of the Month once and NBA Player of the Week on nine occasions ... in his NBA career has appeared in 722 games, averaging 19.2 points, 8.4 rebounds, 1.9 assists, 1.14 blocks in 34.9 minutes ... shooting .487 from the field and .802 from the foul line ... has seen action in 44 playoff games, averaging 22.1 points, 8.7 rebounds, 1.70 blocks and 1.5 assists in 38.9 minutes ... originally drafted by the Chicago Bulls with the 2nd overall pick in the 2006 NBA Draft, before being dealt to Portland on draft night ... played two seasons at the University of Texas at Austin (2004-06), where he was named to the All-Big 12 First Team and was Big 12 Defensive Player of the Year in 2006.

Year	TEAM	G	MINS	FGM-FGA	PCT	FTM-FTA	FT%	FG3-FG3A	PCT	OFF-DEF-TOT	R/G	AST	A/G	PF	DQ	STL	BLK	PTS	AVG
06-07	POR	63	1392	241-479	.503	83-115	.722	0-2	.000	144-168-312	5.0	24	0.4	186	3	22	73	565	9.0
07-08	POR	76	2649	561-1160	.484	227-298	.762	1-7	.143	220-358-578	7.6	122	1.6	240	7	55	94	1350	17.8
08-09	POR	81	3004	601-1243	.484	261-334	.781	7-28	.250	234-371-605	7.5	157	1.9	207	4	77	77	1470	18.1
09-10	POR	78	2922	579-1169	.495	230-304	.757	5-16	.313	192-435-627	8.0	160	2.1	231	2	67	48	1393	17.9
10-11	POR	81	3211	707-1415	.500	351-444	.791	4-23	.174	278-431-709	8.8	170	2.1	220	3	82	94	1769	21.8
11-12	POR	55	1994	483-943	.512	223-274	.814	2-11	.182	150-292-442	8.0	134	2.4	153	1	51	45	1191	21.7
12-13	POR	74	2790	638-1318	.484	282-348	.810	2-14	.143	175-495-670	9.1	192	2.6	187	1	62	91	1560	21.1
13-14	POR	69	2498	652-1423	.458	296-360	.822	3-15	.200	166-599-765	11.1	178	2.6	147	1	63	68	1603	23.2
14-15	POR	71	2512	659-1415	.466	306-362	.845	37-105	.352	177-549-726	10.2	124	1.7	125	0	48	68	1661	23.4
15-16	SA	74	2261	536-1045	.513	259-302	.858	0-16	.000	176-456-632	8.5	110	1.5	151	0	38	81	1331	18.0
TOTALS	3	722	25233	5657-11610	.487	2518-3141	.802	61-237	.257	1912-4154-6066	8.4	1371	1.9	1847	22	565	739	13893	19.2



G/F

KYLE ANDERSON

Guard/Forward | 6-9 | 230 | Third Season | UCLA | 9/20/93

REGULAR SEASON HIGHS

PLAYOFF HIGHS

 MINUTES
 34, vs. Portland 12/19/14

 POINTS
 15, at Portland, 12/15/14

 REBOUNDS
 9, vs. Portland, 12/19/14

 ASSISTS
 4, at Houston, 11/6/14

 STEALS
 3, vs. Portland, 12/19/14

 BLOCKS
 1 (7), vs. Memphis, 12/17/14

23, vs. Oklahoma City, 4/30/16 6, at Oklahoma City, 5/12/16 7 (2), vs. Oklahoma City, 4/30/16 3, at Memphis, 4/24/16 3, at Oklahoma City, 5/8/16 1 (3), vs. Oklahoma City, 4/30/16

2015-16: Appeared in 78 games including 11 starts, averaging 4.5 points, 3.1 rebounds and 1.6 assists in 16.0 minutes while shooting .468 (138-295) from the field, .324 (12-37) from three-point range and .747 (62-83) from the foul line ... scored in double figures 10 times ... led the team in steals 14 times and blocks 11 times ... tallied two-or-more steals in 15 games and grabbed five-or-more rebounds 18 times ... registered his first career double-double with a career-best 15 points and a career high 5 steals, plus 10 rebounds and 4 assists in 30 minutes at Dallas on 4/13 ... pulled down a career-best 11 rebounds to go along with 8 points and 3 assists in 20 minutes at Golden State on 4/7 ... recorded 14 points (7-14 FG) to go along with 3 rebounds, 3 assists and a team-high 2 steals in 29 minutes at LA Lakers on 2/19 ... tallied 14 points (7-8 FG), 8 rebounds, 3 assists and 2 steals in 29 minutes at Sacramento on 2/24 ... finished with a career-high 7 assists and 4 steals to go along with 13 points (4-6 FG, 1-2 3FG, 4-4 FT) and 3 rebounds in 36 minutes at Memphis on 3/28 ... started his first contest of the season vs. Philadelphia on 11/14, registering 10 points (4-9 FG, 2-2 3FG), 7 rebounds, 3 assists and 3 steals in 31 minutes ... tallied 10 points (5-6 FG), 5 rebounds and 3 assists in 20 minutes at Minnesota on 12/23 ... registered 13 points (6-9 FG), 3 rebounds and 2 assists in 19 minutes vs. Utah on 1/6 ... posted 9 points (3-5 FG, 1-1 3FG, 2-2 FT), 4 rebounds and 3 assists in 25 minutes at Phoenix on 1/21 ... netted 10 points, 3 rebounds and 3 assists in 18 minutes at Cleveland on 1/30 ... tallied 9 points (4-7 FG, 1-1 3FG), 4 rebounds and 5 assists in 22 minutes vs. Orlando on 2/1 ... posted 11 points, 3 rebounds and 3 assists in 23 minutes at Houston on 2/27 ... netted 8 points (4-5 FG), 6 rebounds, a team-high 3 steals and 2 assists in 21 minutes at Minnesota on 3/8 ... posted 7 points, 5 rebounds, 3 assists and 3 steals in 30 minutes at Oklahoma City on 3/26 ... registered three DNP-CDs ... missed the 2/9 at Miami game due to illness.

Saw action in all 10 playoff games ... averaged 2.3 points and 2.4 rebounds in 12.9 minutes ... pulled down a team and postseason career-high tying 7 rebounds in 23 minutes in Game 1 vs. Oklahoma City on 4/30 ... finished with a postseason career-best 6 points in 15 minutes in Game 6 at Oklahoma City on 5/12.

CAREER NOTES: Is in his third NBA season, all with the Silver and Black ... was selected by the Spurs with the 30th overall pick in the 2014 NBA Draft ... has appeared in 111 NBA games, averaging 3.8 points, 2.8 rebounds and 1.4 assists in 14.4 minutes ... has seen action in 10 playoff games, averaging 2.3 points and 2.4 rebounds in 12.9 minutes ... spent part of the 2014-15 season with the Austin Spurs, San Antonio's NBA D-League affiliate ... averaged 22.8 points, 8.8 rebounds and 4.7 assists for the Austin Spurs in the month of February en route to being named the NBA Development League Player of the Month ... in 26 total games with Austin, averaged 21.3 points, 8.7 rebounds, 4.8 assists, 1.96 steals and 1.46 blocks in 40.1 minutes while shooting .447 from the floor ... has played on the Spurs Summer League the past three summers ... named the MVP of the 2015 Las Vegas Summer League after averaging 21.0 points, 6.0 rebounds, 1.9 assists and 1.10 steals in 27.3 minutes over seven games, helping the Spurs win the 2015 Las Vegas Summer League Championship.

Year	TEAM	G	MINS	FGM-FGA	PCT	FTM-FTA	FT%	FG3-FG3A	PCT	OFF-DEF-TOT	R/G	AST	A/G	PF	DQ	STL	BLK	PTS	AVG
14-15	SA	33	358	31-89	.348	9-14	.643	3-11	.273	5-67-72	2.2	28	0.8	28	0	15	7	74	2.2
<u>15-16</u>	SA	78	1245	138-295	.468	62-83	.747	12-37	.324	25-219-244	3.1	123	1.6	97	0	60	29	350	4.5
TOTALS	3	111	1603	169-384	.440	71-97	.732	15-48	.313	30-286-316	2.8	151	1.4	125	0	75	36	424	3.8



F/C

JOEL ANTHONY

30

Center | 6-9 | 245 | 10th Season | UNLV | 8/9/82

REGULAR SEASON HIGHS

PLAYOFF HIGHS

 MINUTES
 43, vs. Atlanta, 1/18/11

 POINTS
 13, vs. Toronto, 3/28/10

 REBOUNDS
 16, vs. Atlanta, 1/18/11

 ASSISTS
 3, vs. Toronto, 1/22/11

 STEALS
 3 (5), at Orlando, 3/13/12

 BLOCKS
 8, at Cleveland, 4/13/16

39, vs. Philadelphia, 4/27/11 12, at Boston, 5/7/11 11, at Boston, 5/7/11 2, vs. Chicago, 5/22/11 2 (3), vs. Indiana, 5/15/12 5, vs. Chicago, 5/22/11

2015-16: Saw action in 19 games and averaged 0.9 points, 1.1 rebounds and 0.63 blocks in 5.0 minutes ... scored a season-high 7 points (3-3 FG, 1-2 FT) and recorded a career-high 8 blocks at Cleveland (4/13) ... grabbed a season-high 2 rebounds twice [at Cleveland (4/13) and at Boston (1/6)] ... played in a season-high 25 minutes at Cleveland (4/13) ... missed two games while awaiting a pending trade ... DNP-CD 61 times.

CAREER NOTES: Nine-year NBA veteran who has previously played with Miami, Boston and Detroit ... has appeared in 471 total games (110 starts), with career averages of 2.2 points, 2.8 rebounds and 1.11 blocks in 14.7 minutes ... has appeared in 63 career postseason games (16 starts) and was a member of the Miami Heat's back-to-back championship teams in 2011-12 and 2012-13 ... holds career playoffs averages of 2.2 points, 3.2 rebounds, 1.1 blocks and 18.1 minutes, all with the Heat ... enjoyed his best postseason campaign in 2011-12 when he averaged a career-high 3.2 points and 3.2 rebounds in 19.4 minutes per game in helping Miami to the franchise's second NBA title ... undrafted out of UNLV ... originally selected to join the Canadian Senior National Team in the summer of 2006 and has been a member of the team since 2008.

Year	TEAM	G	MINS	FGM-FGA	PCT	FTM-FTA	FT%	FG3-FG3A	PCT	OFF-DEF-TOT	R/G	AST	A/G	PF	DQ	STL	BLK	PTS	AVG	
07-08	MIA	24	498	28-60	.567	29-49	.592	0-0	-	38-55-93	3.9	3	0.1	55	0	9	31	85	3.5	
08-09	MIA	65	1048	57-118	.483	30-46	.652	0-0	-	89-108-197	3.0	27	0.4	139	0	20	93	144	2.2	
09-10	MIA	80	1322	76-159	.478	66-92	.717	0-0	-	123-126-249	3.1	12	0.2	158	0	20	109	218	2.7	
10-11	MIA	75	1463	53-99	.535	47-73	.644	0-0	-	104-162-266	3.5	24	0.3	194	0	10	93	153	2.0	
11–12	MIA	64	1349	85-152	.559	49-71	.690	0-0	-	100-150-250	3.9	9	0.1	126	0	36	84	219	3.4	
12-13	MIA	62	566	35-68	.515	17-28	.607	0-0	-	45-70-115	1.9	13	0.2	49	0	13	42	87	1.4	
13-14	MIA/BOS	33	186	12-32	.375	4-8	.500	0-0	-	15-23-38	1.2	2	0.1	17	0	3	12	28	8.0	
14-15	DET	49	406	36-62	.581	15-22	.682	0-0	-	32-61-93	1.9	5	0.1	55	0	12	49	87	1.8	
<u>15-16</u>	DET	19	96	6-10	.600	6-8	.750	0-0	-	8-13-21	1.1	1	0.1	15	0	2	12	18	0.9	
TOTAL	S	471	6934	388-760	.511	263-397	.662	0-0		554-768-1322		96		808	0	125	525	1.039	2.2	



G

RYAN ARCIDIACONO

7

Guard | 6-3 | 188 | Rookie | Villanova | 3/26/94

2015-16: Named the Most Outstanding Player of the 2016 NCAA Final Four after leading Villanova to its second-ever national championship, a final 35-5 record and the end-of-season No. 1 national ranking ... recognized as a member of the All-BIG EAST Second Team, First Team All-Philadelphia Big Five and First Team All-Senior CLASS ... appeared in 40 games and averaged 12.5 points, 4.2 assists and 2.9 rebounds in 32.0 minutes.

Played with the Spurs in the 2016 NBA Summer League in Utah and Las Vegas ... averaged 2.1 points, 2.5 rebounds, 2.3 assists and 1.12 steals in 19.5 minutes over 8 total appearances.

COLLEGE NOTES: Led Villanova to their second-ever national championship during his last of four years playing for the Wildcats ... appeared in 144 career games with 143 starts ... registered career averages of 11.1 points, 3.7 assists and 2.3 rebounds in 31.9 minutes ... first player in Wildcats program history to record 1,500+ points (1,604) and 500+ assists (535) ... exited the school ranked fourth all-time in assists (535) ... helped the Wildcats to a 117-27 (.813) record during his collegiate career ... co-recipient of the 2015 BIG EAST Player of the Year award with Providence's Kris Dunn ... named 2015 First Team All-BIG EAST and Philadelphia Big Five ... as a sophomore in 2013-14, named Honorable Mention All-BIG EAST and Second Team All-Philadelphia Big Five ... led the squad in minutes per game (31.1 mpg) and total assists (118) ... in 2012-13 as a freshman, led Villanova in minutes played (33.9 mpg) and assists (3.5 apg) while also being named a team captain ... tabbed as a unanimous choice to the BIG EAST All-Rookie team and selected four times as BIG EAST Rookie of the Week.



DAVIS BERTANS

42

Forward | 6-10 | 210 | Rookie | Laboral Kutxa/Latvia | 11/12/92

2015-16: Spent last season with Laboral Kutxa in the First Division of the Spanish League ... participated in 22 games last season, averaging 8.5 points, 3.1 rebounds and 1.0 assists in 24.2 minutes ... also made 15 Euroleague appearances, averaging 7.9 points and 1.9 rebounds in 20.2 minutes.

Made one appearance with the Spurs in the 2016 Las Vegas Summer League, posting 15 points (3-7 3FG) and 3 rebounds in 24 minutes vs. Sacramento on 7/15.

CAREER NOTES: Obtained by the Spurs from Indiana along with Kawhi Leonard and Erazem Lorbek in exchange for George Hill in a draft night trade on 6/23/11 ... was originally selected by Indiana in the second round of the 2011 NBA Draft with the 42nd overall pick ... has spent the past two seasons with Laboral Kutxa ... during the 2014-15 season competed in 25 Spanish League games, averaging 11.4 points and 2.8 rebounds in 21.6 minutes ... produced averages of 11.0 points and 2.9 rebounds in 22 Euroleague games ... suffered an injury in March and missed the remainder of the season ... spent the previous three seasons (2011-14) with BC Partizan in the Serbian League ... during the 2013-14 season, averaged 13.4 points, 2.4 rebounds and 1.4 assists in 17 games ...prior to joining BC Partizan spent two seasons with Union Olimpia in Slovenia and four years playing on a variety of levels in Latvia ... joined the Latvian National Team in 2011 ... saw action in five games at the 2011 European Championships, averaging 5.6 points and 2.0 rebounds ... represented Latvia at the 2011 U-19 World Championships, averaging 15.3 points, 6.4 rebounds and 1.6 assists in eight games.



DEWAYNE DEDMON

3

Center | 7-0 | 245 | Fourth Season | USC | 8/12/89

REGULAR SEASON HIGHS

PLAYOFF HIGHS

MINUTES:	30 (3), at Philadelphia, 11/7/15	N/A
POINTS:	18, vs. Chicago, 3/26/16	N/A
REBOUNDS:	16, vs. Boston, 3/8/15	N/A
ASSISTS:	2 (2), vs. Chicago, 3/26/16	N/A
STEALS:	3, vs. Milwaukee, 4/11/16	N/A
BLOCKS:	6, vs. New York, 2/11/15	N/A

2015-16: Appeared in 58 games (20 starts) with Orlando, averaging 4.4 points and 3.9 rebounds in 12.2 minutes ... shot .559 (99-177) from the floor and .750 (57-76) from the foul line ... as a starter, averaged 7.2 points 5.9 rebounds in 18.2 minutes ... led the team in scoring once and in rebounding four times ... scored in double figures eight times ... posted one double-double, finishing with a career-high 18 points (9-14 FG) and a season-best 13 rebounds in 22 minutes vs. Chicago on 3/26 ... became the first player in Magic history to lead the team in both points and rebounds while playing fewer than 24 minutes ... posted 12 points, 9 rebounds and 3 blocks in 30 minutes at Philadelphia on 11/7 ... finished with 12 points and 6 boards in 16 minutes at Dallas on 3/1 ... posted 15 points (6-7 FG, 3-3 FT), 4 rebounds and a season-high tying 3 blocks in 20 minutes vs. Brooklyn on 3/29 ... recorded 2-or-more blocked shots 11 times, including a season-high 3 blocks five times ... registered a career-high 3 steals vs. Milwaukee on 4/11 ... missed two games due to injury/illness - missed one game (2/3) due to a sprained left foot and one game (2/19) due to an illness ... registered a DNP-CD 22 times ... assigned to the Erie BayHawks NBA Development League on 3/5 ... tallied 17 points, 22 rebounds and 3 blocks in 34 minutes in one game with the BayHawks before being recalled on 3/6.

CAREER NOTES: In his fourth season, his first with the Spurs ... spent the past two seasons with the Orlando Magic ... has also seen action with the Philadelphia 76ers and Golden State Warriors ... went undrafted out of USC ... began his professional career with the Santa Cruz Warriors of the NBA Development League ... has seen action in 148 NBA regular season games, averaging 3.8 points, 4.4 rebounds in 13.1 minutes ... has a career shooting percentage of .540 (228-422) ... has appeared in 16 career D-League games, averaging 15.3 points, 14.1 rebounds, 2.38 blocks and 1.48 steals in 33.7 minutes.

<u>Year</u>	TEAM	G	MINS	FGM-FGA	PCT	FTM-FTA	FT%	FG3-FG3A	PCT	OFF-DEF-TOT	R/G	AST	A/G	PF	DQ	STL	BLK	PTS	AVG
13-14 (GSW/PHI/OR	L 31	390	38-83	.458	21-32	.656	0-0		38-89-127	4.1	5	0.2	66	2	7	22	97	3.1
14-15	ORL	59	845	91-162	.562	34-64	.531	0-1	.000	118-177-295	5.0	9	0.2	141	2	16	50	216	3.7
<u>15-16</u>	ORL	58	705	99-177	.559	57-76	.750	0-0		67-161-228	3.9	13	0.2	109	2	22	46	255	4.4
TOTAL	S	148	1940	228-422	.540	112-172	.651	0-1	.000	223-427-650	4.4	27	0.2	316	6	45	118	568	3.8



Guard | 6-3 | 190 | Rookie | Michigan State | 7/23/93

2015-16: Named to the All-Big Ten Second Team, averaging 14.4 points, 2.1 rebounds and 1.5 assists in 28.0 minutes while shooting .481 (112-233) from beyond the arc in 35 appearances ... led all NCAA Division I players in three-point percentage (min. 80 3FG) ... ranked 8th in three-point field goals made with 112 treys ... scored double figures in 25 contests, including eight with 20-or-more points ... set a new all-time Big Ten Conference record for most three-pointers in a game when he hit 11 threes to score a career-high 33 points (11-16 3FG) in 27 minutes at Rutgers on 3/2.

Played with the Spurs in the 2016 NBA Summer League in Utah and Las Vegas ... averaged 11.6 points and 3.4 rebounds in 25.3 minutes while shooting .400 (16-40) from beyond the arc in 8 total games.

CAREER NOTES: Played two seasons at Michigan State (2014-16), averaging 11.3 points, 1.7 rebounds and 1.2 assists in 27.1 minutes while shooting .458 (182-397) from long range in 74 career games (58 starts) ... helped the Spartans reach the 2015 NCAA Final Four and win the 2016 Big Ten Tournament ... played two seasons at Cleveland State (2012-14), where he averaged 14.2 points, 3.3 rebounds and 2.9 assists in 31.4 minutes over 64 total games with the Vikings ... selected to the All-Horizon Second Team in 2013-14 and named the 2012-13 Horizon League Newcomer of the Year ... originally from Lansing, Mich. (Sexton High School).

PATRICIO GARINO

29

Guard | 6-6 | 210 | Rookie | George Washington/Argentina | 5/17/93

2015-16: Played his senior season with the George Washington Colonials, being selected to the All-Atlantic 10 Second Team and A10 All-Defensive Team ... appeared in 38 games with the Colonials, registering 14.1 points, 4.2 rebound, 1.5 assists and 1.37 steals in 32.0 minutes while shooting .510 (203-398) from the field and .430 (58-135) from three-point range ... finished 4th overall in the Atlanta 10 Conference in field goal percentage ... finished the season with the team's second-highest point total (537), while leading the Colonials with 52 overall steals ... recorded 14 points, 3 rebounds, an assist and a block in the National Invitation Tournament championship game to help GW win the 2016 NIT Championship ... named to the 2016 NIT All-Tournament Team ... tallied his season-high of 27 points against Virginia Commonwealth University on 2/6, shooting .688 (11-16) from the floor and .571 (7-9) from three-point range ... shot a perfect 10-for-10 from the field against La Salle University, registering 19 points, 8 rebounds, 2 assists, 4 steals and 1 block.

CAREER NOTES: Played on the Orlando Magic's 2016 NBA Summer League team, where he averaged 12.0 points, 3.3 rebounds, 3.3 assists and 2.00 steals in 30.7 minutes over three games ... spent the last four years at George Washington University (2012-16) ... appeared in 129 contests with the Colonials, averaging 12.0 points, 4.3 rebounds, 1.7 assists and 1.71 steals in 30.1 minutes ... ranks third in school history on George Washington's career steals list (219) and is 11th all-time in scoring (1,536 points) ... a native of Mar del Plata, Argentina, Garino is a member of the Argentinian National Team and competed in the 2016 Rio Olympics, as well as the 2015 FIBA Americas Championship where he helped the team win the silver medal.



Forward/Center | 7-0 | 250 | 16th Season | Spain | 7/6/80

REGULAR SEASON HIGHS

 MINUTES:
 56, vs. Detroit, 12/19/05

 POINTS:
 46, vs. Milwaukee, 1/10/15

 REBOUNDS:
 22 (2), at New Orleans, 3/29/10

ASSISTS: 14, vs. Portland, 2/27/16 **STEALS:** 4 (2), at Houston, 3/11/09 **BLOCKS:** 9, vs. Denver, 1/1/15

PLAYOFF HIGHS

49, at Orlando, 6/11/09 36, vs. Denver, 4/20/08 19, vs. San Antonio, 5/29/08 10, vs. San Antonio, 4/26/13 3 (2), at Denver, 5/29/09

6, vs. Boston, 6/6/10

2015-16: Appeared in 72 games, averaging 16.5 points, 11.0 rebounds, 4.1 assists and 2.03 assists in 31.8 minutes while shooting .469 (467-995) from the field and .792 (229-289) from the foul line ... the only player in the NBA to average at least 15.0 points, 10.0 rebounds and 4.0 assists ... ranked sixth in the NBA in rebounding and fifth in the league on blocks ... was one of nine players in the NBA to average a double-double on the season ... led the team in scoring 17 times, rebound on 50 occasions and assist 19 times ... posted 46 double-doubles ... scored in double figures 66 times, including 20 games with 20-or-more and two games with 30-plus ... pulled down 10-or-more rebounds in 48 games ... played his 1,000th career regular season NBA game on 12/5 vs. Charlotte, becoming the fifth European-born player and 116th total player to reach that milestone ... became the 38th player in NBA history to grab 10,000 career rebounds on 4/2 vs. Detroit, and 36th to have both 10,000 career points and rebounds ... played his 35,000th career NBA minute at Detroit on 10/30, making him one of 64 players (one of nine active) in league history to log at least that much playing time ...recorded his 500th career regular-season doubledouble with 12 points and 10 rebounds in 32 minutes at Houston on 3/31 ... logged his eighth career regular season triple-double finishing with 22 points, 16 rebounds and a career-best 14 assists in 37 minutes vs. Portland on 2/27 ... 10 days later he posted another triple-double registering 12 points, 17 rebounds, 13 assists and 5 blocks in 35 minutes vs. Milwaukee on 3/7 ... with that stat line he became one of only three players in the last 30 years to finish with at least 10 points, 15 rebounds, 10 assists and five blocks in a regular-season game, joining DeMarcus Cousins (4/1/15) and Hakeem Olajuwon (3/29/90) ... in addition, he became just the fourth player 35-years-or-older to log multiple triple-doubles in a single season, along with Jason Kidd, Paul Pierce and Kobe Bryant ... recorded 1-plus blocks in 18 consecutive games from 12/14 to 1/20, which tied a Bulls streak from 12/2/05 to 1/10/06 and is the longest since posting 19 such games from 12/29/03 to 2/6/04 ... posted a season-high 31 points (13-18 FG, 1-3 3FG, 4-5 FT) to go along with 12 rebounds, 3 assists and 3 blocks in 36 minutes at Detroit on 1/18 ... tallied 30 points, 15 rebounds, 5 assists and 5 blocks in a season-high 48 minutes vs. Detroit on 12/18 (4OT) ... missed eight games due to rest or injury: left hand sprain (2/5), right knee swelling (3/14-19) and rest (12/19, 1/14, 3/24).

CAREER NOTES: A two-time NBA Champion (2009, 2010) ... was named to the All-NBA Second Team in 2011 and 2015 and the All-NBA Third Team in 2009 and 2010 ... the 2002 NBA Rookie of the Year, just one of two non-Americans to win the award ... a member of the 2001-02 NBA All-Rookie First Team ... a six-time NBA All-Star (2006, 2009, 2010, 2011, 2015 and 2016) ... one of six players in NBA history to reach 19,000 points, 10,000 rebounds, 3,000 assists and 1,500 blocks in his career, along with Kareem Abdul-Jabbar, Hakeem Olajuwon, Shaquille O'Neal, Kevin Garnett and Tim Duncan ... received the 2011-12 J. Walter Kennedy Citizenship Award and was a recipient of the inaugural season-long Kia Community Assist Award, in recognition of outstanding efforts in the community and ongoing philanthropic and charitable work ... selected Western Conference Player of the Month in February 2009 ... named the NBA Player of the Week seven times ... over the span of 15 NBA seasons has played in 1,055 regular season games, averaging 18.2 points, 9.5 rebounds, 3.3 assists and 1.68 blocks in 35.3 minutes ... has posted nine career regular season triple-doubles and 504 double-doubles ... among active players he ranks fourth in rebounds (10,048) and blocks (1,777) ... has appeared in 115 playoff games, averaging 16.9 points, 9.6 rebounds, 3.4 assists and 1.89 blocks in 38.0 minutes ... among active NBA players in playoff action, he ranks third in blocks (217) and sixth in rebounds (1,108) ... among foreign-born players ranks fourth all-time in points (19,209) and rebounds (10,048) ... was named the 2008, 2009 and 2010 European Player of the Year by La Gazzetta dello Sport ... a two-time winner of the FIBA Europe Player of the Year award in 2008 and 2009 ... has been a member of the Spanish National Team since 2001 ... was selected MVP of the 2006 FIBA World Championships, as he led Spain to the gold medal ... guided Spain to silver medals in the 2008 Beijing and 2012 London Olympic games and a bronze medal at the 2016 Rio Olympics ... led Spain to its first-ever European gold medal at the 2009 Eurobasket Championships (MVP of tournament) and helped them repeat as champions again in 2011 and in 2015 (MVP of tournament) ... prior to his NBA career played three seasons with FC Barcelona (1998-2001) in the Spanish ACB League ... led Barcelona to the Spanish League championship in 1999 and 2001 and was named the Spanish League Finals MVP in 2001.

Year	TEAM	G	MINS	FGM-FGA	PCT	FTM-FTA	FT%	FG3-FG3A	PCT	OFF-DEF-TOT	R/G	AST	A/G	PF	DQ	STL	BLK	PTS	AVG
01-02	MEM	82	3007	551-1064	.518	338-477	.709	1-5	.200	238-492-730	8.9	223	2.7	195	2	41	169	1441	17.6
02-03	MEM	82	2948	569- 1116	.510	416-565	.736	1-10	.100	192-528-720	8.8	229	2.8	220	3	34	148	1555	19.0
03-04	MEM	78	2458	506-1049	.482	365-511	.714	4-15	.267	206-394-600	7.7	198	2.5	185	1	44	132	1381	17.7
04-05	MEM	56	1790	357-695	.514	282-367	.768	1-6	.167	130-280-410	7.3	135	2.4	146	1	37	93	997	17.8
05-06	MEM	80	3135	600-1194	.503	425-617	.689	3-12	.250	191-522-713	8.9	371	4.6	184	1	46	153	1628	20.4
06-07	MEM	59	2133	462-858	.538	299-400	.748	3-11	.273	149-432-581	9.8	201	3.4	137	0	29	126	1226	20.8
07-08	MEM/LAL	66	2351	475-890	.534	292-362	.807	4-16	.250	155-398-553	8.4	211	3.2	139	0	30	98	1246	18.9
08-09	LAL	81	2999	592-1045	.567	343-439	.781	1-2	.500	262-518-780	9.6	284	3.5	172	0	52	81	1528	18.9
09-10	LAL	65	2403	452-844	.536	286-362	.790	0-5	.000	243-491-734	11.3	218	3.4	152	0	37	113	1190	18.3
10-11	LAL	82	3037	593-1120	.529	354-430	.823	1-3	.333	268-568-836	10.2	273	3.3	203	2	48	130	1541	18.8
11-12	LAL	65	2430	459-917	.501	204-261	.782	7-27	.259	183-495-678	10.4	237	3.6	127	0	37	88	1129	17.4
12-13	LAL	49	1655	270-579	.466	125-178	.702	8-28	.286	111-310-421	8.6	200	4.1	93	0	24	61	673	13.7
13-14	LAL	60	1884	425-885	.480	187-254	.736	4-14	.286	124-456-580	9.7	201	3.4	124	0	27	92	1041	17.4
14-15	CHI	78	2681	570-1153	.494	294-366	.803	12-26	.462	220-699-919	11.8	210	2.7	147	0	25	147	1446	18.5
<u>15-16</u>	CHI	72	2291	467-995	.469	229-289	.792	24-69	.348	155-638-793	11.0	294	4.1	148	1	42	146	1187	16.5
TOTAL	S	1055	37202	7348-14404	.510	4439-5878	.755	74-249	.297	2827- 7221-10048	3 9.5	3485	3.3	2372	11	553	1777	19209	18.2



MINUTES:

REBOUNDS:

POINTS:

ASSISTS:

STEALS:

15th Season | **Argentina** | 7/28/77 Guard 205 I

REGULAR SEASON HIGHS

50, at L.A. Clippers, 4/9/05 48, at Phoenix, 1/21/05 15, at Toronto, 2/11/08 15, vs. Sacramento, 3/1/13

8, vs. L.A. Lakers, 1/23/08 **BLOCKS:** 4 (2), vs. Utah, 1/18/15

PLAYOFF HIGHS

45, vs. Phoenix, 4/19/08 39, vs. Seattle, 5/17/05 11, vs. Phoenix, 5/18/07 11 (4), vs. Miami, 6/5/14

6, vs. Dallas, 5/4/14

2 (8), vs. LA Clippers, 4/24/15

2015-16: Appeared in 58 games, averaging 9.6 points, 3.1 assists, 2.5 rebounds and 1.14 steals in 19.6 minutes ... shot .453 (197-435) from the field, .391 (70-179) from three-point range and .813 (91-112) from the foul line ... scored in double figures 26 times, including three games with 20-or-more ... led the team in scoring three times, in assists on eight occasions and in steals 15 times ... handed out five-or-more assists in 10 games ... had 2-plus steals 16 times ... became the second player in NBA history to play 900 games with the team that drafted him outside of first round since 1966 (Calvin Murphy), when he participated in his 900th NBA contest vs. Cleveland on 1/14 ... set the record with teammates Tony Parker and Tim Duncan for all-time most regular season wins by a trio in NBA history (541) at Boston on 11/1 ... totaled a season-high 22 points (8-11 FG, 1-3 3FG, 5-5 FT) in 15 minutes vs. Sacramento on 3/5 after missing 12 games (surgical recovery) ... recorded 20 points (9-10 FG, 2-2 3FG) to go along with a season-best 5 steals, 4 rebounds, 4 assists and 2 blocks at Los Angeles Lakers on 1/22 ... finished with a game-high 20 points (7-10 FG, 5-6 3FG, 1-1 FT), 3 steals and 2 assists in 24 minutes vs. New Orleans on 3/30 ... tallied 13 points, 8 rebounds, 3 steals and 3 assists in 24 minutes at Boston on 11/1 ... totaled 15 points, 7 rebounds and 4 assists in 26 minutes vs. Boston on 12/5 ... registered 11 points, a season-high 8 assists and 3 rebounds in 18 minutes vs. Washington on 12/16 ... tallied 17 points (7-14 FG) with 4 rebounds and 3 assists in 23 minutes vs. Portland on 11/16 ... posted 17 points (5-7 FG, 3-3 3FG, 4-5 FT) and 3 rebounds in 19 minutes at Atlanta on 12/12 ... dished out a team-high 7 assists to go along with 11 points and 2 steals in 18 minutes at Oklahoma City on 10/28 ... recorded 17 points to go along with 4 rebounds, 3 assists and 2 steals in 25 minutes at Toronto on 12/9 ... contributed 16 points, 5 rebounds and 3 assists in 22 minutes vs. New York on 1/8 ... missed one game with an adductor strain (11/14) ... missed two games with bilateral hip tightness (11/18-11/20) ... missed 12 games due to surgical recovery (2-5-3/3) ... sat out nine games due to rest.

Saw action in all 10 playoff games, averaging 6.7 points, 2.7 rebounds and 2.5 assists in 19.2 minutes ... shot .426 (20-47) from the field, .429 (9-21) and .783 (18-23) from the foul line ... scored in double figures twice ... played in his 194th playoff game moving into ninth place on the NBA's all-time postseason games played list passing Danny Ainge and Karl Malone in Game 3 at Oklahoma City on 5/6 ... his 194th postseason contest also saw him pass Ainge to become the all-time leader in playoff games played by 2nd round draft picks ... registered 11 points (5-8 FG, 1-2 3FG), 3 rebounds and 2 steals in 22 minutes in Game 2 vs. Oklahoma City on 5/2 ... contributed 11 points (3-5 FG, 3-4 3FG, 2-2 FT), 5 assists and 3 rebounds in 27 minutes in Game 3 at Memphis on 4/22.

CAREER NOTES: Is in his 15th season in the NBA, all with the Spurs ... he and Bill Bradley are the only two players to win an Olympic gold medal, an NBA Championship and a Euroleague Championship ... the NBA's Sixth Man of the Year in 2008 ... named to the All-NBA Third Team in 2008 and 2011 (first South American – and first sixth man – to earn All-NBA honors) ... a two-time NBA All-Star (2005 and 2011) ... named to the NBA All-Rookie Second Team in 2003 ... has appeared in 923 regular season games, averaging 14.0 points, 4.0 assists, 3.7 rebounds and 1.37 steals in 26.3 minutes per contest ... has seen action in 197 playoff games, averaging 14.7 points, 4.2 rebounds, 3.9 assists and 1.37 steals in 28.9 minutes ... the Spurs all-time leader in 3PT-FG made (1,342) and attempted (3,636) ... among Spurs all-time leaders ranks second in steals (1,267), fourth in games played (923), FT made (3,184) and rebounds (3,398), fifth in points (12,950) and assists (3,655) ... in Spurs playoff history ranks first in steals (269), 3PT-FG made (309) and attempted (847), second in assists (772) and FT made (774), third in games played (197), points (2,903) and rebounds (820) ... among all-time leaders in career playoff action ranks third in 3PT-FG made (309) and 10th in games played (197) ... among active NBA players in postseason actions ranks third in steals (269), sixth in assists (747), seventh in free throws made (792), eighth in minutes played (5,686) and points (2,903), ninth in field goals made (901) ... selected by San Antonio in the second round of the 1999 NBA Draft with 57th overall pick ... signed with the Spurs on 7/18/02 ... has re-signed with San Antonio five times (7/15/04, 4/9/10, 7/11/13, 7/20/15 and most recently on 7/14/16) ... received the 2010 Konex Award of Light, which is the highest honor given by the Konex Foundation, based on his professional basketball accomplishments over the past decade ... in 2004 was named Argentina's Athlete of the Decade by TyC Sports (Argentina's version of ESPN) ... a three-time winner of Clarin's Premio Consagracion de Oro award (2002, 2004 and 2005) ... the annual award recognizes Argentina's athlete of the year ... named Fox Sports Español's Latin American Basketball





MANU GINOBILI

Player of the Year three times (2003, 2004 and 2005) ... made his pro debut in Argentina with Andino in 1995–96 ... played for Argentina's Estudiantes Bahia Blanca in 1996-97 and 1997-98 ... then moved to Italy ... spent two seasons – 1998–99 and 1999–2000 – with Basket Viola Reggio Calabria before joining Virtus Bologna for the 2000–01 season ... the 2001 Euroleague Finals MVP ... named the Italian League MVP in both 2000–01 and 2001–02 ... has been a member of the Argentinean National Team since 1998 ... named to the All-Tournament Team at the 2002 World Championship leading Argentina to a silver medal ... led Argentina to a second place finish in the 2003 FIBA Americas Men's Olympic Qualifying Tournament ... named the MVP of the 2004 Olympics after leading Argentina to the gold medal, averaging 19.3 points, 4.0 rebounds, 3.3 assists and 1.38 steals in 29.9 minutes in eight games ... named to the All-Tournament Team for the 2006 World Championship ... averaged 15.1 points, 2.6 rebounds, 2.3 assists and 1.67 steals in nine games as Argentina finished in fourth place ... in the 2008 Olympics averaged 17.7 points and 3.9 assists in seven games as Argentina captured the bronze medal ... guided Argentina to the 2011 FIBA Americas Championship and a spot in the 2012 Olympics ... averaged 15.8 points, 4.0 assists, 3.0 rebounds and 1.50 steals in 28.2 minutes ... was named to the All-Tournament Team ... led Argentina to a fourth place finish at the 2012 Olympics in London, averaging 19.4 points, 5.4 rebounds, 4.1 assists and 1.6 steals in eight games ... represented Argentina at the 2106 Rio Olympics, averaging 15.0 points, 3.5 assists and 3.0 rebounds in 26.1 minutes in six games.

Year	TEAM	G	MINS	FGM-FGA	PCT	FTM-FTA	FT%	FG3-FG3A	PCT	OFF-DEF-TOT	R/G	AST	A/G	PF	DQ	STL	BLK	PTS	AVG
02-03	SA	69	1431	174-397	.438	126-171	.737	51-148	.345	47-114-161	2.3	138	2.0	170	3	96	17	525	7.6
03-04	SA	77	2260	330-789	.418	239-298	.802	88-245	.359	86-258-344	4.5	291	3.8	181	0	136	16	987	12.8
04-05	SA	74	2193	367-780	.471	355-442	.803	97-258	.376	75-254-329	4.4	288	3.9	190	1	119	27	1186	16.0
05-06	SA	65	1813	309-669	.462	280-360	.778	83-217	.382	42-188-230	3.5	235	3.6	156	0	101	26	981	15.1
06-07	SA	75	2060	396-854	.464	320-372	.860	128-323	.396	59-268-327	4.4	263	3.5	155	0	109	27	1240	16.5
07-08	SA	74	2292	453-984	.460	380-442	.860	156-389	.401	63-291-354	4.8	332	4.5	173	0	109	33	1442	19.5
08-09	SA	44	1181	223-491	.454	168-190	.884	69-209	.330	24-174-198	4.5	157	3.6	90	0	64	16	683	15.5
09-10	SA	75	2150	398-903	.441	309-355	.870	132-350	.377	68-216-284	3.8	370	4.9	154	0	103	24	1237	16.5
10-11	SA	80	2426	441-1018	.433	357-410	.871	154-441	.349	42-253-295	3.7	393	4.9	163	0	123	28	1393	17.4
11-12	SA	34	792	150-285	.526	88-101	.871	52-126	.413	18-98-116	3.4	151	4.4	56	0	24	12	440	12.9
12-13	SA	60	1393	229-539	.425	164-206	.796	83-235	.353	30-171-207	3.4	274	4.6	114	0	80	13	705	11.8
13-14	SA	68	1550	294-627	.469	160-188	.851	90-258	.349	30-172-202	3.0	293	4.3	128	0	70	17	838	12.3
14-15	SA	70	1587	251-589	.426	147-204	.721	89-258	.345	28-183-211	3.0	293	4.2	138	0	67	20	738	10.5
<u>15-16</u>	SA	58	1134	197-435	.453	91-112	.813	70-179	.391	26-120-146	2.5	177	3.1	99	0	66	11	555	9.6
TOTALS	3	923	24,269	4212-9360	.450	3184-3851	.827	1342-3636	.369	638-2760-3398	3.7	3655	4.0	1967	4	1267	287 ′	12,950	14.0



MINUTES

REBOUNDS

POINTS

ASSISTS

STEALS BLOCKS

Guard/Forward | 6-6 | 215 | Eighth Season | North Carolina | 6/22/87

REGULAR SEASON HIGHS

52, vs. Memphis, 12/17/14 33, vs. Phoenix, 4/11/14 12, at Indiana, 2/9/15 7, at L.A. Clippers, 2/21/13 5 (2), vs. Houston, 12/28/15

5, vs. Memphis, 12/17/14

PLAYOFF HIGHS

44, at Golden State, 5/6/13 27, vs. Miami, 6/11/13 9, vs. Portland, 5/14/14 4 (3), vs. Miami, 6/13/13 5, at Miami, 6/10/14 5, at LA Clippers, 5/2/15

2015-16: Started all 79 games he appeared in, averaging 7.2 points, 3.8 rebounds, 1.8 assists and 1.00 steals in 26.1 minutes ... shot .376 (211-561) from the field, .332 (116-349) from downtown and .739 (34-46) from the foul line ... scored in double figures 21 times ... led the team in blocks on 21 occasions and steals 17 times ... knocked down three-or-more three-pointers 15 times ... recorded 21 games with two-plus steals and 15 games with two-or-more blocks ... became the fastest player in Spurs franchise history to hit 700 career three-pointers when he knocked down his 700th triple at Houston on 2/27 ... registered a season-high 18 points (7-15 FG, 4-9 3FG) with 6 rebounds and 4 assists in 34 minutes vs. Phoenix on 11/23 ... finished with a season-high tying 18 points (6-9 FG, 6-8 3FG) with 4 rebounds, 3 assists and 3 steals in 32 minutes vs. Houston on 1/2 ... tallied a season-high tying 18 points (6-9 FG, 6-8 3FG) with 6 rebounds, 3 assists and a team-high 3 steals in 28 minutes vs. Houston on 1/27 ... pulled down a season-best 8 rebounds on two occasions: at OKC on 10/28 and again on 11/20 at New Orleans ... handed a season-best 5 assists vs. Utah on 12/15 and again on at Detroit on 1/12 ... notched 16 points (6-12 FG, 4-8 3FG) and a team-high 7 rebounds in 39 minutes vs. New Orleans on 2/3 ... posted 16 points (6-9 FG, 4-7 3FG), 7 rebounds and 3 steals in 29 minutes at Sacramento on 2/24 ... recorded 15 points, 7 rebounds, 3 assists and 3 steals in 31 minutes at Miami on 2/9 ... tallied 12 points, 5 rebounds, a season-high 4 blocks and 2 assists in 22 minutes at L.A. Lakers on 1/22 ... passed Bruce Bowen for second place on the Spurs all-time career three-pointers made list vs. Utah on 1/6 ... became the first player in Spurs franchise history to record both 700 three-pointers and 300 blocks when he recorded his first block vs. Portland on 3/17 ... missed three games due to rest (3/5, 3/28 and 4/8).

Appeared in all 10 playoff games, averaging 8.6 points, 3.1 rebounds and 2.10 steals in 26.7 minutes ... shot .462 (30-65) from the field and .500 (24-48) from three-point range ... totaled 20 points (7-10 FG, 6-9 3FG), 3 rebounds and 2 steals in 29 minutes in Game 5 vs. Oklahoma City on 5/10 ... produced a game-high 4 steals in 36 minutes in Game 2 vs. Oklahoma City on 5/2 ... totaled 18 points (6-7 FG, 5-6 3FG, 1-1 FT), 4 rebounds and a team-high 3 blocks in 26 minutes in Game 1 vs. Oklahoma City on 4/30 ... his five three-pointers in Game 1 vs. Oklahoma City on 4/30 marked the sixth postseason game of his career with five or more three-pointers in a game, tying Manu Ginobili for the most by a Spurs player in franchise history ... notched 11 points, 4 rebounds and 3 blocks in 25 minutes in Game 3 at Memphis on 4/22.

CAREER NOTES: Is in his eighth NBA season, his seventh with the Spurs ... originally selected by the Cleveland Cavaliers in the second round of the 2009 NBA Draft with the 46th overall pick ... had a brief stint with the Spurs in November 2010 before being released ... was re-signed by the Spurs on 3/6/11 and again on 7/14/15 ... in seven NBA seasons has appeared in 402 games, averaging 9.1 points, 3.4 rebounds, 1.6 assists and 1.00 steals in 24.8 minutes ... a career .403 (731-1,812) shooter from beyond the arc ... has appeared in 79 playoff games averaging 8.8 points, 3.2 rebounds, 1.2 assists and 1.14 steals in 24.9 minutes ... owns the highest winning percentage in NBA history (minimum 400 games) at .746 (300-102) ... is the only player in Spurs franchise history to have at least 700 three-pointers and 300 blocks ... became the fastest player to hit 700 career three-pointers wearing a Spurs uniform at Houston on 2/27/16 (362 games) ... ranks second on the Spurs all-time three-pointers made list (725) and is ninth in blocks (313) ... among all-time NBA players in playoff action ranks eighth in three-point field goal percentage (.438) ... one of six active players to have won an NCAA Championship and an NBA Championship (Marresse Speights, Brandon Rush, Mario Chalmers, Corey Brewer and Jason Terry).

Year	TEAM	G	MINS	FGM-FGA	PCT	FTM-FTA	FT%	FG3-FG3A	PCT	OFF-DEF-TOT	R/G	AST	A/G	PF	DQ	STL	BLK	PTS	AVG
09-10	CLE	20	115	15-39	.385	4-6	.667	6-22	.273	8-9-17	0.9	5	0.3	9	0	6	3	40	2.0
10-11	SA	8	92	17-35	.486	0-0		7-19	.368	3-12-15	1.9	2	0.3	7	0	2	1	41	5.1
11-12	SA	66	1522	211-477	.442	79-100	.790	102-234	.436	54-174-228	3.5	86	1.3	107	0	58	46	603	9.1
12-13	SA	80	2200	297-663	.448	67-79	.848	177-413	.429	36-208-244	3.1	141	1.8	124	0	92	54	838	10.5
13-14	SA	68	1651	218-505	.432	50-63	.794	132-318	.415	25-204-229	3.4	104	1.5	107	0	65	61	618	9.1
14-15	SA	81	2312	322-738	.436	111-127	.874	191-457	.418	54-289-343	4.2	158	2.0	163	0	101	87	946	11.7
<u>15-16</u>	SA	79	2062	211-561	.376	34-46	.739	116-349	.332	48-255-303	3.8	141	1.8	141	0	79	64	572	7.2
TOTALS	3	402	9955	1291-3018	.428	345-421	.819	731-1812	.403	228-1151-1379	3.4	637	1.6	658	0	403	316	3658	9.1



Е

LIVIO JEAN-CHARLES

28

Forward | 6-9 | 230 | Rookie | French Guiana | 11/8/93

2015-16: Has spent the last four seasons with Asvel Lyon-Villeurbanne of the French Pro-A League ... appeared in 36 games last season, averaging 6.4 points and 4.7 rebounds in 22.6 minutes ... saw action in eight FIBA Europe Cup contests, averaging 8.8 points, 6.3 rebounds and 1.6 assists in 23.9 minutes.

CAREER NOTES: Selected by the Spurs in the first round of the 2013 NBA Draft, 28th overall ... played with the Spurs in the 2015 and 2016 Utah and Las Vegas Summer Leagues ... has spent the last four seasons with Asvel Lyon-Villeurbanne of the French Pro-A League ... saw action in 48 games in 2014-15, starting 22, averaging 4.3 points and 3.3 rebounds in 13.4 minutes ... played 29 games for Asvel in 2013-14, averaging 3.3 points and 2.8 rebounds in 13.3 minutes ... in April 2013, he participated in the Nike Hoop Summit where he was named the Most Outstanding Player after a 27-point, 13-rebound effort ... after two seasons with Centre Federal du Basket-Ball in the French-NM1 League, made the jump to ASVEL in 2011 ... averaged 13.0 points and 5.3 rebounds in 29 games with Centre Federal during the 2010-11 season ... represented France on the U-20 National Team at the 2012 and 2013 U-20 European Championships ... averaged 17.3 points, 6.3 rebounds and 1.5 assists at the 2013 U-20 European Championships ... saw action in six games, averaging 9.5 points, 6.0 rebounds and 1.7 assists at the 2012 U-20 Championships ... has also represented France on the U-18 National team.

G

NICOLAS LAPROVITTOLA

27

Guard | 6-4 | 180 | Rookie | Argentina | 1/31/90

2015-16: Split the year with Lietuvos Rytas Vilnius (Lithuania) and Movil Estudiantes (Spain) ... averaged 10.3 points, 2.2 rebounds, 3.8 assists and 1.2 steals in 20 contests with Lietuvos Rytas ... shot .444 from behind the arc and .912 from the foul line ... also made 10 appearances in the Eurocup with Lietuvos Rytas, averaging 12.1 points, 4.3 rebounds and 5.5 assists ... in his seventh game of the tournament he tallied 26 points 7 assists and 2 steals, while shooting .727 (8-11) from the field and .875 (7-8) from the foul line ... joined Movil Estudiantes in early January, where he played 20 games in the Liga Endesa ... he averaged 13.8 points, 2.9 rebounds and 4.4 assists while shooting .400 (90-225) from the field and .794 (54-68) from the foul line ... registered 29 points, 3 rebounds and 4 assists in 29 minutes on 4/10 against the Unicaja Malaga ... represented Argentina in the 2016 Rio Olympics ... averaged 8.2 points, 2.2 rebounds and 2.7 assists in 6 games in Rio.

CAREER NOTES: Represented Argentina in the 2016 Rio Olympics ... spent two years with Clube de Regatas do Flamengo (2013-15) in Brazil making 74 appearances and competing in 16 contests in the FIBA Americas League ... awarded bronze in the Marchand Cup in San Juan (Puerto Rico), while taking home silver in FIBA Americas in Mexico in 2015 ... played in 4 games during the 2015 Pan American Games in Toronto ... began his professional career with Lanus Buenos Aires in Argentina in 2007 and played with the club until 2013 ... totaled 291 appearances during his tenure with Lanus Buenos Aires, averaging double figure points in his final two seasons with the club.



Forward/Center | 6-9 | 245 | 12th Season | Florida | 4/29/83

REGULAR SEASON HIGHS

 MINUTES
 52, vs. Phoenix, 1/2/06

 POINTS
 37 (2), at Golden State, 4/2/10

 REBOUNDS
 22, vs. San Antonio, 2/22/13

 ASSISTS
 11, vs. Charlotte, 12/21/12

 STEALS
 5 (3), at Minnesota, 3/13/09

 BLOCKS
 4 (2), at Denver, 3/6/16

PLAYOFF HIGHS

38 (2), at LA Clippers, 5/3/14 20, at LA Clippers, 4/19/14 14, at Denver, 4/20/13 4 (2), at LA Clippers, 4/29/14 2, vs. LA Clippers, 4/27/14 3, at Memphis, 5/15/15

2015-16: Appeared in a total of 55 games between Boston and Dallas, averaging 7.8 points, 5.5 rebounds and 1.5 assists in 16.4 minutes ... shot .531 (178-355) from the field and .763 (71-93) from the foul line ... started the season with the Celtics, averaging 7.1 points, 4.3 rebounds and 1.8 assists in 15.7 minutes over 30 games ... was waived by Boston on 2/19 ... signed with Dallas on 2/22 ... in 25 games with the Mavericks, averaged 8.5 points, 7.0 rebounds and 1.2 assists in 17.3 minutes ... recorded four double-doubles ... scored in double figures 24 times, including one game with 20-or-more points ... posted four games with 10-plus rebounds ... recorded a season-high 20 points (8-11 FG, 4-4 FT) in 22 minutes at Cleveland on 3/16 ... two nights later posted a double-double with 16 points (7-8 FG, 2-2 FT) and a season-best 16 rebounds in 27 minutes vs. Golden State on 3/18 ... recorded a double-double with 18 points (7-9 FG, 4-4 FT), 12 rebounds, 3 assists and a career-high-tying 4 blocks in 26 minutes at Denver on 3/6 ... finished with 14 points (6-10 FG, 2-4 FT), a game-high 14 rebounds and 2 assists in 25 minutes vs. DEN on 2/26 ... tallied 12 points, 9 rebounds and a season-high 6 assists in 24 minutes at Golden State on 3/25 ... posted 13 points (6-9 FG, 1-1 FT), 9 rebounds and 2 steals in 22 minutes vs. Minnesota on 2/28 ... recorded 13 points, 8 rebounds and 3 assists in 22 minutes vs. Minnesota on 12/21 ... finished with 12 points (6-9 FG) and 11 rebounds in 18 minutes vs. Sacramento on 3/3 ... recorded 21 DNP-CDs ... missed 2 games due to a right heel contusion (12/5-12/7) ... missed 2 games due to a sore lower back (12/26-12/27).

Saw action in two playoff games with the Mavericks, averaging 6.0 points and 3.0 assists in 16.5 minutes.

CAREER NOTES: Is in his 12th NBA season, his first with the Spurs ... San Antonio is his fifth NBA team ... has also spent time with the Knicks, Warriors, Celtics and Mavericks ... was named to the All-NBA Third Team in 2013 ... a two-time All-Star (2010, 2013) ... won an NBA Championship with the Warriors in 2015 ... has been named the NBA's Player of the Week four times ... has appeared in 750 career games, averaging 14.2 points, 9.2 rebounds and 2.3 assists in 30.4 minutes ... ranks 10th among active players with a career shooting mark of .533 (4,339-8,146) from the field ... has appeared in 28 playoff games, averaging 6.4 points, 4.7 rebounds and 1.1 assists in 15.1 minutes ... originally drafted by New York in the first round with the 30th overall pick in the 2005 NBA Draft.

Year	TEAM	G	MINS	FGM-FGA	PCT	FTM-FTA	FT%	FG3-FG3A	PCT	OFF-DEF-TOT	R/G	AST	A/G	PF	DQ	STL	BLK	PTS	AVG
05-06	NY	67	1129	137-230	.596	71-123	.577	0-0		109-194-303	4.5	43	0.6	124	1	30	20	345	5.1
06-07	NY	58	1731	240-400	.600	141-173	.815	0-0		196-406-602	10.4	104	1.8	155	3	48	23	621	10.7
07-08	NY	81	2356	341-618	.552	194-237	.819	0-2	.000	242-482-724	8.9	95	1.2	210	1	55	29	876	10.8
08-09	NY	81	2824	522-951	.549	249-330	.755	0-3	.000	256-695-951	11.7	174	2.1	260	6	80	22	1293	16.0
09-10	NY	81	3019	686-1258	.545	268-330	.812	0-8	.000	228-721-949	11.7	295	3.6	257	0	85	40	1640	20.2
10-11	GSW	73	2634	496-978	.507	210-267	.787	1-3	.333	217-497-714	9.8	233	3.2	211	2	74	31	1203	16.5
11-12	GSW	57	2121	464-922	.503	219-280	.782	0-5	.000	171-374-545	9.6	162	2.8	179	6	54	22	1147	20.1
12-13	GSW	79	2907	602-1160	.519	255-320	.797	0-4	.000	218-668-886	11.2	279	3.5	246	1	67	22	1459	18.5
13-14	GSW	69	2288	513-981	.523	231-296	.780	0-1	.000	182-461-643	9.3	147	2.1	206	4	48	26	1257	18.2
14-15	GSW	49	904	160-313	.511	68-104	.654	0-2	.000	81-176-257	5.2	85	1.7	83	0	31	26	388	7.9
<u>15-16</u>	BOS/DAL	55	903	178-335	.531	71-93	.763	0-1	.000	101-204-305	5.5	84	1.5	114	0	22	28	427	7.8
TOTAL	.S	750	22816	4339-8146	.533	1977-2553	.774	1-29	.034	2001-4878-6879	9.2	1701	2.3	2045	24	594	289	10656	14.2



2

Forward | 6-7 | 230 | Sixth Season | San Diego State | 6/29/91

REGULAR SEASON HIGHS

 MINUTES
 44, vs. Cleveland, 3/12/15

 POINTS
 33, vs. Toronto, 4/2/16

 REBOUNDS
 16, at Dallas, 4/10/14

 ASSISTS
 7 (3), vs. Toronto, 4/2/16

 STEALS
 7, vs. Golden State, 4/5/15

 BLOCKS
 6, at Denver, 12/14/14

PLAYOFF HIGHS

46, at Miami, 6/18/13 32 (2), at Memphis, 4/22/16 16 at Miami, 6/20/13 5 (3), at Oklahoma City, 5/12/16 5 (4), vs. Oklahoma City, 5/10/16 5, at Memphis, 4/22/16

2015-16: The NBA's 2016 NBA Defensive Player of the Year ... named to the All-NBA First Team and All-Defensive First Team ... started in all 72 games he appeared in, averaging a career-high 21.2 points, 6.8 rebounds, 2.6 assists and 1.78 steals in 33.0 minutes ... shot .506 (551-1,090) from the field, .443 (129-291) from three-point range and a team-high .874 (292-334) from the foul line ... the only player in the NBA to average at least 20.0 points and 6.0 rebounds while shooting over 50 percent from the floor and 40 percent from the three-point line ... ranked third in the NBA in three-point field goal percentage, 11th in free throw percentage, 12 in steals per game and 15th in scoring ... scored in double figures 70 times, including 44 games with 20-or-more points and four games with 30-plus ... registered 12 double-doubles ... handed out at least five assists 10 times ... recorded three-plus steals in 15 games ... led the team in scoring 44 times, rebounding on 21 occasions and in steals 50 times ... was named Western Conference Player of the Week twice (12/21 and 3/7) ... became the sixth Spurs player in franchise history to be selected as an All-Star starter on 1/21 ... finished with 17 points, 6 rebounds, 3 assists and 2 steals in 26 minutes in his first All-Star start ... played in his 300th NBA game at Dallas on 2/5, registering his 232nd win – the most in NBA history through a player's first 300 games ... produced a career-high 33 points (10-17 FG, 2-5 3FG, 11 FT) to go along with a careerhigh tying 7 assists, 6 rebounds and 3 steals in 40 minutes vs. Toronto on 4/2 ... connected on the game-winner with 0.9 secondsleft to play, finishing with a game-high 29 points (12-19 FG, 3-3 3FG, 2-2 FT) to go along with 7 rebounds, 2 assists and 2 steals in 33 minutes at Orlando on 2/10 ... opened the season with 32 points (13-22 FG, 5-5 FT), 8 rebounds, 3 steals and 2 blocks in 35 minutes at Oklahoma City on 10/28 ... became the second Spur to score 30+ in under 25 minutes in the last 30 years when he tallied 32 points (12-21 FG, 3-7 3FG, 5-7 FT) in 24 minutes vs. Miami on 3/23 ... totaled a game-high 30 points to go along with 11 rebounds, 3 assists, 2 steals and 2 blocks in 39 minutes at New Orleans on 3/3 ... notched a game-high 29 points (10-15 FG, 3-5 3FG, 6-6 FT) and added 5 rebounds, 3 assists and 3 steals in 35 minutes at Utah on 2/25 ... posted a game-high 27 points with 8 rebounds in 39 minutes at Houston on 2/27 ... recorded 27 points, 6 rebounds, 5 assists and 2 steals in 36 minutes vs. Detroit on 3/2 ... became the first Spur since Tony Parker (3/4/12 - 3/16/12) to register five straight 25+ point games when he finished with 25 points, 13 rebounds and 6 assists in 36 minutes vs. Sacramento on 3/5 ... netted a double-double with 18 points and a season-high 14 rebounds with 2 steals and a team-high 4 blocks in 36 minutes at New York on 11/2 ... scored a game-high 27 points, connecting on a career-high seven three-pointers in 33 minutes at Memphis on 12/3 ... tallied a game-high 27 points (9-15 FG, 4-7 3FG, 5-6 FT) to go along with 3 rebounds, 4 assists and 4 steals in 38 minutes vs. Washington on 12/16 ... had a game-high 29 points with 7 rebounds, 2 assists, 2 steals and 2 blocks in 39 minutes vs. Chicago on 3/10 ... netted a team-high 26 points with 7 rebounds, 3 assists and 3 steals in 38 minutes vs. Oklahoma City on 3/12 ... produced his 11th double-double of the season with 18 points, a season-high tying 14 rebounds, 4 assists and 2 blocks in 39 minutes vs. Golden State on 3/19 ... registered a game-high 26 points, 5 rebounds, 5 assists, 2 steals and 2 blocks in 39 minutes vs. Oklahoma City on 4/12 ... missed one game with an upper respiratory infection (11/14) ... missed one games with gastroenteritis (12/7) ... missed three games with tightness, left calf (2/18 - 2/21) ... missed three games with a right quad contusion (3/25-3/28) ... sat out two games due to rest (4/8) and 4/13.

Started all 10 playoff games, averaging a team-best 22.5 points, 6.3 rebounds, 2.8 assists, 2.60 steals and 1.40 blocks in 33.9 minutes ... shot .500 (83-166) from the field, .436 (17-39) from long range and .824 (42-51) from the free throw line ... scored in double figures in all 10 games, including 20-or-more eight times and 30-plus twice ... totaled a team-high 22 points to go along with 9 rebounds, a postseason career-high tying 5 assists and 3 steals in 37 minutes in Game 6 at Oklahoma City on 5/12 ... recorded a team-high 26 points with 6 rebounds, 4 assists and 5 steals in 39 minutes in Game 5 vs. Oklahoma City on 5/10 ... totaled a team-high 31 points (9-17 FG, 3-4 3FG, 10-14 FT) with 11 rebounds and 3 assists in 39 minutes in Game 3 at Oklahoma City on 5/6 ... first player since Dallas' Dirk Nowitzki (2011 Western Conference Semifinals vs. Los Angeles Lakers) to shoot at least 50 percent from the field, 60 percent from three-point range and 90 percent from the foul line over the course of a playoff series when he shot .527 percent from the field, .611 percent from three and .944 percent from the foul line in the first round vs. Memphis (minimum 20 FGA, 10 3PA and 10 FTA) ... became the first player to record 30 points, 5 blocks and zero turnovers in a playoff game since Shaquille O'Neal on 5/20/00 when he produced a postseason career-high tying 32 points (11-22 FG, 6-9 3FG, 4-5 FT) with 7 rebounds, a playoff career-high 5 blocks, 4 steals and 2 assists in 42 minutes in Game 3 at Memphis on 4/22.





KAWHI LEONARD

CAREER NOTES: In his sixth NBA season, all with the Spurs ... re-signed with San Antonio on 7/16/15 ... acquired by the Spurs in a 2011 draft night trade that sent George Hill to Indiana in exchange for the draft rights to Leonard along with Davis Bertans and Erazem Lorbek ... was selected by the Pacers with the 15th overall pick in the 2011 NBA Draft ... the 2014 NBA Finals MVP ... a two-time winner of the NBA's Defensive Player of the Tear Award (2015 and 2016) ... the only Spurs player to win multiple Defensive Player of the Year awards ... named to the NBA's All-First Team in 2016 ... has earned All-Defensive First Team honors twice (2015 and 2016) and was named to the All-Defensive Second Team in 2014 ... one of just three players in NBA history to win both NBA Defensive Player of the Year and NBA Finals MVP (Michael Jordan and Hakeem Olajuwon are the others)... named a starter for the 2016 NBA All-Star Game ... was selected to the All-Rookie First Team in 2012 ... has been named Western Conference Player of the Week twice ... played in his 300th NBA game at Dallas on 2/5/16, registering his 232nd win – the most in NBA history through a player's first 300 games ... played in his 72nd career playoff game at Oklahoma City on 5/6/16, and with the win became the fastest player to reach 50 playoff wins in Spurs franchise history ... in five NBA seasons, has appeared in 324 games, averaging 14.3 points, 6.3 rebounds, 2.0 assists and 1.77 steals in 29.9 minutes ... has appeared in 75 playoff games, averaging 13.5 points, 7.4 rebounds, 1.3 assists and 1.6 steals in 32.9 minutes ... shooting .515 (334-649) from the field and .417 (83-199) from three-point range in the postseason ... won 41 playoff games in 58 appearances before his 23rd birthday, which ranks second all-time behind Kobe Bryant (42 wins) ... selected to play in the 2012 and 2013 Rookie Challenge at All-Star Weekend ... chosen to the 2012 USA Men's Select Team that participated in a training camp with Team USA prior to the 2012 Olympics ... attended mini-camp with Team USA in 2015.

Year	TEAM	G	MINS	FGM-FGA	PCT	FTM-FTA	FT%	FG3-FG3A	PCT	OFF-DEF-TOT	R/G	AST	A/G	PF	DQ	STL	BLK	PTS	AVG
11-12	SA	64	1534	199-404	.493	68-88	.773	41-109	.376	104-223-327	5.1	70	1.6	88	0	85	24	507	7.9
12-13	SA	58	1810	260-526	.494	104-126	.825	65-174	.374	63-283-346	6.0	93	1.1	99	0	97	32	689	11.9
13-14	SA	66	1923	337-645	.522	101-126	.802	69-182	.379	76-336-412	6.2	133	2.0	127	0	114	50	844	12.8
14-15	SA	64	2033	394-822	.479	202-252	.802	67-192	.349	85-376-461	7.2	161	2.5	128	0	148	48	1057	16.5
<u>15-16</u>	SA	72	2380	551-1090	.506	292-334	.874	129-291	.443	95-398-493	6.8	186	2.6	133	0	128	71	1523	21.2
TOTAL S	1	324	9680	1741-3487	499	767-926	828	371-948	391	423-1616-2039	6.3	643	2.0	575	0	572	225	4620	14.3



MINUTES

POINTS

Guard | 6-0 | 185 | Eighth Season | St. Mary's (CA) | 8/11/88

REGULAR SEASON HIGHS

43, at Golden State, 4/26/12 34, at Golden State, 4/26/12

REBOUNDS 10, vs. Miami, 3/6/14

ASSISTS 12, at Golden State, 4/26/12

STEALS 5, vs. Houston, 1/2/11 **BLOCKS** 2, at Houston, 1/28/14

PLAYOFF HIGHS

26, vs. Portland, 5/14/14 18 (2), at LA Clippers, 4/22/15 5, vs. Oklahoma City, 5/21/14

4, at Miami, 6/10/14 3 (2), at Oklahoma City, 5/31/14

1, vs. Portland, 5/14/14

2015-16: Appeared in a team-high 81 games, averaging 8.5 points, 2.8 assists and 2.0 rebounds in 20.5 minutes ... shot .425 (260-612) from the field, .384 (123-320) from three-point range and .810 (47-58) from the foul line ... ranked second in the NBA in three-pointers made off the bench (118) ... scored in double figures 26 times, including three games with 20-or-more ... led the team in steals 11 times and in assist on 10 occasions ... handed out five-or-more assists in 12 games and had 12 games with at least 2 steals ... tallied a season-high 22 points (9-11 FG, 3-4 3FG) in 22 minutes vs. Los Angeles Lakers on 12/11 ... produced a season-high tying 22 points (9-13 FG, 3-4 3FG, 1-1 FT) to go along with 5 assists and 4 rebounds in 21 minutes vs. Orlando on 2/1 ... connected on a career-high tying six three-pointers, finishing with 21 points, 5 assists and 3 rebounds in 23 minutes at Phoenix on 2/21 ... netted 17 points (7-11 FG, 3-5 3FG) to go along with 7 assists, a season-high tying 6 rebounds and 2 steals in 31 minutes at Orlando on 2/10 ... recorded 15 points and a team-high 7 assists in 26 minutes at LA Lakers on 2/19 ... recorded 15 points, a team-high 6 assists and 5 rebounds in 23 minutes vs. LA Clippers on 3/15 ... registered a teamhigh 8 assists to go with 9 points and a season-high 4 steals in 23 minutes at Sacramento on 11/9 ... recorded 17 points (7-15 FG, 3-6 3FG) and 6 rebounds with 3 assists in 25 minutes vs. Denver on 11/18 ... registered 17 points (7-10 FG, 3-4 3FG) and 4 assists in 22 minutes at Memphis on 3/28 ... produced 15 points (6-9 FG, 3-6 3FG), 4 assists, 2 rebounds and 2 steals in 19 minutes vs. Charlotte on 11/7 ... posted 15 points (6-10 FG, 3-3 3FG), 4 rebounds and 2 assists in 18 minutes at L.A. Lakers on 1/22 ... posted 16 points (6-8 FG, 2-2 3FG, 2-3 FT) and 4 rebounds in 15 minutes at Dallas on 2/5 ... produced 17 points, 4 rebounds and 2 assists in 22 minutes at Indiana on 3/7 ... missed one game due to rest (3/25).

Appeared in all 10 playoff games, averaging 6.6 points, 2.0 assists and 1.4 rebounds in 16.7 minutes ... shot .434 (23-53) from the field, .361 (13-36) from beyond the arc and .636 (7-11) from the free throw line ... produced a game-high 16 points (5-8 FG, 4-6 3FG) with 2 assists in 19 minutes in Game 2 vs. Memphis on 4/19 ... registered 15 points (4-8 FG, 3-7 3FG, 4-4 FT), 4 rebounds, 2 assists and 2 steals in 19 minutes in Game 1 vs. Memphis on 4/17.

CAREER NOTES: Is in his eighth NBA season, his fifth with the Spurs ... signed by San Antonio on 3/27/12 ... re-signed with the team on 7/13/12 and 7/12/14 ... originally selected by the Portland Trail Blazers in the second round of the 2009 NBA Draft with the 55th overall pick ... spent two seasons with the Trail Blazers ... has appeared in 361 NBA games, averaging 7.5 points, 1.9 assists and 1.5 rebounds in 15.9 minutes ... a career .389 (445-1,143) shooter from long range ... ranks ninth on the Spurs all-time three-pointers made list (396) ... has appeared in 62 playoff games, averaging 5.5 points, 1.2 rebounds and 1.1 assists in 11.4 minutes ... has also played professionally in China and Australia ... member of the Australian National Team since 2007 ... played for the Bombers in the 2008 Olympic Games in Beijing ... was the only collegiate basketball player competing in the 2008 Olympic Games ... the youngest player in the history of Australia to compete in the Olympic Games in basketball ... in six games he averaged a team-best 14.2 points per game while coming off the bench in each game ... helped the Boomers qualify for the 2012 Olympics by capturing the 2011 FIBA Oceanic Championship ... was the leading scorer in the 2012 Olympics in London, averaging 21.2 points ... helped guide the Boomers to the second round ... posted a tournament-high 39 points (9-15 FG, 5-7 3FG, 6-6) vs. Great Britain ... led the Boomers to a first place finish at the 2013 FIBA Oceania Championship ... led Australia to a fourth place finish at the 2016 Rio Olympics, averaging 21.3 points, 1.7 assists and 1.6 assists in 29.6 in seven games ... ranked second in the tournament in scoring.

Year	TEAM	G	MINS	FGM-FGA	PCT	FG3-FG3A	PCT	FTM-FTA	FT%	OFF-DEF-TOT	R/G	AST	A/G	PF	DQ	STL	BLK	PTS	AVG
09-10	POR	10	38	10-24	.417	2-4	.500	4-7	.571	1-1-2	0.2	5	0.5	6	0	4	0	26	2.6
10-11	POR	64	783	135-328	.412	47-133	.353	36-47	.766	19-32-51	8.0	109	1.7	63	0	27	1	353	5.5
11-12	SA	16	261	63-130	.485	24-56	.429	15-15	1.000	4-24-28	1.8	39	2.4	14	0	10	1	165	10.3
12-13	SA	58	656	113-241	.469	52-130	.400	16-19	.842	9-41-50	0.9	62	1.1	55	0	26	4	294	5.1
13-14	SA	81	1527	309-666	.464	135-318	.425	73-82	.890	34-135-169	2.1	149	1.8	114	0	68	9	826	10.2
14-15	SA	51	801	128-336	.381	62-182	.341	33-40	.825	21-54-75	1.5	87	1.7	58	0	28	2	351	6.9
<u>15-16</u>	SA	81	1662	260-612	.425	123-320	.384	47-58	.810	27-131-158	2.0	226	2.8	102	0	59	6	690	8.5
TOTALS	3	361	5728	1018-2337	.436	445-1143	.389	224-268	.836	115-418-533	1.5	677	1.9	412	0	218	23	2705	7.5



G

DEJOUNTE MURRAY

G

Guard | 6-5 | 170 | Rookie | Washington | 9/19/96

2015-16: Named to the Pac-12 All-Conference Second Team and Pac-12 All-Freshman Team, averaging 16.1 points, 5.9 rebounds, 4.4 assists and 1.82 steals in 33.5 minutes while starting all 34 games ... led all Pac-12 freshmen in points, assists and steals, while finishing second in rebounds ... scored double figures in 26 contests, including 10 with at least 20 points and two with 30-or-more ... set a new school record for assists by a freshman, finishing the season with 151 helpers ... one of two freshmen in NCAA Division I to average at least 16.0 points, 5.0 rebounds and 4.0 assists last season, along with LSU's Ben Simmons.

CAREER NOTES: Selected by the Spurs in the first round of the 2016 NBA Draft (29th overall) ... played with the Silver and Black in the 2016 NBA Summer League in Utah and Las Vegas ... averaged 12.5 points, 5.8 rebounds, 2.3 assists and 2.17 steals in 25.5 minutes in 6 total appearances ... originally from Seattle, Wash. (Rainier Beach High School).



G

Guard | 6-2 | 185 | 16th Season | France | 5/17/82

REGULAR SEASON HIGHS

PLAYOFF HIGHS

51, vs. Phoenix, 4/19/08 43, at Dallas, 4/25/09 10, at LA Lakers, 5/21/08

18, vs. Memphis, 5/21/13

4, at Dallas, 4/25/09

1 (19), vs. Oklahoma City, 5/10/16

 Minutes
 53, at L.A. Clippers, 4/9/05

 Points
 55, at Minnesota, 11/5/08

 Rebounds
 12, at Houston, 12/10/12

 Assists
 17, at New Orleans, 1/23/12

 Steals
 6 vs. Seattle 3/3/04

Blocks 2 (4). vs. New Orleans, 2/3/14

2015-16: Started in 72 games ... averaged 11.9 points, 5.3 assists and 2.4 assists in 27.5 minutes ... shot .493 (350-710) from the field, .415 (27-65) from three-point range and .760 (130-171) from the foul line ... scored in double figures 48 times, including 10 games with 20-or-more and one game with 30-plus ... registered three point/assist double-doubles ... handed out 10-more-assists four times and registered 12 games with 2-or-more steals ... led the team in scoring eight times, in assists 39 times and in steals on 10 occasions ... ranked second among guards in the NBA in field goal percentage (.493) ... passed David Robinson for No. 2 in franchise history in minutes played vs. Los Angeles Clippers on 3/15 ... set the record with Tim Duncan and Manu Ginobili for all-time regular season wins by a trio in NBA history (541) at Boston on 11/1 ... tallied a season-high 31 points (13-19 FG, 1-1 3FG, 4-5 FT) to go along with 4 rebounds and 3 assists in 32 minutes at Detroit on 1/12 ... totaled 18 points (7-13 FG, 4-4 FT), a season-high 16 assists and 2 steals in 27 minutes vs. Portland on 3/17 ... netted 20 points (10-16 FG), 12 rebounds and 4 rebounds in 32 minutes vs. Chicago on 3/10 ... notched 25 points (9-14 FG, 7-8 FT) and 9 assists in 32 minutes vs. Denver on 11/18 ... produced a team-high 25 points (9-16 FG, 7-7 FT) with 6 assists in 32 minutes at LA Lakers on 2/19 ... registered 20 points (10-13 FG), a team-high 8 assists and 3 steals in 32 minutes vs. Phoenix on 11/23 ... totaled 16 points (7-11 FG, 2-2 FT), 8 rebounds and a team-high 8 assists in 35 minutes vs. Dallas on 11/25 ... became the 34th player in NBA history to surpass 6,000 assists when he dished out 3 assists to go along with 16 points and 2 rebounds in 25 minutes vs. Philadelphia on 11/14 ... had 17 points (8-12 FG), 7 rebounds and 5 assists in 24 minutes at Memphis on 12/3 ... Inactive vs. L.A. Lakers on 12/11 ... tallied 18 points (7-9 FG, 1-2 3FG, 3-3 FT) to go along with 5 assists in 21 minutes vs. Utah on 12/14 ... recorded his first double-double of the season with 10 points and 10 assists in 26 minutes vs. Washington on 12/16 ... tallied 21 points (8-15 FG, 3-3 3FG, 2-2 FT) and 3 assists in 31 minutes vs. Los Angeles Clippers on 12/18 ... passed Scottie Pippen for 30th in all-time assists when he dished out 7 assists to go along with 12 points, 3 rebounds and a season-high 4 steals in 23 minutes vs. Phoenix on 12/30 ... posted 16 points, 8 assists and 5 rebounds in 32 minutes vs. New York on 1/8 ... totaled a game-high 24 points with 4 rebounds, 2 assists and 3 steals in 35 minutes vs. Cleveland on 1/14 ... notched a team-high 23 points (11-17 FG, 1-3 3FG) to go along with 6 assists and 3 rebounds in 31 minutes at Sacramento on 2/24 ... recorded a teamhigh 19 points (8-15 FG, 1-2 3FG, 2-2 FT) to go along with 7 assists, 5 rebounds and 2 blocks in 36 minutes at Charlotte on 3/21 ... sat out three games with right hip soreness (1/4-1/6 and 1/21) ... missed one game with a sprained left ankle (2/10) ... missed one game with a left toe contusion (3/8) ... sat out five games due to rest.

Started all 10 playoff games ... averaged 10.4 points, 5.3 assists and 2.2 rebounds in 26.4 minutes ... shot .449 (44-98) from the field and .857 (12-14) from the foul line ... tallied a team-high 22 points (10-16 FG, 2-2 FT) and dished out 3 assists in 32 minutes in Game 4 at Oklahoma City on 5/8 ... poured in 19 points (7-14 FG, 3-6 3FG, 2-2 FT) with 8 rebounds and 5 assists in 35 minutes in Game 3 at Oklahoma City on 5/6 ... appeared in his 209th playoff game passing Scottie Pippen for seventh place on the NBA's all-time postseason games played list in Game 2 vs. Oklahoma City on 5/2 ... dished out a game-high 12 assists in 27 minutes in Game 1 vs. Oklahoma City on 4/30 ... totaled 16 points (6-11 FG, 1-3 3FG, 3-4 FT) in 21 minutes in Game 4 at Memphis on 4/24 ... scored 15 points and dished out a team-high six assists moving into fifth place on the NBA's all-time postseason assists list passing Steve Nash (1,061) and Larry Bird (1,062) in Game 1 vs. Memphis on 4/17.





TONY PARKER

CAREER NOTES: Is in his 16th NBA season, all with the Spurs ... selected by San Antonio in the first round of the 2001 NBA Draft with the 28th overall pick ... the 2007 NBA Finals MVP ... named to the All-NBA Second Team in each season from 2012-14 ... an All-NBA Third Team selection in 2008-09 ... a seven-time NBA All-Star ... named the Gazzetta dello Sport European Player of the Year in 2008 ... named the 2003 Champion of French Champions by the French newspaper L'Equipe (the first basketball player ever to receive the award) ... on 10/30/01 vs. the L.A. Clippers became the youngest player ever to appear in a game with the Spurs making his NBA debut at 19 years and 166 days of age ... is the Spurs all-time leader and ranks fifth among active players in assists (6,349) ... among Spurs all-time leaders ranks second in games played (1,080), fourth in points (17,884), fourth in field goals made (7,121), fifth in free throws made (3,169), sixth in steals (970) and seventh in three-point field goals made (473)... in his NBA career has appeared in 1,080 regular season games, averaging 16.6 points, 5.9 assists and 2.9 rebounds in 32.1 minutes ... is the Spurs all-time playoff leader in assists (1,112) ... among Spurs all-time playoff leaders ranks second in points (3,885), games (213), field goals made (1,548) and steals (193), fourth in rebounds (642) and free throws made (681) ... has seen action in 213 playoff games, averaging 18.2 points, 5.2 assists and 3.0 rebounds in 35.1 minutes ... among active NBA playoff career leaders ranks second in assists (1,112), third in games played (213), fourth in minutes played (7,418), points (3,885) and field goals made (1,548) and sixth in steals (192) ... appeared in more playoff games before his 24th birthday than any player in NBA history (a total of 77 ... Kobe Bryant is second on the list seeing action in 66 postseason games before his 24th birthday)... has been a member of the French National Team since 2001 ... played for France in the 2001, 2003, 2005, 2007, 2011, 2013 and 2015 European Championships ... averaged 11.9 points and 2.9 assists in seven games as France finished third in the 2005 European Championship ... in the bronze medal game had 25 points and 5 assists as France beat Spain to claim its first medal in the European Championships since 1959 ... in the 2007 European Championship averaged 20.1 points, 3.3 rebounds and 2.8 assists in 30.9 minutes in nine games ... helped lead France to a second place finish in the 2011 European Championship, earning a spot in the 2012 Olympics ... earned All-Tournament honors, averaging 22.1 points, 4.4 assists and 3.5 rebounds 35.0 minutes ... led France to the second round of the 2012 Olympics, averaging 15.2 points, 3.2 assists and 2.8 rebounds in 30.2 minutes in six games ... earned MVP honors at the 2013 European Championship leading France to their first ever gold medal ... averaged 19.0 points, 3.3 assists and 2.1 rebounds in 29.6 minutes in 11 games ... in the semifinal game vs. Spain finished with a tournament-high 32 points ... represented France in the 2016 Rio Olympics, averaging 13.2 points, 3.8 assists and 1.2 rebounds in 22.7 minutes over six games ... was a member of France's Junior National Team in the European Junior Championships in both 1998 and 2000 ... played in the French minors in 1997–98 and 1998-99 before signing with Paris Saint Germain Racing in 1999 (the team changed its name to Paris Basket Racing prior to the 2000-01 season).

Year	TEAM	G	MINS	FGM-FGA	PCT	FTM-FTA	FT%	FG3-FG3A	PCT	OFF-DEF-TOT	R/G	AST	A/G	PF	DQ	STL	BLK	PTS	AVG
01-02	SA	77	2267	268-639	.419	108-160	.675	61-189	.323	33-164-197	2.6	334	4.3	166	1	89	7	705	9.2
02-03	SA	82	2774	484-1043	.464	219-290	.755	82-243	.337	33-183-216	2.6	432	5.3	174	2	71	4	1269	15.5
03-04	SA	75	2577	423-946	.447	191-272	.702	62-199	.312	43-194-237	3.2	411	5.5	148	0	61	7	1099	14.7
04-05	SA	80	2735	539-1118	.482	210-323	.650	43-156	.276	47-251-298	3.7	491	6.1	167	0	98	4	1331	16.6
05-06	SA	80	2715	623-1136	.548	253-358	.707	11-36	.306	38-223-261	3.3	460	5.8	161	1	83	4	1510	18.9
06-07	SA	77	2499	570-1096	.520	274-350	.783	15-38	.395	34-216-250	3.2	420	5.5	137	0	82	6	1429	18.6
07-08	SA	69	2312	515-1043	.494	248-347	.715	17-66	.258	30-191-221	3.2	411	6.0	93	0	55	8	1295	18.8
08-09	SA	72	2456	639-1263	.506	284-363	.782	19-65	.292	27-196-223	3.1	496	6.9	110	0	67	4	1581	22.0
09-10	SA	56	1728	349-716	.487	186-246	.756	10-34	.294	7-128-135	2.4	317	5.7	96	0	29	8	894	16.0
10-11	SA	78	2528	555-1069	.519	233-303	.769	25-70	.357	30-208-238	3.1	513	6.6	135	0	90	3	1368	17.5
11-12	SA	60	1923	427-890	.480	227-284	.799	14-61	.230	22-149-171	2.9	463	7.7	75	0	57	5	1095	18.3
12-13	SA	66	2173	519-995	.522	279-330	.845	24-68	.353	18-180-198	3.0	499	7.6	92	0	54	6	1341	20.3
13-14	SA	68	1997	456-914	.499	197-243	.811	25-67	.373	17-138-155	2.3	388	5.7	86	0	36	9	1134	16.7
14-15	SA	68	1953	404-832	.486	130-166	.783	38-89	.427	14-114-129	1,9	335	4.9	108	0	44	2	976	14.4
<u>15-16</u>	SA	72	1980	350-710	.493	130-171	.760	27-65	.415	17-159-176	2.4	379	5.3	114	0	54	11	857	11.9
TOTALS	6	1080	34618	7121-14410	.494	3169-4206	.753	473-1446	.327	411-2694-3105	2.9	6349	5.9	1862	4	970	88	1862	16.6



F/C

RYAN RICHARDS

25

Forward/Center | 6-11 | 265 | Rookie | United Kingdom | 4/21/91

2015-16: Split last season between Iran-Super League's Shahrdary Gorgan and the Lebanon-Pepsi LBL's Sagesse - Al Hekmeh Beirut ... during his time with Gorgan, Richards averaged 20.9 points, 9.0 rebounds and 2.0 assists in 37.6 minutes ... shot .441 (135-306) from the floor and .719 (151-210) from the foul line ... scored in double figures 25 times, including eight games with 25-or-more points ... collected nine double-doubles, four of which occurred with Richards registering at least 20 points ... his second double-double of the season came against Ayandeh Sazan on 11/26 when he landed a season-high 20 rebounds, while shooting 7-9 (.778) from the foul line ... appeared in six contests with Sagesse averaging 15.8 points, 7.3 rebounds, and 2.2 assists ... shot .344 (32-93) from the field and .828 (24-29) from the foul line ... recorded one double-double with Sagesse against Hoops Club on 4/3 registering 22 points and 14 rebounds, while knocking down 10-of-11 free throw attempts.

CAREER NOTES: Originally drafted by the Spurs in the second round of the 2010 NBA Draft (49th overall) ... spent 2014-15 with BC Zepter Vienna (Austria), Egis Kormend (Hungary) and Azad University Tehran (Iran) ... appeared in five games with BC Zepter Vienna, averaging 20.2 points, 6.8 rebounds and 2.0 assists while shooting .667 percent from the floor ... saw action in 26 games with Egis Kormend, averaging 22.3 points, 8.8 rebounds and 1.5 assists ... posted averages of 19.6 points, 9.0 rebounds and 1.3 assists in 12 games with Azad University Tehran ... participated in six EuroChallenge contests, averaging 20.7 points and 7.8 rebounds ... earned a spot on the 2015 Asia-Basket.com All-Iranian Superleague 2nd Team, Asia-Basket.com Iranian Superleague All-Imports Team and was a Eurobasket.com All-Hungarian League Honorable Mention selection ... played in 2013-14 with Al Naser Dubai and Ikaros Kallitheas in Greece, averaging 9.5 points and 4.9 rebounds in 19 total games ... spent 2012-13 playing in Europe, starting the season with Asseco Prokom Gdynia, where he saw action in nine Polish League games and five Eurloeague games ... averaged 4.4 points and 2.6 rebounds in 11.8 minutes in EuroLeague play ... made the move BC Zepter Vienna in the Austria-A Bundesliga midway through the season ... helped guide Vienna to the Austrian Bundeliga Championship ... appeared in 20 games, averaging 16.7 points and 5.4 rebounds while shooting .545 (102-187) from the field, .319 (23-72) from behind the arc and .759 (60-79) from the free throw line ... spent the 2011-12 season with the Lugano Tigers in the Swiss League.



JONATHON SIMMONS

35, at Denver, 4/8/16

19, at Dallas, 4/13/16

4, vs. Utah, 12/14/15

7 (2), at Dallas, 4/13/16

Guard/Forward | 6-6 | 195 | Second Season | Houston | 9/14/89

REGULAR SEASON HIGHS

MINUTES

REBOUNDS

POINTS

ASSISTS STEALS

BLOCKS

PLAYOFF HIGHS

15, at Memphis, 4/24/16 8, at Memphis, 4/24/16

3, at Memphis, 4/24/16

1 (2), at Memphis, 4/24/16

1 (2), at Memphis, 4/24/16

N/A

2 (6), at Dallas, 4/13/16 1 (5), at LA Clippers, 2/18/16

2015-16: Appeared in 55 games, averaging 6.0 points, 1.7 rebounds and 1.1 assists in 14.8 minutes ... shot .504 (122-242) from the field, .383 (18-47) from long range and .750 (69-92) from the charity stripe ... scored in double figures 10 times ... led the team in scoring once and in steals on four occasions ... Ranked eighth among NBA rookies in free-throw percentage and 18th in scoring ... posted a season-high 19 points (7-14 FG, 5-9 FT), 7 rebounds, 2 assists and 2 steals in 31 minutes at Dallas on 4/13 ... posted a team-high tying 17 points (7-11 FG, 1-1 3FG, 2-4 FT) in 29 minutes at Oklahoma City on 3/26 ... finished with 15 points (5-7 FG, 5-5 FT) and 5 rebounds in a season-best 35 minutes at Denver on 4/8 ... posted back-to-back games in double figures ... recorded 18 points (6-7 FG, 6-7 FT) with 3 rebounds in 20 minutes at Milwaukee on 1/4 ... tallied 13 points (5-7 FG, 2-4 3FG, 1-1 FT) in 17 minutes vs. Utah on 1/6 ... posted 14 points (5-7 FG, 2-2 3FG, 2-2 FT), 2 rebounds and 2 assists in 15 minutes vs. Dallas on 1/17 ... recorded 13 points in 25 minutes at Phoenix on 1/21 ... produced 12 points to go along with 2 rebounds and 2 steals in 27 minutes at Denver on 11/27 ... posted 14 points to go along with 4 rebounds and 2 assists in 24 minutes at Philadelphia on 12/7 ... posted 10 points and 4 rebounds in 23 minutes at Miami on 2/9 ... was inactive for 19 games ... registered eight DNP-CDs.

Saw action in three playoff games, averaging 3.7 points and 1.3 rebounds in 8.5 minutes ... netted 8 points and 3 rebounds in 15 minutes in Game 4 at Memphis on 4/24 ... inactive 7 games.

CAREER NOTES: Is in his second NBA season, both with the Silver and Black ... signed by the Spurs on 7/22/15 ... spent two seasons with the Austin Spurs, San Antonio's NBA Development League team ... made the team after attending an open tryout in Austin in 2013 ... appeared in 94 total games, averaging 12.7 points, 4.4 rebounds and 2.6 assists while shooting .505 (446-883) from the field ... named to the 2015 NBA D-League All-Defensive Third Team ... has played on the Spurs Summer League team the past two summers ... helped guide the team to the 2015 Las Vegas Summer League Championship, averaging 17.0 points, 4.0 rebounds, 3.0 assists and 1.71 steals in 24.6 minutes while shooting .519 (41-79) from the field in seven games ... was named MVP of the championship game, finishing with a team-high 23 points (7-14 FG, 9-12 FT), 3 rebounds, 3 assists and 2 steals in 24 minutes ... played one season (2011-12) at the University of Houston, appearing in all 30 games and leading the Cougars in scoring as a junior, averaging 14.7 points to go with 5.0 rebounds and 2.2 assists while shooting .512 (154-301) from the floor ... attended Midland Junior College in 2009-10 and Paris Junior College in 2008-09.

Year	TEAM	G	MINS	FGM-FGA	PCT	FTM-FTA	FT%	FG3-FG3A	PCT	OFF-DEF-TOT	R/G	AST	A/G	PF	DQ	STL	BLK	PTS	AVG
15-16	SA	65	813	122-242	.504	69-92	.750	18-47	.383	16-80-96	1.7	58	1.1	103	0	24	5	331	6.0
TOTAL	S	65	813	122-242	.504	69-92	.750	18-47	.383	16-80-96	1.7	58	1.1	103	0	24	5	331	6.0









GREGG POPOVICH

HEAD COACH / PRESIDENT OF SPURS BASKETBALL

Entering his 21st season as the Spurs head coach ... the longest tenured current coach with the same team among the 122 NBA, NFL, NHL and MLB franchises ... has led the Spurs to five NBA Championships (1999, 2003, 2005, 2007 and 2014) ... one of five coaches in history with five-or-more NBA Championships (along with Phil Jackson, Red Auerbach, John Kundla and Pat Riley) ... he and Eric Spoelstra are the only two active coaches with multiple NBA titles ... finished the 2015-16 season with a career mark of 1,089-485 ... career winning percentage of .692 ranks third in NBA history (behind Jackson and Billy Cunningham) ... ranks eighth in NBA history in career victories (most among active coaches) ... his 1,089 wins with one team ranks second all-time in NBA history behind Jerry Sloan (1,127) ... posted his 1,000th career win at Indiana on February 9, 2015 ... his 158 playoff wins rank third in NBA history (behind Jackson and Riley) and his playoff career winning percentage of .617 (152-94) is the fourth-best in league history (min. 100 games)... named NBA Coach of the Year in 2003, 2012 and 2014 ... has led San Antonio to the NBA's



best regular season record five times (1998-99, 2000-01, 2002-03, 2011-12 and 2013-14) ... the Western Conference All-Star coach in 2005, 2011, 2013 and 2015 ... the Spurs all-time leader in both regular season and playoff wins ... a 1970 graduate of the United States Air Force Academy with a degree in Soviet studies ... played four seasons at the Air Force Academy ... as a senior was the team's captain and leading scorer ... following his graduation in 1970 served his five-year military commitment ... during that time toured Eastern Europe and the Soviet Union as a member of the U.S. Armed Forces Team ... selected to represent the U.S. on the national AAU Team touring the Soviet Union ... in 1972 was the captain of the Armed Forces team, which won the AAU Championship ... earned an invitation to the 1972 U.S. Olympic Team Training Camp ... in 1973 returned to the Air Force Academy as an assistant coach ... spent six years at Air Force during which time he obtained his master's degree in physical education and sports sciences from the University of Denver ... in 1979 was named the head coach at Pomona-Pitzer in Claremont, California ... spent the next eight seasons at Pomona ... during the 1985-86 season led the team to its first conference championship in 68 years and to a berth in the NCAA Division III Tournament ... while at Pomona was an active member of the school's academic community, working as an associate professor, chairing the college's Student Life committee, serving on the Women's Commission and even – for one year – living in a dorm with his family ... moved to the NBA in July of 1988, joining the Spurs as an assistant coach as a member of Larry Brown's staff ... spent the next four seasons in San Antonio with a Spurs team that won a pair of Midwest Division titles ... in the summer of 1992 was named an assistant coach on Don Nelson's staff with Golden State ... spent the next two seasons with the Warriors ... returned to San Antonio on May 31, 1994, as the Spurs executive vice president of basketball operations/general manager (served as GM for eight seasons before turning the job over to R.C. Buford on July 1, 2002) ... named the Spurs head coach in December of 1996 ... served as an assistant coach for USA Basketball's Men's Senior Team for three consecutive summers (at the 2002 World Basketball Championship, the 2003 FIBA America Men's Olympic Qualifying Tournament and the 2004 Olympic Games) ... a very active member of the San Antonio community ... in 1991 teamed with Frank Martin to create the Spurs Youth Basketball League ... today the league plays at 75 locations in San Antonio and throughout South Texas ... prior to every game, each participant takes a pledge, promising to remain drug and alcohol free while showing good sportsmanship and fair play ... the league was honored with a Daily Point of Light Award by President Bush in February of 1992... is involved in several charities in the San Antonio area including the San Antonio Food Bank, Roy Maas' Youth Alternatives, Boys and Girls Club and The Miracle League ... honored by the Air Force Academy with its Distinguished Graduate Award in 2007 ... he and his wife Erin have been blessed with two children, Micky and Jill.



ETTORE MESSINA ASSISTANT COACH



Enters his third season on the bench for the Spurs ... named one of the Euroleague's 10 Greatest All-Time Coaches in 2008 ... has earned numerous coaching accolades throughout his career including being inducted into the Italian Basketball Hall of Fame in 2009, European Coach of the Year in 1998, Euroleague Coach of the Year in 2006 and 2008, Italian Coach of the Year in 1990, 1993, 1998, 2001 and 2005, and Russian Coach of the Year 2006, 2007, 2008 and 2009 ... before joining the Silver and Black spent two seasons (2012-14) as the head coach of the CSKA Moscow in the Russian League, his second stint with the team ... led CSKA to the Russian Championship and the Euroleague Final Four both seasons ... served as a coaching consultant for the L.A. Lakers in 2011-12 ... prior to making the move to the NBA, spent four seasons (2005-2009) at the helm of CSKA Moscow where he led the team to two Euroleague Championships (2006, 2008) and four Russian SuperLeague titles (2006-2009) ... served as a coach in the Italian League for over 15 years ... earned two Euroleague Championships (1998 and 2001) as well as several Italian championships with Virtus Bologna, where he had two stints as head coach (1989-1993, 1997-2002) ... was at the helm of Benetton Treviso from 2002-2005, guiding the team to an Italian championship in 2003 ... a native of Catania, Italy ... served as head coach of the senior men's Italian national basketball team (1993-1997), where he led Italy to the silver medal at the 1997 European Championship ... in 2016 he returned as head coach of the Azzurri.

IME UDOKA ASSISTANT COACH



Enters his fifth season with the Spurs as an assistant coach ... served as the head coach of the Spurs Las Vegas Summer League squad in 2013 and 2014 ... spent three seasons as a player with the Silver and Black from 2007-09 and the 2010-11 campaign ... enjoyed a seven-year NBA career ... played for the L.A. Lakers in 2003-04, the New York Knicks in 2005-06, the Portland Trail Blazers in 2006-07 and the Sacramento Kings in 2009-10 ... went undrafted out of college ... spent time in the NBA Development League and played internationally in Spain and France ... was named to the All-NBA D-League First Team and was also the recipient of Jason Collier Sportsmanship Award in 2005-06 ... began his college career at Eastern Utah and spent a year at the University of San Francisco before finishing at Portland State ... late father was of Ibibio descent and was born in Nigeria ... played for the Nigerian National Team in multiple tournaments, including the 2005 African Championship, the 2006 FIBA World Championship, and the 2011 African Championship where he helped lead Nigeria to a bronze medal.

JAMES BORREGO ASSISTANT COACH



Is in his second stint on the Spurs bench ... spent seven seasons with the organization from 2003-10 ... began as an assistant video coordinator in the summer of 2003 and finished his tenure as an assistant coach ... prior to re-joining the Spurs in 2015 spent three seasons with the Orlando Magic as an assistant coach ... was named interim head coach midway during the 2014-15 season ... before joining the Magic spent two seasons as an assistant coach with the New Orleans Hornets (2010-12) ... has participated in the NBA's Basketball Without Borders program in both Tokyo, Japan and Buenos Aires, Argentina as well as NBA Camp Cuba in 2015... played collegiately at the University of San Diego from 1998-2001 ... began his coaching career at his alma mater, serving as an assistant from 2001-03 ... earned a bachelor's degree in English and a master's degree in leadership studies from USD ... born and raised in Albuquerque, N.M., he led Albuquerque Academy to a pair of state championships ... he and his wife, Megan, have a daughter, Grace, and two sons, Zachary and Nicholas.



CHIP ENGELLAND ASSISTANT COACH



In his 12th season as a Spurs assistant coach ... a sought after speaker, clinician and advisor on shooting technique for numerous NBA players including Steve Kerr, Grant Hill and Shane Battier ... served as a shooting consultant with the Pistons during the 1999-2000 season ... was director of player development for the Nuggets for two seasons before joining the Spurs ... served as a ball boy for John Wooden's 1975 NCAA Championship UCLA team ... in 1979 led Los Angeles in scoring while at Pacific Palisades High School ... lettered four seasons at Duke University ... team captain for Mike Krzyzewski's 1982-83 Blue Devil squad ... spent nine years playing professionally in the Philippines, Canada and the CBA ... in 1995 founded In-Net Corporation to establish his "Chip Shots" basketball camps to help players of all ages improve their shooting ... he and wife, Jessica, have two sons, Press and Path.

BECKY HAMMON ASSISTANT COACH



Enters her third season as an assistant coach with the Spurs ... has served as the head coach of the Spurs Las Vegas Summer League the past two summers ... guided the 2015 squad to the summer league championship ... retired following the 2014 WNBA season after a 16-year playing career ... played eight seasons for the San Antonio Stars (2007-14) and eight seasons for the New York Liberty (1999-2006) ... in WNBA history, ranks eighth in total points, third in three-point field goals made, fourth in assists, eighth in games played, 11th in total minutes, second in free-throw percentage, and 12th in free throws made and 15th in field goals made ... ended her career as the Stars all-time leader in assists, points per game and three-point field goals made ... selected as one of the WNBA's Top20@20, an honor given to the WNBA's 20 greatest and most influential players in the league's 20 year history ... named one of the WNBA's Top 15 Players of all time in July of 2011 ... voted to the All-WNBA First Team twice and to the All-WNBA Second Team on two occasions ... a six-time WNBA All-Star ... was the top vote-getter for the Stars All-Decade Team in 2012 ... in 2008, led the Stars to their only WNBA Finals appearance in franchise history ... played collegiately at Colorado State (1995-99) where she was a three-time All-American and the 1999 Naismith Award winner ... inducted into the Colorado Sports Hall of Fame in 2015.

WILL HARDY ASSISTANT COACH



Enters his seventh season with the Spurs, his first as an assistant coach ... served as the team's video coordinator the last three years ... during the past two summers has served as the head coach of the Spurs summer league team in Utah ... the Williams College graduate began his career in San Antonio as a basketball operations intern in 2010 before being promoted to assistant video coordinator in 2011 ... while at Williams College, he was a member of the Ephs basketball squad that finished 30-2 and second nationally in 2010 ... originally from Richmond, Va., he and his wife Spencer, a San Antonio native, were married in August of 2015.



R.C. BUFORD PRESIDENT OF SPORTS FRANCHISES



Named president of sports franchises for Spurs Sports and Entertainment in July of 2008 ... in this current position serves as the general manager of the Spurs while overseeing the sports administration for the other three teams in the SS&E family (the Austin Spurs, San Antonio Stars and the San Antonio Rampage) ... Buford started his coaching career at the University of Kansas in 1983 ... during each of his five seasons at Kansas, the Jayhawks participated in the NCAA Tournament ... was an assistant coach for the team that won the 1988 NCAA Championship as well as the 1985-86 squad that advanced to the Final Four ... made the move to the NBA in the summer of 1988 joining the Spurs as an assistant coach on Larry Brown's staff (other assistants on that staff included Gregg Popovich, Alvin Gentry and Ed Manning) ... spent four seasons as an assistant with the Spurs ... during that time San Antonio won back-to-back Midwest Division titles (1990 and 1991) ... joined the Los Angeles Clippers in the summer of 1992 as the first assistant for Coach Brown ... the Clippers posted a 41-41 record during the 1992-93 season and earned a spot in the 1993 Playoffs ... served as an assistant coach at the University of Florida during the 1993-94 season (as the team advanced to the Final Four for the first time in school history) ... returned to San Antonio in the summer of 1994 when Gregg Popovich hired him as the team's head scout ... in the summer of 1997 he became the Spurs director of scouting ... promoted to vice president/assistant general manager in the summer of 1999 ... was named the Spurs general manager in July of 2002 ... played collegiate basketball at Texas A&M University and Oklahoma State before receiving his degree from Friends University ... involved in the NBA Basketball Without Borders Africa camp ... In 2015, he became an Advisory board member for Fuqua/Coach K Center on Leadership & Ethics (COLE) at Duke University. serves on the Board of Directors of PeacePlayers International ... his wife, Beth, is a former player on the LPGA Tour ... they are both active with the Juvenile Diabetes Research Foundation ... they have a son, Chase, a daughter, C.C., in 2004 they welcomed Alexis Wangmene and in 2007 they welcomed Samer Jasser to their family ... Wangmene is from Cameroon and met the Bufords during the Basketball Without Borders program in Johannesburg ... Jassar is from Israel and was introduced to the Bufords through Peace Players International.

BRIAN WRIGHT ASSISTANT GENERAL MANAGER



Enters his first season with the Spurs ... spent the past two seasons as the Detroit Pistons assistant general manager ... before joining the Pistons spent eight seasons with the Orlando Magic, ascending to the role of director of college scouting in his final season ... began his career with the Magic as a summer intern in 2006 and was hired as the scouting coordinator prior to the 2006-07 season ... served as scouting manager and spent the 2012-13 season as the team scouting/player development manager ... attended graduate school at the University of Central Florida, earning an MBA and master's in sports business management from the DeVos Sports Business Management Program ... prior to his time at UCF, played basketball at La Sierra University in Riverside, Calif. ... was honored in 2003 and 2004 by the Riverside Sports Hall of Fame for outstanding achievement in those seasons ... is a co-author of two books in conjunction with the DeVos Sports Business Management Program ... the first being 100 Heroes People in Sports Who Make This a Better World and the second being an update to the first titled 150 Heroes ... a native of Silver Spring, Md., Wright and his wife, Cara, have one son.



MONTY WILLIAMS VICE PRESIDENT OF BASKETBALL OPERATIONS



Returns to San Antonio for his second stint with the Spurs ... got his start in coaching and the front office while serving as a coaching intern with the Silver and Black during the 2004-05 campaign after a nine-year playing career ... before spending last season as an assistant coach with the Oklahoma City Thunder, was head coach of the New Orleans Pelicans from 2010-2015, guiding the Pelicans to two playoff appearances ... before his time in New Orleans, spent five seasons as an assistant coach on the Portland Trail Blazers bench from 2005-10 ... in 2013, was named an assistant coach for the 2013-16 USA Basketball Men's National Team ... served on the coaching staff of Team USA Men's National Team that captured gold at the 2016 Olympic Games in Rio and the 2014 FIBA World Cup in Spain ... the 24th overall pick in the 1994 NBA Draft, averaged 6.3 points, 2.8 rebounds, 1.2 assists and 16.7 minutes in 456 games with New York, San Antonio, Denver, Orlando and Philadelphia ... was an honorable mention All-American at Notre Dame after averaging 22.4 points and 8.4 rebounds during his senior season ... earned his degree from Notre Dame's College of Arts and Letters, majoring in communications and theatre ... went to South Africa as part of the NBA's Basketball Without Borders program in September of 2011 and August 2013 ... active in the Fellowship of Christian Athletes and many other charities, he was involved with fellow NBA guard Charlie Ward in distributing shoes and athletic equipment to impoverished communities in South Africa.

ANDY BIRDSONG DIRECTOR OF PRO PLAYER PERSONEL/ AUSTIN SPURS GENERAL MANAGER



In his second stint in the Spurs front office ... spent the 2011-12 season with the Silver and Black as a basketball operations intern ... leads the pro personnel scouting efforts while assisting with strategic roster planning & day-to-day basketball operations as well as serving as general manager of the Austin Spurs ... prior to returning the Spurs in 2015 spent the three seasons with the Atlanta Hawks in the basketball operations department working alongside their general manager and head coach on all matters within basketball operations ... served as a graduate assistant coach at Florida State University from 2009-11 under Leonard Hamilton ... earned his master's degree in sports administration and management from FSU in 2011 ... was the head coach and director of the Minneapolis Redhawks AAU team from 2007-09, an AAU program he created ... earned a bachelor's degree in business administration from Bethel University in St. Paul, Minn. ... originally from Wayzata, Minn.

WILL SEVENING HEAD ATHLETIC TRAINER



In his 19th season as the Spurs head athletic trainer ... received his bachelor's degree in biology from the University of Wisconsin-LaCrosse in 1990 ... obtained a master's in sports medicine from the United States Sports Academy in 1992 ... served as the assistant athletic trainer/strength coach with the Indiana Pacers from 1994–98 ... a certified member of the National Athletic Trainers Association ... one of two athletic trainers for U.S.A. Basketball at the 2003 FIBA Olympic Qualifying Tournament ... in his fourth term as president of the NBATA Foundation Board ... he and wife Terri have four children, Allison, Benjamin, Emma and Liam ... enjoys traveling to baseball games and has seen games in approximately 60 minor and major league ballparks.





2015-16 TEAM STATS



SPURS 2015-16 OVERALL STATS

Through April 13 (67-15) SAN ANTONIO SPURS 2015-2016 REGULAR SEASON STATISTICS

			-F1	ELD G	OALS-	-3-	POINT	FG	-FRI	EE TH	IROWS-	R	EBOUNI	os								
PLAYER	G GS	MIN	FG	FGA	PCT	FG	FGA	PCT	FT	FTA	PCT	OFF	DEF	TOT	AST	PF	DQ	STL	TO	BLK	PTS	AVG
Leonard	72 72 2	380	551	1090	.506	129	291	.443	292	334	.874	95	398	493	186	133	0	128	105	71	1523	21.2
Aldridge	74 74 2	2261	536	1045	.513	0	16	.000	259	302	.858	176	456	632	110	151	0	38	99	81	1331	18.0
Parker	72 72 1	980	350	710	.493	27	65	.415	130	171	.760	17	159	176	379	114	0	54	131	11	857	11.9
Ginobili	58 0 1	134	197	435	.453	70	179	.391	91	112	.813	26	120	146	177	99	0	66	99	11	555	9.6
Martin (TOT)	55 13 1	.095	156	419	.372	49	136	.360	153	172	.890	14	96	110	58	83	0	26	54	3	514	9.3
Martin (SA)	16 1	261	30	85	.353	11	33	.333	28	30	.933	4	25	29	12	15	0	9	13	2	99	6.2
Duncan	61 60 1	.536	215	441	.488	0	2	.000	92	131	.702	115	332	447	163	125	0	47	90	78	522	8.6
Mills	81 3 1	662	260	612	.425	123	320	.384	47	58	.810	27	131	158	226	102	0	59	76	6	690	8.5
Green	79 79 2	062	211	561	.376		349	.332	34	46	.739	48	255	303	141	141	0	79	75	64	572	7.2
West	78 19 1	404	244	448	.545	3	7	.429	63	80	.788	72	237	309	143	142	1	44	68	55	554	7.1
Diaw	76 4 1	.386	202	383	.527	25	69	.362	56	76	.737	58	175	233	176	102	0	26	97	21	485	6.4
Simmons	55 2	813	122	242	.504	18	47	.383	69	92	.750	16	80	96	58	103	0	24	53	5	331	6.0
Marjanovic	54 4	508	105	174	.603	0	0		87	114	.763	73	121	194	21	54	0	12	29	23	297	5.5
Anderson	78 11 1	245	138	295	.468	12	37	.324	62	83	.747	25	219	244	123	97	0	60	59	29	350	4.5
Miller (TOT)	39 4	461	59	106	.557	2	8	.250	24	32	.750	12	39	51	87	46	0	16	37	0	144	3.7
Miller (SA)	13 4	181	23	48	.479	1	4	.250	9	13	.692	6	21	27	29	14	0	7	12	0	56	4.3
Butler	46 0	432	49	104	.471	15	49	.306	11	16	.688	3	53	56	24	11	0	13	8	23	124	2.7
Bonner	30 2	206	29	57	.509	15	34	.441	3	4	.750	3	24	27	9	16	0	6	3	1	76	2.5
McCallum	31 3	256	27	67	.403	5	16	.313	9	10	.900	6	25	31	33	14	0	5	11	4	68	2.2
SPURS	82 - 19	705 3	3289	6797	.484	570	1518	.375	1342 1	L672	.803	770	2831	3601	2010	1433	1	677	1071	485	8490	103.5
OPPONENTS	82 - 19	705 2	2928	6709	.436	541	1634	.331	1221 1	L611	.758	747	2576	3323	1707	1597	3	592	1214	317	7618	92.9
					_																	
DI AVED				HIGH					ERAGE							R HIGHS					IIS SEA	-
PLAYER	MIN RE	B AST	ST	TO BL	PTS	MIN	REB	AS	T S	STL	TO	BLK	PTS	3	FG	FGA	FT	FT	A F	REB	AST	PTS
Leonard	MIN RE 40 1	EB AST	st 5	TO BL 4 5	PTS 33	MIN 33.0	REB	AS 2.	T 5	STL . 78	TO 1.5	0.99	21.2	2	FG 13C	FGA 24C	FT	FT .	a f 5C	16	AST 7T	PTS 33C
Leonard Aldridge	MIN RE 40 1 38 1	EB AST .4 7	ST 5 4	TO BL 4 5 5 5	PTS 33 36	MIN 33.0 30.6	REB 6.8 8.5	2. 1.	T 8	3 TL . 78 . 51	TO 1.5 1.3	0.99	21.2	3 2	FG 13C 17	FGA 24C 31	FT 120	FT .	A F 5C 9	16 25	7T 8	PTS 33C 44
Leonard Aldridge Parker	MIN RE 40 1 38 1 37	EB AST 4 7 .9 5 8 16	ST 5 4 4 4	TO BL 4 5 5 5 5 2	PTS 33 36 31	MIN 33.0 30.6 27.5	REB 6.8 8.5 2.4	2. 1. 5.	T S 6 1. 5 0. 3 0.	5 TL . 78 . 51 . 75	TO 1.5 1.3 1.8	0.99 1.09 0.15	21.2 18.0 11.9	S 2 0	FG 13C 17 22	FGA 24C 31 36	FT 120 16 14	FT.	A F 5C 9 7	16 25 12	7T 8 17	PTS 33C 44 55
Leonard Aldridge Parker Ginobili	MIN RE 40 1 38 1 37 29	EB AST 4 7 .9 5 8 16	ST 5 5 4 5 4 5 5	TO BL 4 5 5 5 5 2 4 2	PTS 33 36 31 22	MIN 33.0 30.6 27.5 19.6	8.5 2.4 2.5	2. 1. 5.	6 1. 5 0. 3 0. 1 1.	. 78 . 51 . 75 . 14	1.5 1.3 1.8 1.7	0.99 1.09 0.15 0.19	21.2 18.0 11.9	2 0 9	FG 13C 17 22 16	FGA 24C 31 36 27	FT 120 16 14 18	FT. 1 1 1 1	A F 5C 9 7	16 25 12 15	7T 8 17 15	33C 44 55 48
Leonard Aldridge Parker Ginobili Martin (TOT)	MIN RE 40 1 38 1 37 29 41	EB AST .4 7 .9 5 8 16 8 8	ST 7	TO BL 4 5 5 5 6 2 4 2 6 1	PTS 33 36 31 22 37	MIN 33.0 30.6 27.5 19.6	REB 6.8 8.5 2.4 2.5	2. 1. 5. 3.	T \$ 6 1. 5 0. 3 0. 1 1. 1 0.	. 78 . 51 . 75 . 14 . 47	TO 1.5 1.3 1.8 1.7	0.99 1.09 0.15 0.19 0.05	21.2 18.0 11.9 9.0 9.3	2 0 9 6 3	FG 13C 17 22	FGA 24C 31 36	FT 120 16 14	FT. 1 1 1 1	A F 5C 9 7	16 25 12	7T 8 17	PTS 33C 44 55
Leonard Aldridge Parker Ginobili Martin (TOT) Martin (SA)	MIN RE 40 1 38 1 37 29 41 34	2B AST 4 7 9 5 8 16 8 8 7 6 6 4	ST 7	TO BL 4 5 5 5 5 2 4 2 6 1 3 1	PTS 33 36 31 22 37 17	MIN 33.0 30.6 27.5 19.6 19.9 16.3	REB 6.8 8.5 2.4 2.5 2.0	2. 1. 5. 3.	T S 6 1. 5 0. 3 0. 1 1. 1 0. 8 0.	. 78 . 51 . 75 . 14 . 47	1.5 1.3 1.8 1.7 1.0	0.99 1.09 0.15 0.19 0.05 0.13	21.2 18.0 11.9 9.0 9.3	5 2 0 9 6 3 2	FG 13C 17 22 16 14T	FGA 24C 31 36 27 31	120 16 14 18 23	FT. 1 1 1 1 2	A F 5C 9 7 9 6	16 25 12 15	7T 8 17 15 9	PTS 33C 44 55 48 50
Leonard Aldridge Parker Ginobili Martin (TOT) Martin (SA) Duncan	MIN RE 40 1 38 1 37 29 41 34 36 1	EB AST 4 7 9 5 8 16 8 8 7 6 6 4 8 7	7 ST 7 5 4 4 5 4 5 5 2 1 2 7 4	TO BL 4 5 5 5 2 4 2 6 1 3 1 4 6	PTS 33 36 31 22 37 17 21	MIN 33.0 30.6 27.5 19.6 19.9 16.3 25.2	REB 6.8 8.5 2.4 2.5 2.0 1.8 7.3	AS 2. 1. 5. 3. 1. 0. 2.	T 8 6 1. 5 0. 3 0. 1 1. 1 0. 8 0. 7 0.	.78 .51 .75 .14 .47 .56	TO 1.5 1.3 1.8 1.7 1.0 0.8 1.5	0.99 1.09 0.15 0.19 0.05 0.13 1.28	21.2 18.0 11.9 9.0 9.3 6.2 8.0	5 2 2 3 6 3 3 2	FG 13C 17 22 16 14T	FGA 24C 31 36 27 31 34	FT 120 16 14 18 23	FT. 1 1 1 2	A F 5C 9 7 9 6	16 25 12 15 12	7T 8 17 15 9	PTS 33C 44 55 48 50
Leonard Aldridge Parker Ginobili Martin (TOT) Martin (SA) Duncan Mills	MIN RE 40 1 38 1 37 29 41 34 36 1 31	EB AST .4	7 ST 7 5 4 4 5 4 5 2 4 2 7 4 4 3 4	TO BL 4 5 5 5 2 4 2 6 1 3 1 4 6 3 1	PTS 33 36 31 22 37 17 21 22	MIN 33.0 30.6 27.5 19.6 19.9 16.3 25.2 20.5	REB 6.8 8.5 2.4 2.5 2.0 1.8 7.3 2.0	AS 2. 1. 5. 3. 1. 0. 2. 2.	T 8 6 1. 5 0. 3 0. 1 1. 1 0. 8 0. 7 0. 8 0.	.78 .51 .75 .14 .47 .56 .77	TO 1.5 1.3 1.8 1.7 1.0 0.8 1.5	0.99 1.09 0.15 0.19 0.05 0.13 1.28 0.07	21.2 18.0 11.9 9.0 9.3 6.2 8.0	2 2 3 9 6 3 2 6 5	FG 13C 17 22 16 14T	FGA 24C 31 36 27 31 34 26	120 16 14 18 23	FT 1 1 1 1 2 2	A F 5C 9 7 9 6 4	16 25 12 15 12 27	7T 8 17 15 9 11 12	9TS 33C 44 55 48 50 53 34
Leonard Aldridge Parker Ginobili Martin (TOT) Martin (SA) Duncan Mills Green	MIN RE 40 1 38 1 37 29 41 34 36 1 31	EB AST 4	7 ST	TO BL 4 5 5 5 5 2 4 2 6 1 3 1 4 6 3 1 4 4	PTS 33 36 31 22 37 17 21 22 18	MIN 33.0 30.6 27.5 19.6 19.9 16.3 25.2 20.5 26.1	REB 6.8 8.5 2.4 2.5 2.0 1.8 7.3 2.0 3.8	AS 2. 1. 5. 3. 1. 0. 2. 2. 1.	T	.78 .51 .75 .14 .47 .56 .77	TO 1.5 1.3 1.8 1.7 1.0 0.8 1.5 0.9	0.99 1.09 0.15 0.19 0.05 0.13 1.28 0.07 0.81	21.2 18.0 11.9 9.6 9.3 6.2 8.9	5 2 2 3 6 3 2 6 5 5 2	FG 13C 17 22 16 14T 19 14 12	FGA 24C 31 36 27 31 34 26 21	120 16 14 18 23 17 8	FT. 1 1 1 2 2 2 1	A F 5C 9 7 9 6 4 9	REB 16 25 12 15 12 27 10 12	7T 8 17 15 9 11 12	33C 44 55 48 50 53 34 33
Leonard Aldridge Parker Ginobili Martin (TOT) Martin (SA) Duncan Mills Green West	MIN RE 40 1 38 1 37 29 41 34 36 1 31 39 32 1	EB AST 4 7 9 5 8 16 8 8 7 6 6 4 8 7 8 5 8 5 7 8 8 5 8 5	7 ST 7 5 4 4 5 4 5 4 7 3	TO BL 4 5 5 5 5 2 4 2 6 1 3 1 4 6 3 1 4 4 3 5	PTS 33 36 31 22 37 17 21 22 18 18	MIN 33.0 30.6 27.5 19.6 19.9 16.3 25.2 20.5 26.1 18.0	REB 6.8 8.5 2.4 2.5 2.0 1.8 7.3 2.0 3.8 4.0	AS 2. 1. 5. 3. 1. 0. 2. 2. 1. 1.	T S S S S S S S S S S S S S S S S S S S	.78 .51 .75 .14 .47 .56 .77 .73	TO 1.5 1.3 1.8 1.7 1.0 0.8 1.5 0.9 0.9	0.99 1.09 0.15 0.19 0.05 0.13 1.28 0.07 0.81 0.71	21.2 18.0 11.9 9.0 6.2 8.9 7.2	5 2 2 3 6 3 2 6 5 5	FG 13C 17 22 16 14T 19 14 12 18	FGA 24C 31 36 27 31 34 26 21 30	120 16 14 18 23 17 8 9	FT. 1 1 1 2 2 2 1 1	A F 55C 9 7 9 6 4 9 0 5	25 12 15 12 27 10 12 20	7T 8 17 15 9 11 12 7 10	9TS 33C 44 55 48 50 53 34 33 44
Leonard Aldridge Parker Ginobili Martin (TOT) Martin (SA) Duncan Mills Green West Diaw	MIN RE 40 1 38 1 37 29 41 34 36 1 31 39 32 1 35	EB AST 4 7 9 5 8 16 8 8 7 6 6 4 8 7 8 5 8 5 7 8 8 5 8 5	7 ST 7 5 4 5 4 5 4 5 2 1 2 7 4 8 4 4 7 3 7 2	TO BL 4 5 5 5 5 2 4 2 6 1 3 1 4 6 3 1 4 4 3 5 6 3	PTS 33 36 31 22 37 17 21 22 18 18 20	MIN 33.0 30.6 27.5 19.6 19.9 16.3 25.2 20.5 26.1 18.0 18.2	REB 6.8 8.5 2.4 2.5 2.0 1.8 7.3 2.0 3.8 4.0	AS 2. 1. 5. 3. 1. 0. 2. 2. 1. 1. 2.	T \$1.00	.78 .78 .51 .75 .14 .47 .56 .77 .73 .00	1.5 1.3 1.8 1.7 1.0 0.8 1.5 0.9 0.9 0.9	0.99 1.09 0.15 0.19 0.05 0.13 1.28 0.07 0.81 0.71	21.2 18.0 11.9 9.6 6.2 8.8 7.2 6.4	5 2 2 2 3 3 3 2 6 5 5 2 1 4	FG 13C 17 22 16 14T 19 14 12 18 15	FGA 24C 31 36 27 31 34 26 21 30 24	120 16 14 18 23 17 8 9 13 10	FT. 1 1 1 2 2 2 1 1 1 1 1	A F 55C 9 7 9 6 4 9 0 5 5 0	25 12 15 12 27 10 12 20 16	7T 8 17 15 9 11 12 7 10	9TS 33C 44 55 48 50 53 34 33 44 31
Leonard Aldridge Parker Ginobili Martin (TOT) Martin (SA) Duncan Mills Green West Diaw Simmons	MIN RE 40 1 38 1 37 29 41 34 36 1 31 39 32 1 35 35	EB ASI 14 7 5 8 16 8 8 8 7 66 44 8 7 8 8 5 8 5 7 8 7 8	F ST 7 5 4 5 5 4 5 5 2 1 2 7 4 1 3 4 4 7 3 7 2 1 2	TO BL 4 5 5 5 5 2 4 2 6 1 3 1 4 6 3 1 4 4 3 5 6 3 5 1	PTS 33 36 31 22 37 17 21 22 18 18 20 19	MIN 33.0 30.6 27.5 19.6 19.9 16.3 25.2 20.5 26.1 18.0 18.2 14.8	REB 6.8 8.5 2.4 2.5 2.0 1.8 7.3 2.0 3.8 4.0 3.1	AS 2. 1. 5. 5. 3. 1. 0. 2. 2. 1. 1. 2. 1.	T \$1.00	.78 .78 .51 .75 .14 .47 .56 .77 .73 .00 .56	1.5 1.3 1.8 1.7 1.0 0.8 1.5 0.9 0.9 0.9	0.99 1.09 0.15 0.19 0.05 0.13 1.28 0.07 0.81 0.71 0.28 0.09	21.2 18.0 11.9 9.0 6.2 8.9 7.2 6.4 6.6	5 2 2 2 6 3 3 2 2 6 5 5 2 1 1	FG 13C 17 22 16 14T 19 14 12 18 15 7C	FGA 24C 31 36 27 31 34 26 21 30 24 14C	FT 120 16 14 18 23 17 8 9 13 10 60	FT. 1 1 1 2 2 2 1 1 1 1 1 1 1 1 1 1 1 1 1	5C 9 7 9 6 4 9 0 5 0 9 0	25 12 15 12 27 10 12 20 16 7C	7T 8 17 15 9 11 12 7 10 16 4C	9TS 33C 44 55 48 50 53 34 33 44 31 19C
Leonard Aldridge Parker Ginobili Martin (TOT) Martin (SA) Duncan Mills Green West Diaw Simmons Marjanovic	MIN RE 40 1 38 1 37 29 41 34 36 1 31 39 32 1 35 35 37 1	EB ASI 4 7 5 8 16 8 8 7 6 4 8 7 8 8 5 7 8 5 8 7 8 8 3 7 8 3 7 8 3 7 8 4 3 7 8 4 3 7 8 5 7 8 6 7 8 7 8 8 7 8 7 8 8 7 8 7 8 8 7 8 8 7 8 8 7 8 7 8 8 7 8 7 8 8 7 8 7 8 8 7 8 8 7 8 7 8 7 8 8 7 8 8 7 8 7 8 8 7 8 7 8 8 7 8 8 7 8 7 8 8 7 8 8 7 8 8 7 8 8 7 8 8 8 7 8 8 8 7 8 8 8 7 8 8 8 8 7 8 8 8 8 7 8 8 8 8 8 7 8	7 ST 7 5 4 5 5 4 5 5 2 1 2 7 4 4 7 3 7 2 1 2 2 2	TO BL 4 5 5 5 2 4 2 6 1 3 1 4 6 3 1 4 4 3 5 6 3 5 1 2 4	PTS 33 36 31 22 37 17 21 22 18 18 20 19 22	MIN 33.0 30.6 27.5 19.6 19.9 16.3 25.2 20.5 26.1 18.0 18.2 14.8 9.4	REB 6.8 8.5 2.4 2.5 2.0 1.8 7.3 2.0 3.8 4.0 3.1 1.7	AS 2. 1. 5. 3. 1. 0. 2. 2. 1. 1. 2. 1. 0. 0. 0.	## SECOND SECOND	5TL .78 .51 .75 .14 .47 .56 .77 .73 .00 .56 .34 .44	1.5 1.3 1.8 1.7 1.0 0.8 1.5 0.9 0.9 0.9 1.3 1.0 0.5	0.99 1.09 0.15 0.19 0.05 0.13 1.28 0.07 0.81 0.71 0.28 0.09	21.2 18.0 11.9 9.0 6.2 8.0 8.5 7.2 6.4 6.0	5 2 2 2 3 3 3 2 6 5 5 2 1 1 4 0 0 5 5 5 5 5 5 5 5 5 5 5 5 5 5 5 5 5	FG 13C 17 22 16 14T 19 14 12 18 15 7C 9C	FGA 24C 31 36 27 31 34 26 21 30 24 14C 12C	FT 120 16 14 18 23 17 8 9 13 10 60 80	FT. 1 1 1 2 2 2 1 1 1 1 1 2 C C C C C C C C	A F 5C 9 7 9 6 4 9 0 5 0 9 0 8 8 8	25 12 15 12 27 10 12 20 16 7C	7T 8 17 15 9 11 12 7 10 16 4C 2C	9TS 33C 44 55 48 50 53 34 33 44 31 19C 22C
Leonard Aldridge Parker Ginobili Martin (TOT) Martin (SA) Duncan Mills Green West Diaw Simmons Marjanovic Anderson	MIN RE 40 1 38 1 37 29 41 34 36 1 31 39 32 1 35 37 1 36 1	EB AST	F ST	TO BL 4 5 5 5 2 4 2 6 1 3 1 4 6 3 1 4 4 3 5 6 3 5 1 2 4 4 2	PTS 33 36 31 22 37 17 21 22 18 18 20 19 22 15	MIN 33.0 30.6 27.5 19.6 19.9 16.3 25.2 20.5 26.1 18.0 18.2 14.8 9.4	REB 6.8 8.5 2.4 2.5 2.0 1.8 7.3 2.0 3.8 4.0 3.1 1.7 3.6 3.1	AS 2. 1. 5. 3. 1. 0. 2. 2. 1. 1. 2. 1. 0. 1. 1. 1. 1. 1. 1. 1. 1. 1. 1. 1. 1. 1.	## SECOND SECOND	5TL .78 .51 .75 .14 .47 .56 .77 .73 .00 .56 .34 .44 .22	1.5 1.3 1.8 1.7 1.0 0.8 1.5 0.9 0.9 0.9 1.3 1.0 0.5 0.8	0.99 1.09 0.15 0.19 0.05 0.13 1.28 0.07 0.81 0.71 0.28 0.09 0.43 0.37	21.2 18.0 11.9 9.6 6.2 8.9 7.2 6.4 6.0 4.9	5 2 2 2 3 3 3 2 2 5 5 5 5 5 5 5 5 5 5 5	FG 13C 17 22 16 14T 19 14 12 18 15 7C 9C 7C	FGA 24C 31 36 27 31 34 26 21 30 24 14C 12C 14C	FT 120 16 14 18 23 17 8 9 13 10 60 80 40	FT 1 1 1 1 2 2 2 1 1 1 1 C C C C C C C C C	55C 97 99 64 90 50 90 80 5T	25 12 15 12 27 10 12 20 16 7C 13C 11C	7T 8 17 15 9 11 12 7 10 16 4C 2C 7C	33C 44 55 48 50 53 34 33 44 31 19C 22C 15T
Leonard Aldridge Parker Ginobili Martin (TOT) Martin (SA) Duncan Mills Green West Diaw Simmons Marjanovic Anderson Miller (TOT)	MTN RE 40 1 38 1 37 29 41 34 36 1 31 39 32 1 35 35 37 1 36 1 34	EB AST	F ST	TO BL 4 5 5 5 5 2 4 2 6 1 3 1 4 6 6 3 1 4 4 3 5 6 3 5 1 2 4 4 2 4 0	PTS 33 36 31 22 37 17 21 22 18 18 20 19 22 15 13	MIN 33.0 30.6 27.5 19.9 16.3 25.2 20.5 26.1 18.0 18.2 14.8 9.4 16.0 11.8	REB 6.8 8.5 2.4 2.5 2.0 1.8 7.3 2.0 3.8 4.0 3.1 1.7 3.6 3.1	AS 2. 1. 5. 3. 1. 0. 2. 2. 1. 1. 2. 1. 0. 1. 2. 2. 1. 2. 2. 1. 2. 2. 1. 2. 2. 2. 1. 2. 2. 2. 2. 2. 2. 2. 2. 2. 2. 2. 2. 2.	\$\begin{array}{cccccccccccccccccccccccccccccccccccc	5TL .78 .51 .75 .14 .47 .56 .77 .73 .00 .56 .34 .44 .22 .77	1.5 1.3 1.8 1.7 1.0 0.8 1.5 0.9 0.9 0.9 1.3 1.0 0.5 0.8	0.99 1.09 0.15 0.19 0.05 0.13 1.28 0.07 0.81 0.71 0.28 0.09 0.43 0.37	21.2 18.0 11.9 9.0 6.2 8.0 8.5 7.2 6.0 6.0 5.3	5 2 2 3 3 3 2 6 5 5 2 1 1 4 7	FG 13C 17 22 16 14T 19 14 12 18 15 7C 9C	FGA 24C 31 36 27 31 34 26 21 30 24 14C 12C	FT 120 16 14 18 23 17 8 9 13 10 60 80	FT 1 1 1 1 2 2 2 1 1 1 1 C C C C C C C C C	A F 5C 9 7 9 6 4 9 0 5 0 9 0 8 8 8	25 12 15 12 27 10 12 20 16 7C	7T 8 17 15 9 11 12 7 10 16 4C 2C	9TS 33C 44 55 48 50 53 34 33 44 31 19C 22C
Leonard Aldridge Parker Ginobili Martin (TOT) Martin (SA) Duncan Mills Green West Diaw Simmons Marjanovic Anderson Miller (TOT) Miller (SA)	MTN RE 40 1 38 1 37 29 41 34 36 1 31 39 32 1 35 35 37 1 36 1 34 28	EB AST 16 8 8 7 6 8 7 8 8 5 3 7 4 4 3 3 2 5 1 8 8 8 8 8 8 8 8 8 8 8 8 8 8 8 8 8 8	F ST 7 5 4 4 5 5 4 4 5 5 4 4 7 3 7 2 2 2 7 5 3 3 5 3	TO BL 4 5 5 5 6 2 4 2 6 1 3 1 4 6 6 3 1 4 4 3 5 6 3 5 5 1 2 4 4 2 2 4 0 0 3 0	PTS 33 36 31 22 37 17 21 22 18 18 20 19 22 15 13 13	MIN 33.0 30.6 27.5 19.9 16.3 25.2 20.5 26.1 18.0 18.2 14.8 9.4 16.0 11.8	REB 6.8 8.5 2.4 2.5 2.0 1.8 7.3 2.0 3.8 4.0 3.1 1.7 3.6 3.1 1.3	AS 2. 1. 5. 3. 3. 1. 0. 2. 2. 1. 1. 2. 2. 1. 1. 2. 2. 2. 2. 2. 2. 2. 2. 2. 2. 2. 2. 2.	\$\begin{array}{cccccccccccccccccccccccccccccccccccc	5TL .78 .51 .75 .14 .47 .56 .77 .73 .00 .56 .34 .44 .22 .77 .41	1.5 1.3 1.8 1.7 1.0 0.8 1.5 0.9 0.9 0.9 1.3 1.0 0.5 0.8	0.99 1.09 0.15 0.19 0.05 0.13 1.28 0.07 0.81 0.71 0.28 0.09 0.43 0.37 0.00	21.2 18.0 11.9 9.0 6.2 8.0 8.5 7.2 6.0 6.0 4.3 3.7	5 2 2 3 3 3 2 6 5 5 2 1 4 4 0 5 5 7 7 3	FG 13C 17 22 16 14T 19 14 12 18 15 7C 9C 7C 22	FGA 24C 31 36 27 31 34 26 21 30 24 14C 12C 14C 31	FT 120 16 14 18 23 17 8 9 13 10 60 80 40 16	FT 1 1 1 1 2 2 2 1 1 1 1 1 1 1 1 1 1 1 1	A F 5C 9 7 9 6 4 9 0 5 0 9 C 8 C 7 7	25 12 15 12 27 10 12 20 16 7C 13C 11C	7T 8 17 15 9 11 12 7 10 16 4C 2C 7C 22	33C 44 55 48 50 53 34 33 44 31 19C 22C 15T 52
Leonard Aldridge Parker Ginobili Martin (TOT) Martin (SA) Duncan Mills Green West Diaw Simmons Marjanovic Anderson Miller (TOT) Miller (SA) Butler	MIN RE 40 1 38 1 37 29 41 34 36 1 31 39 32 1 35 35 37 1 36 1 34 28 27	EB AST 16	**************************************	TO BL 4 5 5 5 2 4 2 6 1 3 1 4 4 3 5 6 3 5 1 2 4 4 2 4 2 3 0 1 2	PTS 33 36 31 22 37 17 21 22 18 18 20 19 22 15 13 13 12	MIN 33.0 30.6 27.5 19.6 19.9 16.3 25.2 20.5 26.1 18.0 18.2 14.8 9.4 16.0 11.8 13.9 9.4	REB 6.8 8.5 2.4 2.5 2.0 1.8 7.3 2.0 3.8 4.0 3.1 1.7 3.6 3.1 1.3 2.1	AS 2. 1. 5. 3. 3. 1. 0. 2. 2. 1. 1. 2. 2. 2. 2. 2. 2. 2. 0. 0.	\$\begin{array}{cccccccccccccccccccccccccccccccccccc	5TL .78 .51 .75 .14 .47 .56 .77 .73 .00 .56 .34 .44 .22 .77 .41 .54	1.5 1.3 1.8 1.7 1.0 0.8 1.5 0.9 0.9 1.3 1.0 0.5 0.9 0.9	0.99 1.09 0.15 0.19 0.05 0.13 1.28 0.07 0.81 0.71 0.28 0.09 0.43 0.37 0.00 0.00	21.2 18.0 11.9 9.6 8.0 8.9 7.2 7.2 6.0 5.9 4.9 4.3	\$ 2 2 0 0 9 9 6 6 6 5 5 2 2 1 4 4 4 0 0 5 5 5 7 7 3 3 7 7	FG 13C 17 22 16 14T 19 14 12 18 15 7C 9C 7C 22	FGA 24C 31 36 27 31 34 26 21 30 24 14C 12C 14C 31 24	FT 120 166 14 18 23 17 8 9 13 10 66 80 40 16 8	FT 1 1 1 2 2 2 1 1 1 1 1 1 1 1 1 1 1 1 1	A F 5C 9 7 9 6 4 9 0 5 0 9 C 8 C 7 7 0	25 12 15 12 27 10 12 20 16 7C 13C 11C 12	7T 8 17 15 9 11 12 7 10 16 4C 2C 7C 22 6	33C 44 55 48 50 53 34 33 44 31 19C 22C 15T 52
Leonard Aldridge Parker Ginobili Martin (TOT) Martin (SA) Duncan Mills Green West Diaw Simmons Marjanovic Anderson Miller (TOT) Miller (SA) Butler Bonner	MIN RE 40 1 38 1 37 29 41 34 36 1 31 39 32 1 35 35 37 1 36 1 34 28 27 24	EB AST 4 7 9 5 8 16 8 8 7 6 6 4 4 8 7 7 8 8 5 3 7 8 8 7 4 4 3 3 2 2 3 1 1 7 8 8 8 6 6 5 5 3 3	**************************************	## TO BL 4	PTS 33 36 31 22 37 17 21 22 18 20 19 22 15 13 13 12 10	MIN 33.0 30.6 27.5 19.6 19.9 16.3 25.2 20.5 26.1 18.0 18.2 14.8 9.4 16.9	REB 6.8 8.5 2.4 2.5 2.0 1.8 7.3 2.0 3.1 1.7 3.6 3.1 1.3 2.1 1.2 0.9	AS 2. 1. 5. 3. 1. 0. 0. 2. 2. 2. 1. 1. 2. 1. 2. 1. 2. 2. 2. 2. 2. 2. 2. 0. 0. 0. 0. 0.	\$\begin{array}{cccccccccccccccccccccccccccccccccccc	78 78 78 78 79 79 79 79 79 79 79 79 79 79 79 79 79	1.5 1.3 1.8 1.7 1.0 0.8 1.5 0.9 0.9 0.9 1.3 1.0 0.5 0.8 0.9 0.9	0.99 1.09 0.15 0.19 0.05 0.13 1.28 0.07 0.81 0.71 0.28 0.09 0.43 0.37 0.00 0.00	21.2 18.0 11.9 9.6 8.0 8.9 7.2 6.0 6.0 5.8 4.3 4.3 2.3	55 22 20 30 30 30 30 30 30 30 30 30 30 30 30 30	FG 13C 17 22 16 14T 19 14 12 18 15 7C 9C 7C 22	FGA 24C 31 36 27 31 34 26 21 30 24 14C 12C 14C 31 24 17	FT 12C 166 14 18 23 17 8 9 13 10 6C 86 4 16 8 8	FT. 2 1 1 2 2 2 1 1 1 1 2 2 2 1 1 1 1 1 1	A F 5C 9 7 9 6 4 9 0 5 0 9 0 5 7 0 8 8 7 7	25 12 15 12 27 10 12 20 16 7C 13C 11C 12	7T 8 17 15 9 11 12 7 10 16 4C 2C 7C 22 6 5	33C 44 55 48 50 53 34 33 44 31 19C 22C 15T 52 33 28
Leonard Aldridge Parker Ginobili Martin (TOT) Martin (SA) Duncan Mills Green West Diaw Simmons Marjanovic Anderson Miller (TOT) Miller (SA) Butler Bonner McCallum	MIN RE 40 1 38 1 37 29 41 34 36 1 31 39 32 1 35 35 37 1 36 1 34 28 27 24 29	EB AST 4 7 8 8 8 7 4 4 8 7 7 8 8 8 6 5 5 5 5 5 5 5 5 5 5 5 5 5 5 5 5	ST S	## TO BL 4	PTS 33 36 31 22 37 17 21 22 18 18 20 19 22 15 13 13 12 10 11	MIN 33.0 30.6 27.5 19.6 19.9 16.3 25.2 20.5 26.1 18.0 18.2 14.8 9.4 16.0 11.8 13.9 9.4 6.9 8.3	REB 6.8 8.5 2.4 2.5 2.0 1.8 7.3 2.0 3.8 4.0 3.1 1.7 3.6 3.1 1.3 2.1	AS 2. 1. 5. 3. 1. 0. 2. 2. 1. 1. 2. 1. 2. 1. 2. 2. 2. 2. 2. 1. 1. 2. 2. 2. 2. 2. 2. 2. 2. 2. 2. 2. 2. 2.	\$\begin{array}{cccccccccccccccccccccccccccccccccccc	78	1.5 1.3 1.8 1.7 1.0 0.8 1.5 0.9 0.9 0.9 0.9 0.5 0.8 0.5 0.5 0.5 0.8	0.99 1.09 0.15 0.19 0.05 0.13 1.28 0.07 0.81 0.71 0.28 0.09 0.43 0.37 0.00 0.50 0.03	21.2 18.0 9.0 9.3 8.0 8.0 7.2 7.2 6.0 6.0 4.3 3.7 4.3 2.3 2.3	3 3 2 2 2 2 2 2 2 2 2 2 2 2 2 2 2 2 2 2	FG 13C 17 22 16 14T 19 14 12 18 15 7C 9C 7C 22	FGA 24C 31 36 27 31 34 26 21 30 24 14C 12C 14C 31 24 17 22	FT 120 16 14 18 23 17 8 9 13 10 60 80 40 16 8 8 8 5	FT 1 1 1 1 1 1 2 2 2 2 2 1 1 1 1 1 1 2 2 2 2 1	A FF SC 9 9 7 9 9 6 4 9 9 0 5 5 0 9 9 C 5 5 T 7 0 8 8 9	25 16 25 12 15 12 27 10 12 20 16 7C 13C 11C 12 11 17 9	7T 8 17 15 9 11 12 7 10 16 4C 2C 7C 22 6 5 10	33C 44 55 48 50 53 34 33 44 31 19C 22C 15T 52 33 28 27
Leonard Aldridge Parker Ginobili Martin (TOT) Martin (SA) Duncan Mills Green West Diaw Simmons Marjanovic Anderson Miller (TOT) Miller (SA) Butler Bonner	MTN RE 40 1 38 1 37 29 41 34 36 1 31 39 32 1 35 35 37 1 36 1 34 28 27 24 29 265 5	EB AST 4 7 9 5 8 1 6 8 7 6 6 8 7 8 8 5 7 8 8 5 7 8 8 8 8 7 7 8 8 8 8	ST S	## TO BL 4	PTS 33 36 31 22 37 17 21 22 18 18 20 19 22 15 13 13 12 10 11	MIN 33.0 30.6 27.5 19.6 19.9 16.3 25.2 20.5 26.1 18.0 18.2 14.8 9.4 16.9	REB 6.8 8.5 2.4 2.5 2.0 1.8 7.3 2.0 3.8 4.0 3.1 1.7 7.3 6.3 1.1 1.3 2.1 1.2 0.9 9.1 0.0 43.9	AS 2. 1. 5. 3. 3. 3. 4. 10. 10. 10. 10. 10. 10. 10. 10. 10. 10	## ## ## ## ## ## ## ## ## ## ## ## ##	78	1.5 1.3 1.8 1.7 1.0 0.8 1.5 0.9 0.9 0.9 1.3 1.0 0.5 0.8 0.9 0.9	0.99 1.09 0.15 0.19 0.05 0.13 1.28 0.07 0.81 0.71 0.28 0.09 0.43 0.37 0.00 0.00	21.2 18.0 9.0 9.3 8.0 8.0 7.2 7.2 6.4 4.3 3.7 4.2 2.2	3 3 2 2 2 2 2 2 2 2 2 2 2 2 2 2 2 2 2 2	FG 13C 17 22 16 14T 19 14 12 18 15 7C 9C 7C 22	FGA 24C 31 36 27 31 34 26 21 30 24 14C 12C 14C 31 24 17	FT 12C 166 14 18 23 17 8 9 13 10 6C 86 4 16 8 8	FT. 2 1 1 2 2 2 1 1 1 1 2 2 2 1 1 1 1 1 1	A F F F F F F F F F F F F F F F F F F F	25 12 15 12 27 10 12 20 16 7C 13C 11C 12	7T 8 17 15 9 11 12 7 10 16 4C 2C 7C 22 6 5	33C 44 55 48 50 53 34 33 44 31 19C 22C 15T 52 33 28



SPURS 2015-16 MISC. STATS

INCLUDES GAMES OF WEDNESDAY, APRIL 13, 2016 SAN ANTONIO SPURS / MISCELLANEOUS STATISTICS

-Behind: 6-11 4-1 2-10

RECORD HOME ROAD	OT						
OVERALL 67-15 40- 1 27-14	1- 0	Head (Coach:	Gregg	Popovic	h	
Atlantic 9-1 5-0 4-1		Overa	11: 20	Years 1	089 Won	485 Lo	st .692 Pct.
Central 7-3 5-0 2-3		W/Clu	b : 20	Years 1	089 Won	485 Lo	st .692 Pct.
Southeast 8-2 5-0 3-2							
EASTERN 24-615-09-6							
Southwest 14-2 8-0 6-2							
Northwest 15-3 9-0 6-3	1- 0						
Pacific 14-4 8-1 6-3							
WESTERN 43- 9 25- 1 18- 8	1- 0						
TEAM WINNING & LOSING STREAKS		_					
OVERALL	HOME				ROAD		
Win - 2		- 1			Win -		
Long:Win - 13		- 39			Win -		
Loss- 3		s- 1		100 00	Loss-		06 01
Last:Win -04/13 @ DAL 96-91							
Loss-04/10 vsGS 86-92	Loss	5-04/10	vsGS	86-92	Loss-0	4/08 @ D	EN 98-102
WON LOST	OFFENSE	7	VsOPl	D	н	OME ATTE	NDANCE
Oct. 1 1	JI I LINDI	_	V 5011	_	11	OPID ATTD.	NDANCL
	49- 3	Tf O	nn W/T	to date	•	41	Games
	18-12		+ 34-12			6,445	
	Defense		- 33- 2			8,450 A	
	11- 9		55 /	_		8,825	High
	56- 6				_	•	llouts
Apr. 4 3						11 00	110000
1.51.							
After 82 games last season: N	W 55 L	27					
MARGINS 1 2 3 4 5 6	7 8 9	9 10 11	12 13	14 15 1	6 17 18	19 20 2	1 22 23
Won By: 1 2 1 3 2 3 2	2 8 1	L 5 2	1 3	3 2	2 4	1 3	1 1
Lost By: 4 2 2	1	1		2		2	
24 25 26 27 28 29 30	31 32	2 33 34	35 36	37 38 3	9 40 41	42 43 4	4 45 46+
Won By: 1 6 1 2 1 1	1	1		1			1
Lost By:	l						
71 G1 - 1 G5 G777777 7077			70 0			2012	
	ROAD		FG%	OVERALL		ROAD	
	7-4		-44%	13-11			
	9-10		-49%	20- 4			
	1- 0		-54%	25- 0			
	4-5		-59%	7- 0			
	3-9	•	+60%	2- 0	Τ- 0	1- 0	
	0 - 0						
4th- Ahead: 59-4 35-0 24	4- 4						



SPURS 2015-16 SEASON HIGHS

Page 1

Through games of April 13 SAN ANTONIO SPURS 2015-2016 HIGH GAMES

2015-2016 HIGH	JAMES										
PLAYER	MINUTES	FIELD GOALS	FREE THROWS		REBOUNDS -	TOTAL	ASSISTS	STEALS	TURNOVERS	BLOCKED SHOTS	POINTS
LAMARCUS ALDRIDGE	38 (2) APR. 2 vs Tor.	12 (4) APR. 2 vs Tor.	12 FEB. 3 vs N.O.	7 NOV. 14 vs Phil.	12 (2) FEB. 27 at Hou.	19 NOV. 14 vs Phil.	5 (3) MAR. 21 at Cha.	4 APR. 5 at Utah	5 NOV. 4 at Wash.	5 (3) FEB. 24 at Sac.	36 FEB. 3 vs N.O.
KYLE ANDERSON	36C MAR. 28 at Mem.	7C(2) FEB. 24 at Sac.	4C MAR. 28 at Mem.	2T(5) MAR. 8 at Minn.	11C APR. 7 at G.S.	11C APR. 7 at G.S.	7C MAR. 28 at Mem.	5C APR. 13 at Dall.	4C MAR. 8 at Minn.	2C(4) MAR. 15 vs LA-C	15T APR. 13 at Dall.
MATT BONNER	24 DEC. 7 at Phil.	4 (2) DEC. 14 vs Utah	2 FEB. 5 at Dall.	1 (3) JAN. 21 at Phoe.	4 DEC. 14 vs Utah	5 DEC. 14 vs Utah	3 DEC. 7 at Phil.	1 (6) APR. 7 at G.S.	1 (3) MAR. 26 at OKC.	1 APR. 13 at Dall.	10 DEC. 14 vs Utah
RASUAL BUTLER	27 DEC. 7 at Phil.	5 FEB. 21 at Phoe.	2 (3) FEB. 19 at LA-L	1 (3) MAR. 3 at N.O.	5 (2) FEB. 21 at Phoe.	6 FEB. 21 at Phoe.	3 (3) JAN. 22 at LA-L	3 FEB. 21 at Phoe.	1 (8) FEB. 27 at Hou.	2 (5) MAR. 3 at N.O.	12 FEB. 21 at Phoe.
BORIS DIAW	35 MAR. 19 vs G.S.	8 JAN. 2 vs Hou.	4 JAN. 12 at Det.	3 (2) JAN. 2 vs Hou.	7 MAR. 19 vs G.S.	8 (4) MAR. 19 vs G.S.	7 (2) APR. 13 at Dall.	2 (4) MAR. 8 at Minn.	6 MAR. 5 vs Sac.	3 OCT. 28 at OKC.	20 JAN. 2 vs Hou.
TIM DUNCAN	36 NOV. 21 vs Mem.	9 APR. 8 at Den.	7 OCT. 30 vs Brk.	6 MAR. 7 at Ind.	13 NOV. 28 vs Atl.	18 NOV. 28 vs Atl.	7 MAR. 25 vs Mem.	4 (2) JAN. 12 at Det.	4 (3) DEC. 12 at Atl.	6 NOV. 18 vs Den.	21 APR. 8 at Den.
MANU GINOBILI	29 NOV. 25 vs Dall.	9 JAN. 22 at LA-L	6 (3) JAN. 25 at G.S.	4 NOV. 11 at Port.	7 NOV. 1 at Bos.	8 NOV. 1 at Bos.	8 DEC. 16 vs Wash.	5 JAN. 22 at LA-L	4 (6) FEB. 3 VS N.O.	2 JAN. 22 at LA-L	22 MAR. 5 vs Sac.
DANNY GREEN	39 FEB. 3 vs N.O.	7 NOV. 23 vs Phoe.	3 (2) NOV. 7 vs Cha.	2 (8) APR. 2 vs Tor.	8 (2) NOV. 20 at N.O.	8 (2) NOV. 20 at N.O.	5 (2) JAN. 12 at Det.	4 (2) APR. 7 at G.S.	4 (4) APR. 10 vs G.S.	4 JAN. 22 at LA-L	18 (3) JAN. 27 vs Hou.
KAWHI LEONARD	40 (6) APR. 2 vs Tor.	13C(2) MAR. 2 vs Det.	12C FEB. 6 vs LA-L	6 (2) APR. 10 vs G.S.	12T NOV. 2 at N.Y.	14 (2) MAR. 19 vs G.S.	7T APR. 2 vs Tor.	5 (2) DEC. 25 at Hou.	4 (5) MAR. 19 vs G.S.	5 NOV. 27 at Den.	33C APR. 2 vs Tor.
BOBAN MARJANOVIC	37C APR. 13 at Dall.	9C MAR. 23 vs Miami	8C(2) APR. 13 at Dall.	4C(2) JAN. 25 at G.S.	10C DEC. 30 vs Phoe.	13C JAN. 21 at Phoe.	2C(3) APR. 8 at Den.	2C DEC. 7 at Phil.	2C(9) APR. 12 vs OKC.	4C DEC. 26 vs Den.	22C APR. 13 at Dall.
KEVIN MARTIN MinS.A.	41 DEC. 11 at Den.	14T DEC. 9 vs LA-L	11 OCT. 28 at LA-L	2 JAN. 23 vs Mem.	7 NOV. 20 vs Det.	7 NOV. 20 vs Det.	6 NOV. 12 vs G.S.	2 (3) APR. 12 vs OKC.	6 NOV. 10 vs Cha.	1 (3) MAR. 26 at OKC.	37 DEC. 9 vs LA-L
KEVIN MARTIN S.A.	34 MAR. 25 vs Mem.	5 APR. 8 at Den.	5 APR. 8 at Den.	1 (4) APR. 13 at Dall.	5 APR. 8 at Den.	6 APR. 8 at Den.	4 APR. 7 at G.S.	2 APR. 12 vs OKC.	3 APR. 10 vs G.S.	1 (2) MAR. 26 at OKC.	17 APR. 8 at Den.
RAY JR. MCCALLUM	29 JAN. 21 at Phoe.	5 JAN. 21 at Phoe.	4 DEC. 7 at Phil.	2 JAN. 21 at Phoe.	5 (2) FEB. 10 at Orl.	5 (2) FEB. 10 at Orl.	5 DEC. 11 vs LA-L	2 (2) JAN. 6 vs Utah	2 JAN. 25 at G.S.	2T DEC. 11 vs LA-L	11 JAN. 21 at Phoe.
ANDRE MILLER MinS.A.	34 NOV. 15 vs Mem.	5 (2) MAR. 8 at Minn.	3 (4) MAR. 26 at OKC.	2 (2) MAR. 26 at OKC.	6 MAR. 26 at OKC.	8 MAR. 26 at OKC.	8 NOV. 15 vs Mem.	3 (2) APR. 8 at Den.	4 JAN. 31 at Port.	0	13 MAR. 8 at Minn.
ANDRE MILLER S.A.	28 (3) APR. 13 at Dall.	5 MAR. 8 at Minn.	3 MAR. 26 at OKC.	2 MAR. 26 at OKC.	6 MAR. 26 at OKC.	8 MAR. 26 at OKC.	5 (3) APR. 13 at Dall.	3 APR. 8 at Den.	3 MAR. 26 at OKC.	0	13 MAR. 8 at Minn.
PATTY MILLS	31 (2) MAR. 26 at OKC.	9 (2) FEB. 1 vs Orl.	5 MAR. 23 vs Miami	4C FEB. 10 at Orl.	6 (2) MAR. 12 vs OKC.	7 MAR. 12 vs OKC.	8 (2) MAR. 3 at N.O.	4 NOV. 9 at Sac.	3 (6) APR. 13 at Dall.	1 (6) APR. 8 at Den.	22 (2) FEB. 1 vs Orl.
TONY PARKER	37 APR. 12 vs OKC.	13 JAN. 12 at Det.	8 DEC. 28 vs Minn.	3T DEC. 3 at Mem.	8 NOV. 25 vs Dall.	8 NOV. 25 vs Dall.	16 MAR. 17 vs Port.	4 DEC. 30 vs Phoe.	5 MAR. 25 vs Mem.	2T MAR. 21 at Cha.	31 JAN. 12 at Det.
JONATHON SIMMONS	35C APR. 8 at Den.	7C(2) APR. 13 at Dall.	6C(2) JAN. 4 at Milw.	2C(2) FEB. 6 vs LA-L	6C(2) APR. 13 at Dall.	7C(2) APR. 13 at Dall.	4C DEC. 14 vs Utah	2C(6) APR. 13 at Dall.	5C NOV. 27 at Den.	1C(5) FEB. 18 at LA-C	19C APR. 13 at Dall.
DAVID WEST	32 APR. 8 at Den.	7 (3) MAR. 26 at OKC.	5 APR. 8 at Den.	4 (4) APR. 10 vs G.S.	11 JAN. 6 vs Utah	13 JAN. 6 vs Utah	7 APR. 7 at G.S.	3 NOV. 23 vs Phoe.	3 (3) MAR. 3 at N.O.	5T APR. 8 at Den.	18 MAR. 8 at Minn.



SPURS 2015-16 SEASON HIGHS

SPURS High Games	265 APR. 12 vs OKC.	52 JAN. 6 vs Utah	27 APR. 2 vs Tor.	18 (2) APR. 10 vs G.S.	45 JAN. 17 vs Dall.	56 OCT. 30 vs Brk.	35 (2) MAR. 17 vs Port.	18 NOV. 23 vs Phoe.	26 JAN. 25 at G.S.	13 (2) JAN. 22 at LA-L	130 JAN. 27 vs Hou.
SPURS Low Games	240 (81) APR. 13 at Dall.	31 JAN. 25 at G.S.	5 NOV. 23 vs Phoe.	4 (3) APR. 5 at Utah	21 MAR. 26 at OKC.	32 (3) APR. 7 at G.S.	14 MAR. 26 at OKC.	2 JAN. 30 at Clev.	6 (2) JAN. 30 at Clev.	1 DEC. 7 at Phil.	84 DEC. 25 at Hou.
OPPONENTS High Games	265 APR. 12 vs OKC.	45 (2) APR. 7 at G.S.	35 JAN. 27 vs Hou.	19 FEB. 1 vs Orl.	46 NOV. 20 at N.O.	56 MAR. 12 vs OKC.	33 APR. 7 at G.S.	15 (2) JAN. 25 at G.S.	28 NOV. 23 vs Phoe.	11 JAN. 27 vs Hou.	120 JAN. 25 at G.S.
OPPONENTS Low Games	240 (81) APR. 13 at Dall.	26 (2) DEC. 7 at Phil.	5 DEC. 26 vs Den.	1 FEB. 9 at Miami	22 MAR. 15 vs LA-C	27 MAR. 15 vs LA-C	13 APR. 5 at Utah	1 JAN. 8 vs N.Y.	6 NOV. 18 vs Den.	0 (2) MAR. 30 vs N.O.	68 DEC. 7 at Phil.

[&]quot;C" indicates a new career-high, "T" a tied career-high. Numbers in parentheses indicate the number of games in which a player has reached a given total (if more than one).



SPURS 2015-16 GAME-BY-GAME

Date		Opponent	Team/Opp	Home	Road	Total	High Scoring	High Rebounds	High Assists	Opponent Scoring	Atten.
Oct	28	@Oklahoma Cit	L106-112	0-0	0-1	0-1	Leonard-32	Green-8 Leonard-8	Ginobili-7	Westbrook-33	18,203
Oct	30	BROOKLYN	W102- 75	1-0	0-1	1-1	Leonard-16	Aldridge-11	Aldridge-4 Parker-4 Ginobili-4	Lopez-17	18,418
		@Boston	W 95- 87	1-0	1-1	2-1	Aldridge-24	Aldridge-14	Aldridge-5 Duncan-5	Bradley-18	17,461
Nov		@New York	W 94- 84	1-0	2-1	3-1	Aldridge-19	Leonard-14	Duncan-6	Anthony-19	19,812
Nov Nov		@Washington CHARLOTTE	L 99-102 W114- 94	1-0 2-0	2-2 2-2	3-2 4-2	Leonard-23 Leonard-23	Aldridge-15 West-9	Duncan-5 Parker-6 West-6	Beal-25 Walker-27	17,721 18,418
Nov	9	@Sacramento	W106- 88	2-0	3-2	5-2	Leonard-24	Duncan-14	Mills-8	Cousins-21	17,317
Nov	11	@Portland	W113-101	2-0	4-2	6-2	Aldridge-23	Leonard-7	Parker-5	Lillard-22	19,393
		PHILADELPHIA PORTLAND	W 92- 83 W 93- 80	3-0 4-0	4-2 4-2	7-2 8-2	Aldridge-17 Leonard-19	Aldridge-19 Leonard-9	West-5 Parker-7	Okafor-21 Lillard-27	18,418 18,418
								Duncan-9			
		DENVER @New Orleans	W109- 98 L 90-104	5-0 5-0	4-2 4-3	9-2 9-3	Parker-25 Leonard-22	Aldridge-12 Aldridge-11	Parker-9 Parker-5	Jokic-23 Anderson-30	18,418 16,698
		MEMPHIS	W 92-82	6-0	4-3	10-3	Leonard-19	Duncan-10	Duncan-4	Conley-16	18,418
		PHOENIX	W 98- 84	7-0	4-3		Leonard-24	Leonard-13	Parker-8	Morris-28	18,418
Nov	25	DALLAS	W 88- 83	8-0	4-3	12-3	Leonard-26	Duncan-9	Parker-8	Matthews-15	18,418
Nov	27	@Denver	W 91- 80	8-0	5-3	13-3	Leonard-25	Leonard-7	Leonard-6	Gallinari-16	17,121
		ATLANTA	W108- 88	9-0	5-3	14-3	Leonard-22	Duncan-18	Parker-6	Scott-12	18,418
		@Chicago	L 89- 92	9-0	5-4	14-4	Leonard-25	Aldridge-12 Duncan-12	Parker-9	Gasol-18	21,909
Dec		MILWAUKEE	W 95- 70 W103- 83	10-0 10-0	5-4 6-4	15-4 16-4	Duncan-16 Leonard-27	Duncan-10	Leonard-4 Parker-5	Middleton-16 Gasol-15	18,418
Dec	3	@Memphis	W103- 83	10-0	0-4	10-4	Leonard-2/	Duncan-10	Duncan-5	Conley-15 Chalmers-15	17,013
Dec	5	BOSTON	W108-105	11-0	6-4	17-4	Aldridge-17	Aldridge-8	Parker-6	Thomas-23	18,418
Dec	7	@Philadelphia	W119- 68	11-0	7-4	18-4	Aldridge-26	Aldridge-9	Parker-6	Stauskas-13 Noel-13	14,449
Dec	a	@Toronto	L 94- 97	11-0	7-5	18-5	Ginobili-17	Aldridge-7	Mills-6	Covington-13 DeRozan-28	19,800
		L.A. LAKERS	W109- 87	12-0	7-5	19-5	Aldridge-24	Aldridge-11 Leonard-11	McCallum-5	Russell-24	18,418
Dec	12	@Atlanta	W103- 78	12-0	8-5	20-5	Leonard-22	Duncan-10	Mills-5	Millsap-22	17,752
Dec	14	UTAH	W118- 81	13-0	8-5	21-5	Leonard-22	Aldridge-8	Parker-5 Green-5	Favors-16	18,418
		WASHINGTON	W114- 95	14-0	8-5	22-5	Leonard-27	West-10	Parker-10	Gortat-20 Wall-20	18,418
		L.A. CLIPPERS				23-5	Aldridge-26	Aldridge-13	Ginobili-5 Diaw-5	Paul-27	18,418
		INDIANA @Minnesota	W106- 92 W108- 83	16-0 16-0	8-5 9-5	24-5 25-5	Leonard-24 Leonard-19	Aldridge-9 Aldridge-8	Leonard-5 Parker-6	Stuckey-16 LaVine-17	18,418 16,788
		@Houston	L 84- 88	16-0	9-5	25-6	Leonard-19 Leonard-20	Duncan-11	Leonard-4	Harden-20	18,319
		DENVER	W101- 86	17-0	9-6	26-6	Leonard-20	Aldridge-9	West-6	Jokic-22	18,420
		MINNESOTA	W101- 95	18-0	9-6	27-6	Marjanovic-17 Leonard-17	Leonard-11	Parker-7	Wiggins-18	18,493
Dec	30	PHOENIX	W112- 79	19-0	9-6	28-6	Aldridge-21	Marjanovic-12 Aldridge-12	Parker-7	Knight-11 Warren-11 Chandler-11	18,418
Jan	2	HOUSTON	W121-103	20-0	9-6	29-6	Aldridge-24	Aldridge-9	Parker-10	Howard-22	18,652
		@Milwaukee UTAH	W123- 98 W123- 98				Leonard-24 Duncan-18	Aldridge-11 West-13	Ginobili-7 Diaw-6	Middleton-19 Burke-21	14,718 18,418
_	_				10 0	20.6			Duncan-6		10 100
		NEW YORK	W100- 99				Leonard-19	Leonard-12	Parker-8	Porzingis-28	18,420
		@Brooklyn @Detroit	W106- 79 W109- 99				Aldridge-25 Parker-31	Aldridge-11 Aldridge-13	Ginobili-5 Green-5	Lopez-18 Caldwell-Pope-25	15,214
		CLEVELAND	W 99- 95				Parker-24	Leonard-10	Leonard-5	James-22	18,418
		DALLAS	W112- 83				Aldridge-23	Green-7 Aldridge-7	Parker-7	Powell-15	18,418
		@Phoenix @L.A. Lakers	W117- 89 W108- 95				Leonard-21 Ginobili-20	Marjanovic-13 West-7	Diaw-4 Ginobili-4 Diaw-4	Booker-24 Russell-18	16,779 18,997
Jan	25	@Golden State	L 90-120	24-0	14-7	38-7	Leonard-16	Marjanovic-6	Ginobili-3 Green-3 Parker-3	Curry-37	19,596
Jan	27	HOUSTON	W130- 99	25-0	14-7	39-7	Aldridge-25	Marjanovic-10 Aldridge-10	Parker-7	Harden-20	18,418
		@Cleveland ORLANDO	L103-117 W107- 92				Leonard-24 Aldridge-28	Leonard-6 Green-6 Diaw-6	Parker-6 Parker-6	James-29 Vucevic-20	20,562 18,418
		NEW ORLEANS @Dallas	W110- 97 W116- 90				Aldridge-36 Leonard-23	Green-7 Aldridge-10	Parker-8 Diaw-4	Davis-28 Anderson-13 Villanueva-13	18,418 20,404
Feb	6	L.A. LAKERS	W106-102	28-0	15-8	43-8	Aldridge-26	Leonard-13	West-5	Bryant-25	18,418
Feb	9	@Miami @Orlando	W119-101 W 98- 96	28-0	16-8	44-8	Aldridge-28 Leonard-29	Leonard-9 Aldridge-7 Leonard-7	Parker-5 Mills-7	Wade-20 Fournier-28	19,723 17,467
Feb	18	@L.A. Clipper	L 86-105	28-0	17-9	45-9	Parker-14	Duncan-7 Duncan-6	Parker-4 West-4	Paul-28	19,410
Feb	19	@L.A. Lakers	W119-113	28-0	18-9	46-9	Parker-25	Duncan-13	Mills-7	Bryant-25	18,997
		@Phoenix	W118-111				Parker-22	Aldridge-10	Mills-5	Len-23	16,224
Feb	24	@Sacramento	W108- 92	28-0	20-9	48-9	Parker-23	Aldridge-9	Diaw-7	Cousins-22	17,317
		@Utah	W 96- 78				Leonard-29	Duncan-11	Parker-6	Favors-25	19,911
		@Houston DETROIT	W104- 94 W 97- 81				Leonard-27 Leonard-27	Aldridge-16 Aldridge-10	Duncan-6	Harden-27	18,240
rid I	Á	A	vv 91- 01	29-∪	22 - 9	J1-3	neonaru-2/	ATULTUYE-10	Mills-7	Morris-16 Harris-16	18,418

SPURS 2015-16 GAME-BY-GAME

Mar 3	@New Orleans	W 94- 86	29-0	23-9	52-9	Leonard-30	Leonard-11	Mills-8	Gordon-23	17,781
Mar 5	SACRAMENTO	W104- 94	30-0	23-9	53-9	Leonard-25	Leonard-13	Parker-7	Cousins-31	18,418
Mar 7	@Indiana	L 91- 99	30-0	23-10	53-10	Aldridge-23	Duncan-14	Parker-5	Ellis-26	16,742
						Leonard-23				
Mar 8	@Minnesota	W116- 91	30-0	24-10	54-10	Aldridge-29	Marjanovic-8	Miller-5	Wiggins-23	14,093
Mar 10	CHICAGO	W109-101	31-0	24-10	55-10	Leonard-29	Aldridge-10	Parker-12	Gasol-21	18,418
									Rose-21	
Mar 12	OKLAHOMA CITY	W 93- 85	32-0	24-10	56-10	Leonard-26	Aldridge-9	Parker-4	Durant-28	18,418
Mar 15	L.A. CLIPPERS	W108- 87	33-0	24-10	57-10	Leonard-20	Duncan-7	Mills-6	Paul-22	18,418
Mar 17	PORTLAND	W118-110	34-0	24-10	58-10	Aldridge-22	Duncan-7	Parker-16	McCollum-26	18,418
						Leonard-22				
Mar 19	GOLDEN STATE	W 87- 79	35-0	24-10	59-10	Aldridge-26	Leonard-14	Parker-6	K. Thompson-15	18,825
Mar 21	@Charlotte	L 88- 91	35-0	24-11	59-11	Parker-19	Aldridge-12	Parker-7	Lin-29	18,260
Mar 23	MIAMI	W112- 88	36-0	24-11	60-11	Leonard-32	Duncan-9	Parker-5	Richardson-17	18,418
								Ginobili-5		
Mar 25	MEMPHIS	W110-104	37-0	24-11	61-11	Aldridge-32	Aldridge-12	Duncan-7	Ja. Green-20	18,418
Mar 26	@Oklahoma Cit	L 92-111	37-0	24-12	61-12	West-17	Miller-8	West-3	Durant-31	18,203
						Simmons-17		Anderson-3		
Mar 28	@Memphis	W101- 87	37-0	25-12	62-12	Aldridge-31	Aldridge-13	Anderson-7	V. Carter-14	17,133
Mar 30	NEW ORLEANS	W100- 92	38-0	25-12	63-12	Ginobili-20	Duncan-9	Parker-6	Ajinca-18	18,418
Apr 2	TORONTO	W102- 95	39-0	25-12	64-12	Leonard-33	Aldridge-15	Leonard-7	Powell-17	18,418
Apr 5	@Utah	W 88- 86	39-0	26-12	65-12	Leonard-18	Leonard-8	Parker-4	Hood-23	19,381
								Anderson-4		
Apr 7	@Golden State	L101-112	39-0	26-13	65-13	Leonard-23	Anderson-11	West-7	Curry-27	19,596
Apr 8	@Denver	L 98-102	39-0	26-14	65-14	Duncan-21	Duncan-7	Mills-7	Nurkic-21	16,347
_							West-7			
Apr 10	GOLDEN STATE	L 86- 92	39-1	26-14	65-15	Aldridge-24	Leonard-13	Leonard-5	Curry-37	18,658
Apr 12	OKLAHOMA CITY	W102- 98(OT)	40-1	26-14	66-15	Leonard-26	Duncan-9	Leonard-5	Tied with-17	18,765
Apr 13	@Dallas	W 96- 91	40-1	27-14	67-15	Marjanovic-22	Marjanovic-12	Diaw-7	Felton-22	20,346
-						-	-			

SPURS 2016 POSTSEASON GAME-BY-GAME

POSTSE	ASON									
Date	Opponent	Team/Opp	Home	Road	Total	High Scoring	High Rebounds	High Assists	Opponent Scoring	Atten.
Apr 17	MEMPHIS	W106- 74	1-0	0 - 0	1-0	Leonard-20	Duncan-11	Parker-6	V. Carter-16	18,418
Apr 19	MEMPHIS	W 94- 68	2-0	0-0	2-0	Mills-16	Duncan-9	Parker-4 Duncan-4	Allen-12	18,418
Apr 22	@Memphis	W 96- 87	2-0	1-0	3-0	Leonard-32	Aldridge-10	Parker-7	Randolph-20	18,119
Apr 24	@Memphis	W116- 95	2-0	2-0	4-0	Leonard-21	Aldridge-10	Leonard-4	Stephenson-26	18,119
May 2 May 6	OKLAHOMA CITY OKLAHOMA CITY @Oklahoma Cit	L 97- 98 W100- 96	3-0 3-1 3-1	2-0 2-0 3-0	5-0 5-1 6-1	Aldridge-38 Aldridge-41 Leonard-31	Anderson-7 Duncan-9 Leonard-11	Parker-12 Parker-6 Parker-5	Ibaka-19 Westbrook-29 Westbrook-31	18,418 18,418 18,203
May 8	@Oklahoma Cit	L 97-111	3-1	3-1	6-2	Parker-22	West-7	Parker-3 Mills-3	Durant-41	18,203
4	OKLAHOMA CITY		3-2	3-1	6-3	Leonard-26	Aldridge-9	Parker-5	Westbrook-35	18,418
May 12	@Oklahoma Cit	L 99-113	3-2	3-2	6-4	Leonard-22	Aldridge-14	Leonard-5	Durant-37	18,203



SPURS 2016 POSTSEASON

Through April 13 (67-15) 2015-2016 REGULAR SEASON STATISTICS SAN ANTONIO SPURS

		-FI	ELD GO	ALS-	-3-	POINT	FG	-FI	REE TH	ROWS-	F	REBOU	NDS								
PLAYER	G GS MIN	FG	FGA	PCT	FG	FGA	PCT	FT	FTA	PCT	OFF	DEF	TOT	AST	PF	DQ	STL	TO	BLK	PTS	AVG
Leonard	72 72 2380	551	1090	.506	129	291	.443	292	334	.874	95	398	493	186	133	0	128	105	71	1523	21.2
Aldridge	74 74 2261	536	1045	.513	0	16	.000	259	302	.858	176	456	632	110	151	0	38	99	81	1331	18.0
Parker	72 72 1980	350	710	.493	27	65	.415	130	171	.760	17	159	176	379	114	0	54	131	11	857	11.9
Ginobili	58 0 1134	197	435	.453	70	179	.391	91	112	.813	26	120	146	177	99	0	66	99	11	555	9.6
Martin (TOT)	55 13 1095	156	419	.372	49	136	.360	153	172	.890	14	96	110	58	83	0	26	54	3	514	9.3
Martin (SA)	16 1 261	30	85	.353	11	33	.333	28	30	.933	4	25	29	12	15	0	9	13	2	99	6.2
Duncan	61 60 1536	215	441	.488	0	2	.000	92	131	.702	115	332	447	163	125	0	47	90	78	522	8.6
Mills	81 3 1662	260	612	.425	123	320	.384	47	58	.810	27	131	158	226	102	0	59	76	6	690	8.5
Green	79 79 2062	211	561	.376	116	349	.332	34	46	.739	48	255	303	141	141	0	79	75	64	572	7.2
West	78 19 1404	244	448	.545	3	7	.429	63	80	.788	72	237	309	143	142	1	44	68	55	554	7.1
Diaw	76 4 1386	202	383	.527	25	69	.362	56	76	.737	58	175	233	176	102	0	26	97	21	485	6.4
Simmons	55 2 813	122	242	.504	18	47	.383	69	92	.750	16	80	96	58	103	0	24	53	5	331	6.0
Marjanovic	54 4 508	105	174	.603	0	0		87	114	.763	73	121	194	21	54	0	12	29	23	297	5.5
Anderson	78 11 1245	138	295	.468	12	37	.324	62	83	.747	25	219	244	123	97	0	60	59	29	350	4.5
Miller (TOT)	39 4 461	59	106	.557	2	8	.250	24	32	.750	12	39	51	87	46	0	16	37	0	144	3.7
Miller (SA)	13 4 181	23	48	.479	1	4	.250	9	13	.692	6	21	27	29	14	0	7	12	0	56	4.3
Butler	46 0 432	49	104	.471	15	49	.306	11	16	.688	3	53	56	24	11	0	13	8	23	124	2.7
Bonner	30 2 206	29	57	.509	15	34	.441	3	4	.750	3	24	27	9	16	0	6	3	1	76	2.5
McCallum	31 3 256	27	67	.403	5	16	.313	9	10	.900	6	25	31	33	14	0	5	11	4	68	2.2
SPURS	82 - 19705	3289	6797	.484	570	1518	.375	1342	1672	.803	770	2831	3601	2010	1433	1	677	1071	485	8490	103.5
OPPONENTS	82 - 19705	2928	6709	.436	541	1634	.331	1221	1611	.758	747	2576	3323	1707	1597	3	592	1214	317	7618	92.9

INCLUDES GAMES OF FRIDAY, MAY 13, 2016 SAN ANTONIO SPURS / MISCELLANEOUS STATISTICS

	RECORD	HOME	ROAD	ro
OVERALL	6- 4	3- 2	3- 2	

Head Coach: Gregg Popovich Overall: 20 Years 158 Won 98 Lost .617 Pct. W/Club: 20 Years 158 Won 98 Lost .617 Pct. Atlantic Central

Southeast EASTERN

Southwest 4-0 2-0 2-0 Northwest 2-4 1-2 1-2

Pacific

WESTERN 6-4 3-2 3-2

TEAM WINNING & LOSING STREAKS:

OVERAL	L	HOME		ROAD	
Loss-	3	Loss-	2	Loss-	2
Long:Win -	5	Win -	3	Win -	3
Loss-	3	Loss-	2	Loss-	2

Last:Win -05/06 @ OKC 100-96 Win -04/30 vsOKC 124-92 Win -05/06 @ OKC 100-96Loss-05/12 @ OKC 99-113 Loss-05/10 vsOKC 91-95 Loss-05/12 @ OKC 99-113

	WON LOST	OFFENSE	VsOPP	HOME AT	TENDANCE
Oct.	0 0				
Nov.		100+ 4- 0	If Opp W/L to date:	5	Games
Dec.		100< 2- 4	.500+ 2- 4	92,090	Total
Jan.		Defense	.500- 3- 0	18,418	Average
Feb.		100+ 0- 2		18,418	High
Mar.		100< 6- 2		3	Sellouts
Apr.	5				

After 10 games last season: W 3 L 4

MARGINS 1 2 3 4 5 6 7 8 9 10 11 12 13 14 15 16 17 18 19 20 21 22 23 Won By: 1 1 Lost By: 1 1

24 25 26 27 28 29 30 31 32 33 34 35 36 37 38 39 40 41 42 43 44 45 46+ Won Bv: 1

Lost By:

At Start Of:	OVERALL	HOME	ROAD	FG%	OVERALL	HOME	ROAD
2nd- Ahead:	6- 1	3- 0	3- 1	-44%	1- 3	0-2	1- 1
-Behind:	0- 3	0-2	0- 1	45-49%	3- 1	1- 0	2- 1
- Tied:	0- 0	0-0	0- 0	50-54%	1- 0	1- 0	0-0
3rd- Ahead:	6- 2	3- 1	3- 1	55-59%	0- 0	0- 0	0-0
-Behind:	0-2	0-1	0- 1	+60%	1- 0	1- 0	0-0
- Tied:	0- 0	0-0	0- 0				
4th- Ahead:	5- 2	3- 1	2- 1				
-Behind:	1- 2	0-1	1- 1				
- Tied:	0- 0	0-0	0- 0				
				_			



SPURS 2016 POSTSEASON

2015-2016 POSTSEASON HIGH GAMES

PLAYER	MINUTES	FIELD GOALS	FREE THROWS		REBOUNDS - DEFENSIVE	TOTAL	ASSISTS	STEALS	TURNOVERS	BLOCKED SHOTS	POINTS
LAMARCUS	44	18T	10T	3 (4)	13C	14	3 (2)	2	2 (4)	4	41
ALDRIDGE	MAY. 6	APR. 30	MAY. 2	MAY. 10	MAY. 12	MAY. 12	MAY. 10	MAY. 10	MAY. 10	APR. 19	MAY. 2
	at OKC.	vs OKC.	vs OKC.	vs OKC.	at OKC.	at OKC.	vs OKC.	vs OKC.	vs OKC.	vs Mem.	vs OKC.
KYLE	23C	2C(3)	4C	1C(2)	7C	7C(2)	3C	3C	1C(4)	1C(3)	6C
ANDERSON	APR. 30	MAY. 12	APR. 19	APR. 30	APR. 19	APR. 30	APR. 24	MAY. 8	MAY. 12	APR. 30	MAY. 12
	vs OKC.	at OKC.	vs Mem.	vs OKC.	vs Mem.	vs OKC.	at Mem.	at OKC.	at OKC.	vs OKC.	at OKC.
BORIS	22	5	2	2	4	4	5	1 (2)	2	2	11
DIAW	APR. 24	MAY. 8 at OKC.	APR. 24	MAY. 8 at OKC.	APR. 30 vs OKC.	APR. 30 vs OKC.	APR. 17 vs Mem.	MAY. 6 at OKC.	MAY. 10 vs OKC.	APR. 19	MAY. 8 at OKC.
	at Mem.	at onc.	at Mem.	at onc.	vs onc.	vs onc.	vs Mem.	at onc.	vs onc.	vs Mem.	at onc.
TIM	34 MAY. 12	7 MAY. 12	5 MAY. 12	2 (3) MAY. 12	10 APR. 17	11 APR. 17	4	1 (2)	2 (3)	3 APR. 24	19
DUNCAN	at OKC.	at OKC.	at OKC.	at OKC.	vs Mem.	vs Mem.	APR. 19 vs Mem.	APR. 19 vs Mem.	MAY. 12 at OKC.	at Mem.	MAY. 12 at OKC.
	0.7	_	2 (4)	0 (0)			5 (0)	0 (0)	0 (0)	1 (0)	11 (0)
MANU GINOBILI	27 APR. 22	5 MAY. 2	3 (4) MAY. 6	2 (2) MAY. 10	7 APR. 17	7 APR. 17	5 (2) APR. 30	2 (2) MAY. 6	2 (2) MAY. 6	1 (3) MAY. 10	11 (2) MAY. 2
	at Mem.	vs OKC.	at OKC.	vs OKC.	vs Mem.	vs Mem.	vs OKC.	at OKC.	at OKC.	vs OKC.	vs OKC.
DANNY	36	7	1 (2)	0	5 (2)	5 (2)	2	4	2	3 (2)	20
GREEN	MAY. 2	MAY. 10	MAY. 12		MAY. 8	MAY. 8	APR. 19	MAY. 2	APR. 24	APR. 30	MAY. 10
	vs OKC.	vs OKC.	at OKC.		at OKC.	at OKC.	vs Mem.	vs OKC.	at Mem.	vs OKC.	vs OKC.
KAWHI	42	12	10C	3 (2)	9	11	5T(2)	5T	4	5C	32T
LEONARD	APR. 22	MAY. 10 vs OKC.	MAY. 6 at OKC.	MAY. 12 at OKC.	MAY. 6 at OKC.	MAY. 6 at OKC.	MAY. 12 at OKC.	MAY. 10 vs OKC.	MAY. 8	APR. 22	APR. 22
	at Mem.	vs onc.	at onc.	at onc.	at onc.	at onc.	at onc.	VS ORC.	at OKC.	at Mem.	at Mem.
BOBAN	10C	3C	4C	3C	3C	5C	2C	0C	1C(3)	2C	8C
MARJANOVIC	APR. 17 vs Mem.	APR. 17 vs Mem.	APR. 24 at Mem.	APR. 30 vs OKC.	APR. 24 at Mem.	APR. 30 vs OKC.	APR. 30 vs OKC.		MAY. 2 vs OKC.	APR. 30 vs OKC.	APR. 24 at Mem.
	1.7					^	1 (2)		4.0		10 (0)
KEVIN MARTIN	17 APR. 19	4 APR. 17	2 APR. 19	0	2 MAY. 12	2 MAY. 12	1 (3) APR. 30	1 APR. 30	4C APR. 19	0	10 (2) APR. 19
MinS.A.	vs Mem.	vs Mem.	vs Mem.		at OKC.	at OKC.	vs OKC.	vs OKC.	vs Mem.		vs Mem.
KEVIN	17	4	2	0	2	2	1 (3)	1	4C	0	10 (2)
MARTIN	APR. 19	APR. 17	APR. 19	Ŭ	MAY. 12	MAY. 12	APR. 30	APR. 30	APR. 19	Ü	APR. 19
S.A.	vs Mem.	vs Mem.	vs Mem.		at OKC.	at OKC.	vs OKC.	vs OKC.	vs Mem.		vs Mem.
ANDRE	11	2	2	2	1 (3)	3	4	0	0	0	5
MILLER	APR. 30	APR. 30	APR. 19	MAY. 12	MAY. 12	MAY. 12	MAY. 12				APR. 30
MinS.A.	vs OKC.	vs OKC.	vs Mem.	at OKC.	at OKC.	at OKC.	at OKC.				vs OKC.
ANDRE	11	2	2	2	1 (3)	3	4	0	0	0	5
MILLER S.A.	APR. 30 vs OKC.	APR. 30 vs OKC.	APR. 19 vs Mem.	MAY. 12 at OKC.	MAY. 12 at OKC.	MAY. 12 at OKC.	MAY. 12 at OKC.				APR. 30 vs OKC.
PATTY MILLS	21 MAY. 2	5 APR. 19	4 APR. 17	0	4 (2) MAY. 10	4 (2) MAY. 10	3 (2) MAY. 12	2 APR. 17	2T(2) MAY. 12	0	16 APR. 19
HIBBS	vs OKC.	vs Mem.	vs Mem.		vs OKC.	vs OKC.	at OKC.	vs Mem.	at OKC.		vs Mem.
TONY	35	10	3 (2)	1	8C	8	12	1 (6)	4	1T(2)	22
PARKER	MAY. 6	MAY. 8	APR. 24	MAY. 10	MAY. 6	MAY. 6	APR. 30	MAY. 12	MAY. 8	MAY. 10	MAY. 8
	at OKC.	at OKC.	at Mem.	vs OKC.	at OKC.	at OKC.	vs OKC.	at OKC.	at OKC.	vs OKC.	at OKC.
JONATHON	15C	3C	1C	2C	1C	3C	1C(2)	1C(2)	1C	0C	8C
SIMMONS	APR. 24	APR. 24	APR. 24	APR. 24	APR. 24	APR. 24	APR. 24	APR. 24	APR. 17		APR. 24
	at Mem.	at Mem.	at Mem.	at Mem.	at Mem.	at Mem.	at Mem.	at Mem.	vs Mem.		at Mem.
DAVID	25 (2)	4 (2)	2 (2)	4	5	7	2 (6)	3T	2	1 (7)	11
WEST	MAY. 8 at OKC.	MAY. 8 at OKC.	APR. 24 at Mem.	APR. 24 at Mem.	MAY. 8 at OKC.	MAY. 8 at OKC.	MAY. 8 at OKC.	APR. 24 at Mem.	APR. 17 vs Mem.	MAY. 12 at OKC.	APR. 24 at Mem.
SPURS High Games	240 (10) MAY. 12	51 APR. 30	26 APR. 24	13 APR. 24	41 APR. 19	44 (2) APR. 19	39 APR. 30	13 APR. 17	19 APR. 19	12 APR. 22	124 APR. 30
	at OKC.	vs OKC.	at Mem.	at Mem.	vs Mem.	vs Mem.	vs OKC.	vs Mem.	vs Mem.	at Mem.	vs OKC.
SPURS	240 (10)	31	11	3	25	34	12	5	8	2	91
Low Games	MAY. 12	APR. 19	MAY. 2	APR. 19	MAY. 8	MAY. 8	MAY. 8	APR. 30	MAY. 10	MAY. 8	MAY. 10
	at OKC.	vs Mem.	vs OKC.	vs Mem.	at OKC.	at OKC.	at OKC.	vs OKC.	vs OKC.	at OKC.	vs OKC.
OPPONENTS	240 (10)	40 (2)	27	16	39 (2)	54	23 (2)	14	20	8	113
High Games	MAY. 12	MAY. 12	MAY. 12	APR. 19	MAY. 10	MAY. 10	MAY. 8	APR. 19	MAY. 10	MAY. 2	MAY. 12
OPPONENTS	at OKC. 240 (10)	at OKC. 28	at OKC.	vs Mem. 9	vs OKC. 23	vs OKC. 35	at OKC. 14 (2)	vs Mem. 4	vs OKC. 10	vs OKC. 2 (2)	at OKC. 68
Low Games	MAY. 12	APR. 19	APR. 17	MAY. 2	APR. 24	APR. 17	MAY. 6	APR. 22	APR. 30	APR. 30	APR. 19
	at OKC.	vs Mem.	vs Mem.	vs OKC.	at Mem.	vs Mem.	at OKC.	at Mem.	vs OKC.	vs OKC.	vs Mem.



SPURS PRESEASON HISTORY





1976-77	PRESEASON	(5-3))
---------	------------------	-------	---

 SPI	IRS	IFA	ADER	S

						of Otto LLM	DLING
DATE	OPPONENT	W/L	SCORE	REC.	ATTEND.	POINTS	REBOUNDS
9/30	K.C. (San Marcos)	L	89-101	0-1	2,631	17 - Gervin	9 - Paultz
10/2	KANSAS CITY	L	110-125	0-2	5,691	17 - Karl	7 - Dietrick
10/6	HOUSTON	L	119-125	0-3	5,264	26 - Kenon	12 - Kenon
10/7	Houston (Edinburg)	W	114-104	1-3	2,600	30 - Gervin	8 - Paultz
10/8	ATLANTA	W	126-102	2-3	6,382	16 - Gervin	8 - Dietrick
						16 - Dietrick	
10/13	New Orl. (Corpus Christi)) W	113-109	3-3	1,050	27 - Gervin	10 - Kenon
10/15	Atlanta (Memphis)	W	121-109	4-3	3,321	30 - Gervin	12 - Paultz
10/16	NEW ORLEANS	W	104-87	5-3	7,631	19 - Kenon	11 - Paultz

1977-78 PRESEASON (3-4)

--- SPURS LEADERS ---

DATE	OPPONENT	W/L	SCORE	REC.	ATTEND.	POINTS	REBOUNDS
10/1	HOUSTON	L	99-105	0-1	8,031	12 - Bristow	7 - Paultz
10/2	New Orleans (Birming.)	L	96-124	0-2	4,300	21 - Kenon	7 - Kenon
10/4	New Orleans (Pine Bluff)	W	111-106	1-2	2,470	21 - Dampier	9 - Paultz
10/6	at Houston	L	107-113	1-3	4,112	26 - Kenon	10 - Olberding
10/8	DENVER	W	124-114	2-3	7,443	33 - Gervin	9 - Dietrick
10/11	Phoenix (Tulsa)	W	113-108	3-3	3,107	18 - Olberding	11 - Gervin
						18 - Bristow	
10/14	Kansas City (Louisville)	L	111-112	3-4	6,798	25 - Olberding	14 - Olberding

1978-79 PRESEASON (6-2)

--- SPURS LEADERS ---

DATE	OPPONENT	W/L	SCORE	REC.	ATTEND.	POINTS	REBOUNDS
9/23	KANSAS CITY	W	130-128	1-0	8,019	18 - Silas	5 - Sanders
9/26	Atlanta (Greenville)	W	127-108	2-0	2,293	31 - Gervin	9 - Olberding
9/27	Phoenix (Austin)	W	123-107	3-0	7,952	35 - Kenon	11 - Mosley
9/30	HOUSTON	W	121-118	4-0	9,239	21 - Kenon	9 - Kenon
10/3	Kansas City (Missouri)	W	114-110	5-0	5,160	19 - Green	6 - Green
							6 - Olberding
10/4	Houston (Austin)	W	123-107	6-0	8,186	19 - Gervin	10 - Green
10/5	HOUSTON	L	111-117	6-1	6,139	21 - Silas	5 - Dietrick
							5 - Olberding
10/9	Denver (Salt Lake City)	L	112-118	6-2	8,120	21 - Gervin	8 - Sanders

1979-80 PRESEASON (3-5)

						SI ONS LL	IDLING
DATE	OPPONENT	W/L	SCORE	REC.	ATTEND.	POINTS	REBOUNDS
9/21	Portland (Minneapolis)	W	122-109	1-0	8,163	20 - Restani	6 - Paultz
9/23	Portland (El Paso)	L	104-107	1-1	1,844	18 - Evans	10 - Paultz
9/26	Houston (Austin)	L	115-121	1-2	7,320	19 - Moore	10 - Paultz
9/28	Kansas City (St. Louis)	L	111-114	1-3	4,163	18 - Silas	9 - Mosley
						18 - Kenon	
9/29	HOUSTON	W	141-132	2-3	8,786	36 - Gervin	13 - Kenon
10/2	CHICAGO	W	120-107	3-3	5,403	27 - Gervin	9 - Mosley
10/6	at Houston	L	106-137	3-4	4,784	16 - Silas	11 - Paultz
10/7	KANSAS CITY	L	108-117	3-5	7,690	18 - Silas	10 - Griffin



1000 01	PRESE	CON	(6)
1 7011-01		4.71 J	

ODI	TDO	T TO 4	DED	•
 SPI	$\square RS$	\perp	DERS	`

						SFUKS LEAD	JEKS
DATE	OPPONENT	W/L	SCORE	REC.	ATTEND.	POINTS	REBOUNDS
9/19	Phoenix (Flagstaff)	W	110-98	1-0	2,700	20 - Gervin	10 - Shumate
9/20	HOUSTON	L	108-112	1-1	7,854	21 - Gervin	7 - Griffin
9/24	Kansas City (Austin)	W	117-109	2-1	3,892	22 - Silas	8 - Norris
9/27	PHOENIX	W	121-110	3-1	7,906	21 - Silas	10 - Griffin
9/30	Washing. (Albuquerque)	W	111-87	4-1	7,551	28 - Gervin	10 - Corzine
10/1	Houston (Albuquerque)	L	114-117	4-2	10,557	38 - Gervin	8 - Gervin
10/2	Kansas City (Springfield)	W	117-98	5-2	2,698	26 - R. Johnson	11 - Shumate
10/4	HOUSTON	W	118-117	6-2	4,197	19 - Olberding	8 - Olberding

1981-82 PRESEASON (3-5)

--- SPURS LEADERS ---

						DI CIGO L	LIDLIG
DATE	OPPONENT	W/L	SCORE	REC.	ATTEND.	POINTS	REBOUNDS
10/9	Utah (Ogden)	L	86-90	0-1	1,754	20 - Banks	7 - G. Johnson
10/10	Utah (Pocatello)	W	98-89	1-1	3,210	18 - Brewer	8 - Corzine
10/13	Philadelphia (Austin)	L	91-99	1-2	7,388	23 - Brewer	13 - R. Johnson
10/15	Atlanta (Lubbock)	W	92-84	2-2	4,225	22 - Banks	12 - Corzine
10/20	HOUSTON	L	106-108	2-3	5,982	18 - Wiley	10 - Corzine
10/21	Houston (Albuquerque)	L	84-94	2-4	8,932	20 - Wiley	8 - Wiley
							8 - Corzine
10/24	MILWAUKEE	L	101-102	2-5	6,447	25 - Gervin	12 - Corzine
10/25	Milwaukee (Little Rock)	W	103-100	3-5	5,612	30 - Gervin	9 - Olberding

1982-83 PRESEASON (1-6)

--- SPURS LEADERS ---

DATE	OPPONENT	W/L	SCORE	REC.	ATTEND.	POINTS	REBOUNDS
10/10	Atlanta (Jacksonville)	L	94-111	0-1	8,191	18 - Gilmore	16 - Gilmore
10/12	Chicago (Austin)	L	131-151	0-2	3,172	22 - Rains	8 - Mitchell
							8 - Gilmore
10/16	PHILADELPHIA	W	108-103	1-2	10,156	16 - Gilmore	6 - Banks
10/19	Boston (San Marcos)	L	107-132	1-3	2,500	21 - Gervin	8 - Gilmore
10/21	BOSTON	L	101-110	1-4	10,357	30 - Gervin	10 - Gilmore
10/22	at Chicago	L	136-137(OT)	1-5	6,872	33 - Banks	10 - Banks
10/23	Kansas City (Tulsa)	L	107-109	1-6	3,072	24 - Mitchell	8 - Mitchell

1983-84 PRESEASON (2-7)

DATE	OPPONENT	W/L	SCORE	REC.	ATTEND.	POINTS	REBOUNDS
10/6	Atlanta (Gainesville)	L	106-124	0-1	5,223	14 - Gervin	6 - Gilmore
							6 - Batton
10/11	ATLANTA	L	121-122	0-2	2,689	19 - Williams	8 - Gilmore
10/14	Washington (Austin)	L	128-136	0-3	2,764	22 - Gervin	7 - Mitchell
10/15	WASHINGTON	L	101-117	0-4	6,648	20 - Gervin	6 - Mitchell
10/18	SAN DIEGO	W	143-104	1-4	6,236	30 - Gervin	12 - Banks
10/20	at Houston	L	121-131	1-5	9,589	23 - Gervin	10 - Batton
10/21	New York (Washington)	W	109-96	2-5		24 - Gervin	7 - Batton
							7 - Jones
10/22	Washington (Norfolk)	L	103-106	2-6	8,218	15 - Gervin	11 - Gervin
10/25	Philadelphia (Springfield)L	113-114	2-7	8,424	46 - Gervin	9 - Banks



1984-85 PRESEA	SON	(4-3)
----------------	-----	-------

		DERS	

DATE	OPPONENT	W/L	SCORE	REC.	ATTEND.	POINTS	REBOUNDS
10/4	HOUSTON	W	125-95	1-0	7,719	25 - Gervin	11 - E. Jones
10/6	Cleveland (Laredo)	W	99-90	2-0	1,858	23 - Mitchell	12 - Mitchell
10/8	CLEVELAND	L	109-113	2-1	3,845	26 - Mitchell	10 - Bailey
10/11	Indiana (Columbus)	L	103-112	2-2	3,824	23 - Gervin	9 - Mitchell
							9 - Banks
10/13	Cleveland (Wadsworth)	L	103-113	2-3	1,850	21 - Mitchell	8 - E. Jones
10/18	Indiana (San Marcos)	W	108-97	3-3	1,342	18 - Banks	8 - E. Jones
						18 - Moore	
10/20	INDIANA	W	123-117	4-3	5.803	24 - Gilmore	8 - Gilmore

1985-86 PRESEASON (1-6)

C	DI	TDC	T .		DER	C
`	\mathbf{r}	1K >		$\mathbf{H} \mathbf{A}$	прк	\

						SPURS LEAD	DERS
DATE	OPPONENT	W/L	SCORE	REC.	ATTEND.	POINTS	REBOUNDS
10/3	Utah (Corpus Christi)	L	91-99	0-1	3,582	24 - Robertson	11 - Jones
10/5	UTAH	L	99-112	0-2	3,645	36 - Gervin	8 - Mitchell
							8 - Johnson
10/10	Denver (Ft. Collins)	L	111-119	0-3	5,827	16 - Johnson	12 - Johnson
						16 - Mitchell	
						16 - Corbin	
10/13	NEW YORK	L	92-121	0-4	6,645	25 - Hughes	7 - Mitchell
							7 - Hughes
10/15	New Jersey (Hershey)	L	111-113	0-5	3,197	28 - Mitchell	11 - O. Jones
10/17	Washington (New York)	L	104-109	0-6	17,448	31 - Mitchell	7 - Iavaroni
10/18	DENVER	W	121-107	1-6	5,493	29 - Mitchell	10 - Iavaroni

1986-87 PRESEASON (3-5)

--- SPURS LEADERS ---

						SPURS LEAD	EKS
DATE	OPPONENT	W/L	SCORE	REC.	ATTEND.	POINTS	REBOUNDS
10/7	Dallas (Corpus Christi)	W	115-96	1-0	3,523	12 - Corbin	7 - Corbin
						12 - Roberts	
						12 - Thompson	
10/9	Indiana (Norman)	L	120-130	1-1	5,132	17 - Robertson	6 - Mitchell
10/11	Indiana (Topeka)	W	113-107	2-1	4,309	20 - Dawkins	11 - Thompson
10/16	Phoenix (Amarillo)	L	114-126	2-2	3,837	23 - Robertson	7 - Nealy
10/18	PHOENIX	L	99-106	2-3	5,738	14 - Sundvold	8 - Gilmore
						14 - Krystkowiak	
10/21	DENVER	W	125-115	3-3	4,582	34 - Robertson	8 - Thompson
							8 - Nealy
10/23	Utah (Logan)	L	110-117	3-4	6,052	22 - Moore	7 - Gilmore
10/24	Denver (Col. Springs)	L	105-134	3-5	4,566	19 - Robertson	6 - Gilmore

1987-88 PRESEASON (3-4)

DATE	OPPONENT	W/L	SCORE	REC.	ATTEND.	POINTS	REBOUNDS
10/16	at Dallas	L	93-102	0-1	7,039	10 - Berry	8 - Greenwood
10/24	DETROIT	W	103-99	1-1	6,066	27 - Robertson	11 - Brickowski
10/25	Philadelphia (El Paso)	W	87-81	2-1	8,885	23 - Robertson	10 - Brickowski
							10 - Anderson
10/27	MILWAUKEE	L	101-119	2-2	5,242	18 - Berry	10 - Anderson
						18 - Anderson	
10/28	Denver (Ft. Collins)	L	108-120	2-3	4,581	19 - Brickowski	12 - Robertson
10/30	Denver (Missoula)	L	127-128(OT)	2-4	5,436	28 - Berry	12 - Greenwood
11/1	Sacramento (Shelby)	W	135-131	3-4	4,317	24 - Dawkins	11 - Brickowski



			1988	R-89 PRI	ESEASON (4-4)	
			1700	, 0, 1 IXI		SPURS LEAD	DERS
DATE	OPPONENT	W/L	SCORE	REC.	ATTEND.	POINTS	REBOUNDS
10/14	at Dallas	W	93-75	1-0	4,904	16 - Jones	7 - G. Anderson
0/18	Milwaukee (Green Bay)	L	103-118	1-1	4,017	19 - G. Anderson	9 - G. Anderson
0/19	Detroit (Memphis)	Ĺ	96-120	1-2	7,321	18 - G. Anderson	10 - Robertson
0/21	Dallas (Manhattan)	L	103-105	1-3	4,506	19 - Robertson	8 - G. Anderson
0/21	Danas (Mamatan)	L	105 105	1 3	1,500	1) Robertson	8 - W. Anderson
0/22	Denver (Col. Springs)	W	140-139	2-3	2,237	30 - W. Anderson	8 - Zevenbergen
0/25	SACRAMENTO	L	97-103	2-3	8,348		11 - Greenwood
0/27	Sacra. (Corpus Christi)	W	115-96	3-4	3,085	25 - Dawkins	7 - G. Anderson
3/2/	Sacia. (Corpus Christi)	vv	113-90	J -4	3,063	25 - Dawkiiis	7 - Comegys
0/29	DENVER	W	131-111	4-4	8,673	21 - W. Anderson	
			1989)-90 PRI	ESEASON (5-3)	
			1,0,	, , , , , ,	302110011(SPURS LEAD	ERS
DATE	OPPONENT	W/L	SCORE	REC.	ATTEND.	POINTS	REBOUNDS
0/14	MILWAUKEE	W	105-96	1-0	14,305	18 - Cummings	14 - Cummings
0/17	at Boston (Hartford)	L	99-111	1-1	15,242	22 - Elliott	10 - Cummings
0/1/	at Boston (Hartiora)	L	<i>))</i> -111	1-1	13,242	22 - Robinson	10 - Cullillings
0/20	at Dallas	W	108-106	2-1	16,315	27 - Robinson	8 - Robinson
0/20	BOSTON	L L	115-97	2-1	14,733	23 - Robinson	9 - Robinson
0/21	at New York	W	104-99	3-2		22 - Robinson	9 - Robinson
					14,472		
0/25	DALLAS	W	119-113	4-2	11,677	35 - Cummings	8 - Elliott
0./0.7	. 7 . 12	***	110 104	5.0	0.040	27/4	8 - Robinson
0/27	at Indiana	W	118-104	5-2	8,840	N/A	N/A
0/28	at Milwaukee	L	86-130	5-3	14,511	32 - Robinson	14 - Robinson
			1990)-91 PRI	ESEASON (5-3)	
						SPURS LEA	DERS
ATE	OPPONENT	W/L	SCORE	REC.	ATTEND.	POINTS	REBOUNDS
0/11	at Orlando	L	97-111	0-1	14,398	15 - Strickland	7 - Robinson
0/13	CLEVELAND	W	104-97	1-1	15,475	21 - Elliott	12 - Robinson
)/16	Dallas (Waco)	W	122-108	2-1	5,690	17 - Robinson	9 - Robinson
0/19	at Detroit	L	86-95	2-2	17,624	21 - Robinson	8 - Greenwood
0/20	Cleveland (L.A.)	W	109-92	3-2	17,505	21 - Robinson	8 - Robinson
0/20	at L.A. Lakers	L	106-117	3-3	15,008	24 - Robinson	8 - Robinson
)/25	DALLAS	W	105-117	4-3	14,875	23 - Cummings	7 - Robinson
1123	שתבונתט	* *	103-100	¬- 3	17,073	25 - Cummings	7 - Cummings
							_
1/27	NEW VODY	W	112 100	5.2	15 150	16 W:11:	7 - Pressey
)/27	NEW YORK	W	113-100	5-3	15,159	16 - Williams	8 - Elliott
			1991	l-92 PRI	ESEASON (
ATE	OPPONENT	W/L	SCORE	REC.	ATTEND.	SPURS LEAD POINTS	DERS REBOUNDS
0/12	at Cleveland	L	106-120	0-1	18,353	19 - Elliott	6 - Robinson
		L		V -1		19 - Anderson	
0/15	DALLAS	W	121-113	1-1	15,418	19 - Higgins	9 - Robinson
0/18	DETROIT	W	122-111	2-1	15,310	21 - Elliott	7 - Cummings
)/20	HOUSTON	W	114-103	3-1	14,570	18 - Robinson	14 - Robinson
)/22	vs. Milwaukee (L.A.)	L	102-110	3-2	15,184	21 - Cummings	8 - Robinson
/23	vs. Boston (L.A.)	L	112-115	3-3	10,325	19 - Anderson	7 - Cummings
1/25	at I A Climpana	117	125 110	1.2	11.762	26 Dahingan	12 Dohingon



10/25

10/27

at L.A. Clippers

NEW YORK

11,762

15,696

26 - Robinson

27 - Cummings

12 - Robinson

8 - Cummings

4-3

4-4

 \mathbf{W}

L

125-118

91-98

1992-93 PRESEASON	(6-2)	
	(U-4)	

 QΡ	URS	TE	ΔD	FRS	
 . 71	1 / 11 / 17	1 1 1 1 2	H	1 7 1 7 7 7	

						DI OND LLIND	LIG
DATE	OPPONENT	W/L	SCORE	REC.	ATTEND.	POINTS	REBOUNDS
10/16	New York (Albany)	L	90-96	0-1	15,792	14 - Robinson	8 - Robinson
10/18	at Detroit	W	102-92	1-1	12,842	23 - Elliott	7 - Wood
10/20	at Indiana	L	80-84	1-2	8,731	18 - Carr	10 - Robinson
10/22	DETROIT	W	127-91	2-2	15,016	23 - Robinson	10 - Robinson
10/24	NEW YORK	W	119-113	3-2	14,795	30 - Daniels	12 - Smith
10/29	INDIANA	W	136-111	4-2	13,753	22 - Robinson	6 - Robinson
							6 - Wood
10/31	L.A. CLIPPERS	W	119-116(OT)	5-2	14,618	28 - Elliott	13 - Robinson
11/2	at Dallas (Ft Worth)	W	109-108	6-2	3 622	23 - Del Negro	12 - Green

1993-94 PRESEASON (5-3)

--- SPURS LEADERS ---

						SI OKS LLA	DLKS
DATE	OPPONENT	W/L	SCORE	REC.	ATTEND.	POINTS	REBOUNDS
10/16	ORLANDO	L	101-108	0-1	20,122	29 - Daniels	11 - Rodman
10/18	Charlotte (Tucson)	W	113-105	1-1	9,115	19 - Daniels	19 - Rodman
10/20	at New York	L	75-95	1-2	19,014	18 - Robinson	14 - Rodman
10/22	Atlanta (Nashville)	W	97-94	2-2	15,171	21 - Cummings	12 - Rodman
10/23	at Orlando	L	101-105	2-3	15,281	25 - Daniels	15 - Rodman
10/25	ATLANTA	W	90-88	3-3	14,763	17 - Robinson	11 - Rodman
						17 - Daniels	
10/27	NEW YORK	W	76-75	4-3	15,359	18 - Robinson	17 - Rodman
10/30	L.A. CLIPPERS	W	100-97	5-3	16,447	26 - Robinson	20 - Rodman

1994-95 PRESEASON (4-4)

--- SPURS LEADERS ---

						SI OKS LLAI	DLKS
DATE	OPPONENT	W/L	SCORE	REC.	ATTEND.	POINTS	REBOUNDS
10/15	New York (Nashville)	L	88-108	0-1	14,989	18 - Elliott	19 - Rodman
						18 - Robinson	
10/18	NEW YORK	L	92-109	0-2	13,842	18 - A. Johnson	11 - Cummings
10/20	MILWAUKEE	W	125-109	1-2	12,230	26 - Robinson	13 - Robinson
10/22	BOSTON	W	105-97	2-2	14,137	40 - Robinson	14 - Robinson
10/26	at Boston	L	83-113	2-3	14,890	17 - Reid	15 - Rodman
10/28	Houston (Mexico City)	W	121-112	3-3		27 - Elliott	16 - Rodman
10/29	Seattle (Mexico City)	L	95-124	3-4	21,268	22 - Robinson	11 - Rodman
						22 - A. Johnson	
10/31	CHARLOTTE	W	121-114	4-4	13,606	29 - Robinson	14 - Robinson

1995-96 PRESEASON (5-3)

DATE	OPPONENT	W/L	SCORE	REC.	ATTEND.	POINTS	REBOUNDS
10/12	at Houston	L	103-114	0-1	16,285	15 - Del Negro	13 - Perdue
10/14	CHARLOTTE	L	109-115	0-2	13,039	26 - S. Neal	9 - Lohaus
10/15	Golden State (El Paso)	W	112-88	1-2	10,500	21 - Person	9 - Person
10/17	GOLDEN STATE	W	108-106	2-2	12,137	28 - Robinson	10 - G. Anderson
10/20	New York (Okla. City)	W	113-109	3-2	12,771	18 - Robinson	12 - Robinson
10/21	BOSTON	W	99-81	4-2	13,638	16 - Robinson	12 - Robinson
						16 - A. Johnson	
10/24	HOUSTON	L	107-110	4-3	28,026	17 - A. Johnson	11 - Robinson
10/28	Washing. (Mexico City)	W	125-107	5-3	13,751	30 - Robinson	8 - Robinson
							8 - Person



 QD.	I IR C	IFA	DERS	

						SFUKS LEA	DEKS
DATE	OPPONENT	W/L	SCORE	REC.	ATTEND.	POINTS	REBOUNDS
10/11	Houston (New Orleans)	L	109-112	0-1	10,449	23 - Elliott	6 - Perdue
10/12	MILWAUKEE	L	102-109	0-2	15,442	16 - Elliott	20 - Perdue
10/15	PHILADELPHIA	L	98-109	0-3	16,202	27 - Wilkins	9 - Wilkins
10/17	at New York	L	76-97	0-4	19,763	17 - Perdue	9 - Perdue
10/18	at Milwaukee	W	97-91	1-4	3,710	17 - A. Johnson	11 - Elliott
10/24	HOUSTON	W	108-76	2-4	23,790	22 - Wilkins	8 - G. Anderson
10/26	NEW YORK	L	77-93	2-5	16,022	24 - Wilkins	6 - Elliott
							6 - Perdue
10/27	at Indiana	L	80-102	2-6	12,448	16 - Elliott	14 - Wilkins

1997-98 PRESEASON (7-1)

 SPI	IRS	LEA	DERS	

						SPURS LEADERS			
DATE	OPPONENT	W/L	SCORE	REC.	ATTEND.	POINTS	REBOUNDS		
10/11	Washington (Fairfax)	W	99-87	1-0	7,024	19 - Duncan	6 - Duncan		
							6 - Perdue		
10/12	New York (Syracuse)	W	97-90	2-0	18,495	19 - Duncan	12 - Perdue		
10/14	at Orlando	W	88-87	3-0	16,126	14 - Robinson	10 - Perdue		
10/16	WASHINGTON	W	96-76	4-0	15,813	20 - Duncan	10 - Duncan		
10/18	HOUSTON	W	95-90	5-0	22,600	24 - A. Johnson	17 - Duncan		
10/22	DALLAS	W	112-69	6-0	14,269	22 - Robinson	9 - Duncan		
10/23	at Houston	L	104-116	6-1	16,285	18 - Duncan	9 - Duncan		
						18 - Robinson			
10/25	NEW YORK	W	89-83	7-1	21.498	18 - Robinson	19 - Duncan		

1998-99 PRESEASON (1-1)

--- SPURS LEADERS ---

DATE	OPPONENT	W/L	SCORE	REC.	ATTEND.	POINTS	REBOUNDS
01/26	at Houston	L	104-106	0-1	16,285	17 – Jackson	7 – Robinson
01/30	HOUSTON	W	78-70	1-1	35,280	18 – Duncan	14 – Robinson

1999-2000 PRESEASON (4-4)

--- SPURS LEADERS ---

DATE	OPPONENT	W/L	SCORE	REC.	ATTEND.	POINTS	REBOUNDS
10/10	at Philadelphia	W	98-97	1-0	19,353	26 - Duncan	10 - Duncan
10/16	Varese (in Milan)	W	96-86	2-0	10,122	18 - Johnson	16 - Duncan
10/18	Vasco da Gama (Milan)	W	103-68	3-0	10,122	32 - Duncan	18 - Duncan
10/19	ORLANDO	L	84-94	3-1	19,472	10 - Brown	10 - Walker
10/21	PHILADELPHIA	L	91-95	3-2	19,747	20 - Duncan	10 - Walker
10/23	New York (Buffalo)	L	80-91	3-3	13,251	24 - Duncan	12 - Duncan
10/26	at Houston	W	98-80	4-3	14,040	19 - Duncan	8 - Brown/Rose
10/29	HOUSTON	L	77-79	4-4	18,073	21 - Duncan	15 - Duncan

2000-01 PRESEASON (5-3)

DATE	OPPONENT	W/L	SCORE	REC.	ATTEND.	POINTS	REBOUNDS
10/10	at Philadelphia	L	87-92	0-1	15,697	18 - Rose	10 - Scott
10/12	at Boston	W	100-80	1-1	5,521	12 - Daniels	10 - Scott
10/14	HOUSTON	L	84-90	1-2	16,818	19 – Duncan	7 – Johnson/Robinson/Walker
10/15	at Dallas	L	91-96	1-3	11,198	15 - Walker	16 - Duncan
10/19	MIAMI	W	88-85	2-3	12,736	21 - Duncan	16 - Duncan
10/21	at Houston	W	101-98	3-3	11,189	25 - Duncan	7 – Daniels/Duncan



2001-02 PRESEASON (5-3)

						DI CIU LLI	IDLIN
DATE	OPPONENT	W/L	SCORE	REC.	ATTEND.	POINTS	REBOUNDS
10/9	at New York	W	84-71	1-0	19,608	10 - Rose	11 – Duncan
						10 - Duncan	
10/13	BOSTON	W	124-78	2-0	15,987	19 - Jackson	11 – McCaskill
						19 - Jackson	
10/16	PHILADELPHIA	W	94-75	3-0	14,896	23 - Duncan	7 - Rose
10/19	NEW YORK	W	107-90	4-0	14,069	22 - Rose	13 - Duncan
10/21	at Houston	L	92-87	4-1	9,790	17 - Rose	6 - Rose
10/23	at Miami	L	90-88	4-2	4,100	22 – Duncan	12 - Duncan
10/25	at Philadelphia	W	109-86	5-2	15,034	20 - Duncan	11 - McCaskill
10/26	HOUSTON	L	85-91	5-3	19,672	20 - Duncan	9 - Duncan

10/20	110001011		00) 1		17,072	20 2 411 4411	, 2 4114411
			2002	2-03 PRF	ESEASON (5-3)	
						SPURS LE	ADERS
DATE	OPPONENT	W/L	SCORE	REC.	ATTEND.	POINTS	REBOUNDS
10/8	at Philadelphia	W	95-82	1-0	7,024	18 - Duncan	12 - Duncan
10/10	at New York	L	93-97	1-1	18,495	16 - Duncan	8 – Duncan
10/12	at New Orleans	W	93-76	2-1	16,126	19 - Jackson	7 - Rose
10/15	at Houston	L	93-96	2-2	15,813	15 - Parker	10 - Duncan
10/18	NEW YORK	L	82-85	2-3	16,600	15 - Duncan	10 - Duncan
10/19	MIAMI	W	81-68	3-3	14,269	28 - Duncan	12 - Duncan
10/23	HOUSTON	W	80-79	4-3	16,285	27 - Duncan	13 - Duncan
10/25	PHILADELPHIA	W	103-82	5-3	15,498	17 - Duncan 17 - Parker	17 – Duncan

2003-04 PRESEASON (4-4)

--- SPURS LEADERS ---

						SI OKS LLAL	LKS
DATE	OPPONENT	W/L	SCORE	REC.	ATTEND.	POINTS	REBOUNDS
10/8	Memphis (Paris)	W	105-93	1-0	14,480	19 - Parker	11 – Duncan
							11 – Rose
10/10	at Philadelphia	W	100-98	2-0	13,504	12 - Duncan	8 - Rose
10/12	at New York	W	85-78	3-0	17,384	14 - Duncan	8 – Marks
10/15	at Miami	L	98-99	3-1	14,610	15 - Rose	5 – Duncan
10/18	NEW YORK	L	74-88	3-2	16,362	20 - Duncan	13 – Duncan
10/19	DALLAS	L	84-89	3-3	13,786	23 - Ginobili	12 – Nesterovic
10/23	NEW ORLEANS	W	103-79	4-3	15,034	16 - Heal	12 – Duncan
10/25	HOUSTON	L	64-83	4-4	18,039	12 - Duncan	8 – Turkoglu

2004-05 PRESEASON (4-3)

DATE	OPPONENT	W/L	SCORE	REC.	ATTEND.	POINTS	REBOUNDS
10/16	at New York	L	93-105	0-1	15,009	16 - Duncan	8 – Duncan
10/19	PHOENIX	L	94-106	0-2	13,930	25 - Duncan	6 – Duncan
10/21	PHILADELPHIA	L	95-97 (OT)	0-3	15,385	18 - Duncan	11 – Duncan
10/23	SEATTLE	W	91-82	1-3	16,278	21 - Rose	5 – Duncan
							5 – Nesterovic
							5 – Brown
10/26	at Dallas	W	98-94	2-3	19,841	16 - Brown	13 – Brown
10/27	Houston (Laredo)	W	79-69	3-3	9,137	15 - Duncan	9 – Duncan
10/29	NEW ORLEANS	W	102-86	4-3	15,215	17 - Duncan	7 – Duncan
							7 – Ginobili



2005-06 PRESEASON (2-7)

	CDI	IDC	TEA	DERS	7

					SPURS LEADERS				
DATE	OPPONENT	W/L	SCORE	REC.	ATTEND.	POINTS	REBOUNDS		
10/10	at Miami	L	101-103	0-1	19,600	16 – Duncan	10 – Duncan		
10/12	at Philadelphia (Columb	ia) L	88-100	0-2	11,624	18 – Sanders	8 – Duncan		
							8 – Nesterovic		
10/13	WASHINGTON (Winston-	Salem)L	91-95	0-3	10,657	20 – Udrih	13 – Duncan		
10/15	HOUSTON	L	87-95	0-4	18,797	19 – Duncan	7 – Nesterovic		
10/18	at Indiana	L	81-94	0-5	11,725	11 – Parker	8 – Marks		
10/20	at NO/OKLA. City	W	97-90	1-5	13,786	15 – Duncan	14 – Duncan		
10/22	NEW YORK	L	90-96	1-6	18,797	21 – Parker	10 – Duncan		
10/25	INDIANA	L	86-97	1-7	15,604	29 – Duncan	10 – Duncan		
10/27	PHILADELPHIA	W	101-98	2-7	16,075	26 – Duncan	12 – Duncan		

2006-07 PRESEASON (4-3)							
						SPURS LEA	ADERS
DATE	OPPONENT	W/L	SCORE	REC.	ATTEND.	POINTS	REBOUNDS
10/10	at Adecco (Lyon, France)	W	115-90	1-0	9,741	26 – Parker	6 – Elson
10/12	at Maccabi (Paris, France) W	97-84	2-0	16,420	27 – Parker	11 – Duncan
10/14	ORLANDO	L	87-92	2-1	18,797	14 – Ginobili	6 – Duncan
							6 – Barry
10/19	CHICAGO	L	67-99	2-2	16,224	11 – Duncan	9 – Elson
10/21	MIAMI	W	103-93	3-2	18,009	17 – Parker	7 – Duncan
10/22	at Houston	L	72-93	3-3	14,337	11 – Bonner	9 – Barry
						11 – Finley	•
10/27	DALLAS	W	100-79	4-3	17,294	20 – Parker	9 – Elson

2007-08 PRESEASON (5-2)

--- SPURS LEADERS ---

DATE	OPPONENT	W/L	SCORE	REC.	ATTEND.	POINTS	REBOUNDS
10/9	at Dallas	L	67-88	0-1	19,775	14 – Barry	9 – Bonner
						14 – Bonner	
						14 – Ginobili	
10/12	PANATHINAIKOS	W	113-91	1-1	17,144	20 – Duncan	8 – Oberto
10/18	GOLDEN STATE	W	116-111	2-1	14,870	14 – Washington	9 – Washington
10/20	DETROIT	W	104-80	3-1	18,452	16 – Barry	8 – Udoka
10/23	at Miami	W	104-87	4-1	19,600	22 – Ginobili	11 – Duncan
10/25	at Orlando	L	90-99	4-2	14,825	21 – Ginobili	7 – Duncan
10/28	HOUSTON	W	99-92	5-2	16,864	16 – Finley	6 – Bonner
							6 – Duncan
							6 – Udoka

2008-09 PRESEASON (3-4)

DATE	OPPONENT	W/L	SCORE	REC.	ATTEND.	POINTS	REBOUNDS
10/9	at Houston	L	78-85	0-1	12,642	10 – Hairston	7 – Udoka
10/10	NEW ORLEANS	L	84-89	0-2	18,047	12 – Duncan	6 – Tolliver
10/14	at Detroit (Grand Rapids,	MI) L	86-64	1-2	10,786	13 – Farmer	8 – Duncan
10/16	at Cleveland	W	91-70	2-2	18,410	16 – Duncan	13 – Duncan
10/18	INDIANA	W	106-98	3-2	17,771	19 – Parker	9 – Oberto
10/22	WASHINGTON	L	95-100	3-3	14,344	20 –Duncan	8 – Duncan
10/24	MIAMI	L	93-96	3-4	18.077	16 – Parker	7 – Udoka



2009-10 PRESEASON (4-3)

SPURS LEADERS	-
	_

						SPURS LEA	DEKS
DATE	OPPONENT	W/L	SCORE	REC.	ATTEND.	POINTS	REBOUNDS
10/6	HOUSTON	L	85-99	0-1	15,545	16 – Blair	19 – Blair
10/9	OLMPIACOS	W	107-89	1-2	17,677	17 – Hill	5 – Duncan
							5 – McDyess
10/11	at Miami	W	95-93	2-1	10,064	28 – Blair	4 – Blair
							4 – Hairston
							4 – Ratliff
10/14	L.A. CLIPPERS	L	90-93	2-2	15,498	15 – Jefferson	12 – Blair
10/16	CLEVELAND	W	105-98	3-2	17,186	22– Parker	9 – Duncan
10/20	at Oklahoma City (Austin	n, TX)	W 119-102	4-2	10,290	20 –Finley	10 – Blair
							10 – Duncan
10/23	at Indiana (Bloomington,	ID) L	112-114	4-3	8,029	21 – Hill	11 – Duncan

2010-11 PRESEASON (4-3)

CDIIDC	LEVDEDS	

						SI OKS LEA	IDLING
DATE	OPPONENT	W/L	SCORE	REC.	ATTEND.	POINTS	REBOUNDS
10/7	at Houston	L	87-90	0-1	13,035	10 – Hill	8 – Blair
						10 – Parker	8 – Cousin
10/9	MIAMI	W	90-73	1-1	18,581	13 – Blair	7 – Blair
10/12	at L.A. Clippers (Mexico	City)	W 100-99	2-1	18,674	21 – Blair	13 – Duncan
10/14	at Cleveland	L	80-106	2-2	5,121	10 – Neal	11 – Blair
10/16	VITORIA CAJA LABO	RAL W	/ 108-85	3-2	15,373	22– Parker	12 – Blair
10/18	OKLAHOMA CITY	L	102-111	3-3	14,687	17 – Ginobili	9 – Blair
						17 – Parker	
10/21	HOUSTON	W	111-103	4-3	15,356	17 – Blair	10 – Duncan

2011-12 PRESEASON (1-1)

						SPURS LEAI	DERS
DATE	OPPONENT	W/L	SCORE	REC.	ATTEND.	POINTS	REBOUNDS
12/17	at Houston	L	87-101	0-1	12,859	16 – Blair 16 – Ginobili	7 – Blair
12/12	HOUSTON	W	97-95	1-1	17,323	19 – Duncan	5 – Lawal 5 – Ford

2012-13 PRESEASON (4-3)

						DI CIGO ELITE	LIG
DATE	OPPONENT	W/L	SCORE	REC.	ATTEND.	POINTS	REBOUNDS
10/6	SIENNA	W	106-77	1-0	13,924	11 - Neal	7 - Powell
10/10	ATLANTA	W	101-99	2-0	14,123	14 - Powell	8 - Curry
							8 - Diaw
10/12	DENVER	L	91-97	2-1	17,948	21 - Duncan	8 - Duncan
							8 - Leonard
10/14	at Houston	W	116-107	3-1	10,911	17 - Witherspoon	6 - 3 Players
10/20	at Miami	L	101-104	3-2	19,600	17 - Green	6 - Powell
							6 - Duncan
10/21	at Orlando	L	100-104	3-3	17,012	13 - Green	5 - Blair, Splitter
10/26	WASHINGTON	W	100-85	4-3	17,842	16 - Duncan	13 - Duncan
						16 - Jackson	

2013-14 PRESEASON (3-3)

--- SPURS LEADERS ---

						of orto LLM	DLKS
DATE	OPPONENT	W/L	SCORE	REC.	ATTEND.	POINTS	REBOUNDS
10/9	CSKA MOSCOW	W	95-93	1-0	14,093	11 - Ginobili	8 - Ayres
						11 - Mills	
10/13	PHOENIX	L	99-106	1-1	16,023	12 - Duncan	7 - Fells
10/14	at Denver	L	94-98	1-2	14,671	13 - Leonard	12 - Leonard
						13 - Joseph	
10/17	at Atlanta	W	106-104	2-2	8,116	17 - Parker	8 - Duncan
10/19	at Miami	L	96-121	2-3	20,080	17 - Leonard	7 - Baynes
10/22	ORLANDO	W	101-123	3-3	16,326	22 - Mills	7 - Duncan

			2014-15	PRESI	EASON (2-	5)	
						SPURS LEAI	DERS
DATE	OPPONENT	W/L	SCORE	REC.	ATTEND.	POINTS	REBOUNDS
10/8	at Alba Berlin (Germany)	L	93-94	0-1	14,504	28 - Parker	10 - Duncan
10/11	at Fenerbahce Ulker (Turkey)	W	96-90	1-1	12,191	23 - Duncan	8 - Ginobili
10/16	at Phoenix	L	90-121	1-2	13,552	17 - Daye	8 - Anderson
10/18	MIAMI	L	108-111 (OT)	1-3	18,581	18 - Belinelli	9 - Ayres
10/20	SACRAMENTO	W	106-99	2-3	15,703	15 - Ayres	8 - Ginobili
10/22	ATLANTA	L	107-117	2-4	16,711	17 - Parker	7 - Duncan
10/24	at Houston	L	87-96	2-5	18,305	19 - Belinelli	10 - Duncan

2015-16 PRESEASON (2-4)

						DI OILD EELI	2210
DATE	OPPONENT	W/L	SCORE	REC.	ATTEND.	POINTS	REBOUNDS
10/8	at Sacramento	L	92-95	0-1	14,083	16 - Leonard	5 - Leonard/Simmons/Butler
10/12	at Miami	L	94-97	0-2	19,600	17 - Aldridge	8 - Aldridge
10/14	at Atlanta	L	86-100	0-3	11,801	20 - Leonard	8 - Leonard
							8 - West
10/18	Detroit	W	96-92	1-3	17,396	21 - Leonard	10 - Duncan
10/20	Phoenix	L	84-104	1-4	15,774	14 - Leonard	6 - Aldridge
10/23	Houston	W	111-86	2-4	18,059	19 - Aldridge	6 - Duncan
						19 - Green	6 - Marjanovic







SAN ANTONIO SPURS

2016-17 REGULAR SEASON SCHEDULE



TIME

OPPONENT

*ALL TIMES CENTRAL

DAY

DATE

DAY	DATE		OPPONENT	TIME*
Tue.	25-Oct-16	at	Golden State	9:30 PM
Thu.	27-Oct-16	at	Sacramento	9:30 PM
Sat.	29-Oct-16		New Orleans	7:00 PM
Sun.	30-Oct-16	at	Miami	5:00 PM
Tue.	1-Nov-16		Utah	7:30 PM
Fri.	4-Nov-16	at	Utah	8:00 PM
Sat.	5-Nov-16		L.A. Clippers	7:30 PM
Wed.	9-Nov-16		Houston	8:30 PM
Fri.	11-Nov-16		Detroit	7:30 PM
Sat.	12-Nov-16	at	Houston	7:00 PM
Mon.	14-Nov-16		Miami	7:30 PM
Wed.	16-Nov-16	at	Sacramento	9:30 PM
Fri.	18-Nov-16	at	L.A. Lakers	9:30 PM
Mon.	21-Nov-16		Dallas	7:30 PM
Wed.	23-Nov-16	at	Charlotte	6:00 PM
Fri.	25-Nov-16	at	Boston	Noon
Sat.	26-Nov-16	at	Washington	6:00 PM
Tue.	29-Nov-16		Orlando	7:30 PM
Wed.	30-Nov-16	at	Dallas	7:30 PM
Fri.	2-Dec-16		Washington	7:30 PM
Mon.	5-Dec-16	at	Milwaukee	7:00 PM
Tue.	6-Dec-16	at	Minnesota	7:00 PM
Thu.	8-Dec-16	at	Chicago	8:30 PM
Sat.	10-Dec-16		Brooklyn	7:30 PM
Wed.	14-Dec-16		Boston	8:30 PM
Thu.	15-Dec-16	at	Phoenix	8:00 PM
Sun.	18-Dec-16		New Orleans	6:00 PM
Tue.	20-Dec-16		Houston	7:00 PM
Thu.	22-Dec-16	at	L.A. Clippers	9:30 PM
Fri.	23-Dec-16	at	Portland	9:00 PM
Sun.	25-Dec-16		Chicago	4:00 PM
Wed.	28-Dec-16		Phoenix	7:30 PM
Fri.	30-Dec-16		Portland	7:30 PM
Sun.	1-Jan-17	at	Atlanta	5:00 PM
Tue.	3-Jan-17		Toronto	7:30 PM
Thu.	5-Jan-17	at	Denver	9:30 PM
Sat.	7-Jan-17		Charlotte	7:30 PM
Tue.	10-Jan-17		Milwaukee	7:30 PM
Thu.	12-Jan-17		L.A. Lakers	7:30 PM
Sat	14-Jan-17	at	Phoenix	6:00 PM
Tue.	17-Jan-17		Minnesota	7:30 PM

Thu.	19-Jan-17		Denver	7:30 PM
Sat.	21-Jan-17	at	Cleveland	7:30 PM
Mon.	23-Jan-17	at	Brooklyn	6:30 PM
Tue.	24-Jan-17	at	Toronto	6:00 PM
Fri.	27-Jan-17	at	New Orleans	7:00 PM
Sun.	29-Jan-17		Dallas	6:00 PM
Tue.	31-Jan-17		Oklahoma City	7:30 PM
Thu.	2-Feb-17		Philadelphia	7:30 PM
Sat.	4-Feb-17		Denver	8:00 PM
Mon.	6-Feb-17	at	Memphis	8:30 PM
Wed.	8-Feb-17	at	Philadelphia	6:00 PM
Fri.	10-Feb-17	at	Detroit	6:30 PM
Sun.	12-Feb-17	at	New York	2:30 PM
Mon.	13-Feb-17	at	Indiana	7:00 PM
Wed.	15-Feb-17	at	Orlando	6:00 PM
Fri.	24-Feb-17	at	L.A. Clippers	9:30 PM
Sun.	26-Feb-17	at	L.A. Lakers	2:30 PM
Wed.	1-Mar-17		Indiana	7:30 PM
Fri.	3-Mar-17	at	New Orleans	8:30 PM
Sat.	4-Mar-17		Minnesota	8:00 PM
Mon.	6-Mar-17		Houston	7:30 PM
Wed.	8-Mar-17		Sacramento	7:30 PM
Thu.	9-Mar-17	at	Oklahoma City	7:00 PM
Sat.	11-Mar-17		Golden State	7:30 PM
Mon.	13-Mar-17		Atlanta	7:00 PM
Wed.	15-Mar-17		Portland	7:00 PM
Sat.	18-Mar-17	at	Memphis	8:00 PM
Sun.	19-Mar-17		Sacramento	6:00 PM
Tue.	21-Mar-17	at	Minnesota	8:30 PM
Thu.	23-Mar-17		Memphis	7:30 PM
Sat.	25-Mar-17		New York	7:30 PM
Mon.	27-Mar-17		Cleveland	7:00 PM
Wed.	29-Mar-17		Golden State	8:30 PM
Fri.	31-Mar-17	at	Oklahoma City	8:30 PM
Sun.	2-Apr-17		Utah	6:00 PM
Tue.	4-Apr-17		Memphis	7:30 PM
Wed.	5-Apr-17		L.A. Lakers	7:30 PM
Fri.	7-Apr-17	at	Dallas	7:30 PM
Sat.	8-Apr-17		L.A. Clippers	7:30 PM
Mon.	10-Apr-17		Portland	9:00 PM
Wed.	12-Apr-17	at	Utah	8:00 PM

PRESEASON SCHEDULE

Mon.	3-Oct-16	at Phoenix	9:00 PM
Sat.	8-Oct-16	Atlanta	7:30 PM
Mon.	10-Oct-16	at Detroit	6:30 PM
Wed.	12-Oct-16	at Orlando	6:00 PM
Fri.	14-Oct-16	Miami	7:30 PM
Fri.	21-Oct-16	Houston	7:30 PM

The 2016-17 Spurs Season is presented by H-E-B



